

Photo 1 - Front view of the airplane at the accident site.



Photo 2 – Left side view of the airplane at the accident site.



Photo 3 – Rear view of the airplane at the accident site.



Photo 4 – Right side view of the airplane at the accident site.



Photo 5 – Close up view of the front of the airplane at the accident site.



Photo 6-View of the wreckage laid out after it was recovered from the accident site.



Photo 7 - View of the empennage, showing the dorsal fin.




Photo 8 - View of the right side of the engine during the examination.



Photo 9 - View of the front of the engine during the examination.




Photo 10 - View of the left side of the engine during the examination.




Photo 11 – View of the propeller removed from the engine.



Photo 12 – View of an exemplar propeller installed on the engine during the examination.