Continental Airlines
Boeing 737-500
Denver International Airport
Denver, Colorado
December 20, 2008
DCA09MA021

## National Transportation Safety Board Washington, DC

**Survival Factors Group Chairman's Report** 

Attachment 1 F

Passenger Questionnaires

Pages 301 - 352

| 85. Did you hear the flight attendants giving evacuation instructions during the evacuation?  Heard every word Some words difficult to hear Most words difficult to hear Heard nothing  The fight attendant at the rear of the plane kept greaming "go" after he  86. Did you understand the flight attendants' instructions? Opened the door.  Yes No  |  |
|---|--|
| 87. Did you remove your shoes during the evacuation?  Yes No If no skip to item 89  |  |
| 88. Why did you remove your shoes?  Flight attendant instructions I thought I had to Saw others removing shoes Other  | - Constitution of the Cons |
| 89. How did the crew aid in your evacuation? (Check all that apply)  No aid Indicated the exits in use Shouted instructions Directed passengers out exits  Assisted passengers from seat to aircraft exits Opening exits Other  |  |
| 90. Did the crew assign you any duties (e.g., assist at the bottom of the slide)?  Yes No  If yes, what were you asked to do and did you do the task.   |  |
|   |  |
| Injury  91. Did you sustain any injuries prior to the evacuation?   |  |
| Yes No If yes, describe the injuries, how they occurred and the effect they had on your evacuation  |  |
|   |  |
| 92. Did you sustain any injuries during the evacuation?  Yes No  If yes, describe the injuries, how they occurred and the effect they had on your evacuation  | 11-0-1-1-1-1-1-1-1-1-1-1-1-1-1-1-1-1-1-  |
|   |  |
| 93. Did you sustain any injuries after the evacuation?  X Yes No  | ATTENTION OF THE PARTY OF THE P |
| If yes, describe the injuries, how they occurred and the effect they had on your evacuation  1-tasted blood in my mouth, laid not bite my tongue. I was sent to  the nospital as preadition AND to make sure our daughters were ok.  They were not specialing (some snock): It did not affect my evaluation  I was able to run up the him withing daughter in my arms.  94. Describe the location of injuries suffered? |  |
| Wrist Ankle Leg Arm Back Face Head Other Chest Ahrout vort  | Um   |
| 95. Description of injuries suffered? (Check all that apply)  Sprain Fracture Concussion Broken Back Dislocation Strain  Burn Abrasions (Lacerations & Bruises) Smoke inhalation  Other Concussion Fracture Concussion Smoke inhalation   | pat  |
| Burn Abrasions (Lacerations & Bruises) Smoke inhalation Other Furnes, really smell of glasoline seemed to nave given me a sove the aswell as the cold Post Evacuation Events  | lair<br>outs   |
| 96. What did you do once you exited the plane?  I ran away from the airplane I waited for friends/family to exit I was assisted away from the plane  I assisted other passengers in their evacuation I waited near plane for help to arrive   |  |
| Other   | management was a second  |

| 97. Did you notice any exterior aircraft lights illuminated?  ☐ Yes ☑ No   |
|--|
| 98. Were crewmembers or rescue personnel directing passengers on where to gather?  Yes No  |
| 99. Did all passengers meet at an area away from the airplane?  No, passengers were scattered No, the passengers gathered at airplane  No, only a few passengers were grouped away from aircraft Yes, passengers met away from the aircraft  |
| 100.How did you leave the site of the evacuation?  Walked to terminal Bussed to terminal Ambulance to hospital Other   |
| Your Location  |
| The attached diagram on the last page shows the floor plan of the aircraft.  The doors and exits are indicated by large arrows.  |
| 101. Your Seat Number 22D ( 20 E, 2 byrs old and 22F, 4 12 yrs old)  |
| Please indicate the following locations on the diagram.  If you know your exact seat position, place an "X" on that seat.  If you are NOT SURE of your seat, place a question mark on that seat.  Position of other known passengers (by name or description).  Show your route of escape (draw line from your seat to exit used).  Indicate the empty seats in your vicinity by placing "E" on that seat.  Use this floor diagram for any other information you consider important such as location of fire in the cabin, breaks or holes in the fuselage or cabin wall, etc. |
| Personal Information   |
| 102.Have you ever had to evacuate an aircraft before?  Yes No  |
| 103.Age <u>34</u>  |
| 104.Height <u>5 )</u> "  |
| 105.Weight 120   |
| 106.Gender  Male Female  |
| 107.Do you wear corrective lenses?  ☐ Yes ☐ No   |
| 108. Were you wearing your corrective lenses during this flight?  Yes No   |
| 109.Did you lose your corrective lenses during the event that caused the evacuation?  ☐ Yes ☑ No   |
| 110.Had you consumed any alcohol in the 8 hours prior the evacuation?  Yes No  |
| 111.Prior to departure, was your ability to evacuate affected by any of the following: NO Vision Hearing Age Injury Recent surgery Cane Other  |

| 112. How often do you travel by air?  First flight Less than 1 flight per year 1 to 2 flights per year 3 to 6 flights per year More than 6 flights per year  |
|--|
| 113. Aviation Experience Commercial Pilot Private Pilot Shone None   |
| Final Thoughts   |
| Thank you for completing the above items. The Safety Board welcomes any comments on what was helpful during the evacuation and what improvements or changes to the design and operation of safety equipment you might suggest. Feel free to discuss items such as the equipment used, instructions given, crew, passengers or any other area you think is important. Use additional paper if needed.  O I would like to nave answers sooner. I don't begins that the investigation should take I yr. When the pilot and the black boxes are all available.  I hope that the people in the airpiane and the black boxes are all available.  I hope that the people in the airpiane and the priority over the airpiane wind of accidents in the future. We should be priority over the airpiane companies. If this occurred due to negligence, its very serious matter and the airpiane some kind of action is required. |
| (and it attended also did some wacky sliding or moving left-right or side to side while starting to got again speed to take off)  AND some reading about the "rudh" accidents in the past it   |
| almost seems like this was the wipn't if not then it was pilot error??? But you have the answers. I just want to know why this nappened - I go to sleep every night with my daughters image in my the curpiane, now they scheamed and where terrified how I almost would have scentral die, all of us die. I am happy we   |
| are alive, but I want to know what happened.   |
| an Carry that Turner and a real mapper (a)   |
|  |
|  |
|  |
|  |
|  |
|  |
|  |
|  |
|  |
|  |
|  |
|  |
|  |
|  |
|  |
|  |
|  |

#### Directions:

The diagram to the right shows all the passenger seats on the airplane. The top of the diagram is the front of the airplane. The arrows represent emergency exits. Please complete items 1. and 2. below:

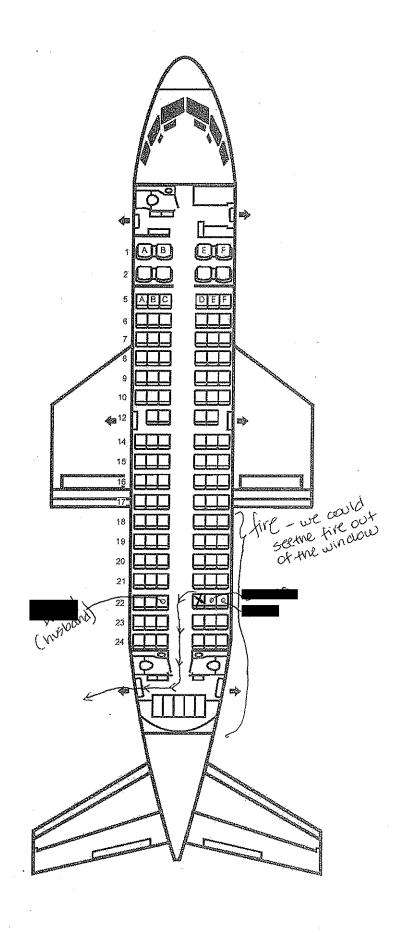
1. On the diagram to the right, please draw an "X" on your seat, and then draw a line from the "X" that shows the path and exit you used to evacuate the airplane.

X ----Example:

2. I was seated in seat

Example: 14D

Thank you for taking the time to complete the questionnaire. If you have any questions or comments, please call 202-314-6363.



### NATIONAL TRANSPORTATION SAFETY BOARD Washington D.C. 20594

## PASSENGER QUESTIONNAIRE

The mission of the National Transportation Safety Board is to prevent accidents and save lives in transportation. We are tasked with investigating transportation accidents and incidents, determining the probable cause, and making recommendations to prevent them from happening again. Passengers provide valuable information to our investigations; however, it is often impossible to individually interview each passenger from a particular flight. Therefore, this form has been developed to obtain important safety information from passengers in all types of incidents and accidents. You may discover that some of the questions are not applicable to the event you experienced. The form should require approximately 20 minutes of your time to complete. If you should have any questions about any aspects of this questionnaire or its use please feel free to contact Mark George at 202-314-6363. Thank you for your assistance in this investigation. Safety Briefing 1. How were the preflight safety instructions presented? (Check all that apply) Flight Attendant Video Audio 2. How much of the preflight Safety Presentation did you watch? ✓ All 75% 50% 25% None (If All go to question 4) 3. Indicate why you did not watch the whole presentation (check all that apply). Seen it before Obstructed view Distracted by child Distracted by other person It's basic knowledge Listening to music/audio tapes Reading Sleeping Too long 4. How well could you hear the presentation? Heard every word Some words difficult to hear Most words difficult to hear 5. As English your primary language?

Yes No 6. Did the pre-flight safety presentation help during the evacuation? Explain: I Knew where MURKE WAS 7. Was the pre-flight briefing presented in a manner that indicated the importance of listening to the briefing? Yes No Explain: 8. When did you read the safety instruction card in the seatback in front of you? Prior to flight During pre-flight briefing In-flight Did not read

If you read the safety card skip to item 10

| 9. Why did you not read the safety card?  Read it before Could not find Was not there Could not understand  Not important Other        |
|--|
| 10. Did the safety card information help you in the evacuation?    Yes   No     Explain:   Knew evactly what to do                     |
| 11. What changes would you recommend to improve the safety instructions? (Either the presentation or safety card)                      |
|  |
| Emergency Exits  |
| 12. When did you look for the emergency exit(s) closest to your seat?    V During boarding   |
| 13. Where did you look for an exit? (Check all that apply)  In front of me  Behind me  Left of me  Right of me                         |
| 14. Prior to the evacuation did you count the number of rows from your seat to an emergency exit?  Yes No                              |
| 15. Were you seated in an emergency exit row?  Yes No If no skip to item 19  |
| 16. Did you receive any pre-flight instructions on your responsibilities in case of an evacuation?  Yes No                             |
| 17. Did you receive a personal briefing by a flight attendant on your emergency exit responsibilities?  Yes No                         |
| 18. Did you read the instructions on operating the exit?  Yes No   |
| 19. Did you open an exit yourself?  Yes Wo If no, skip to item 24  |
| 20. What caused you to open the exit?  Flight attendant P.A. announcement Personal assessment Other                                    |
| 21. Did you have any difficulties opening the exit?  Yes No  Explain:  |
|  |
| 22. Did you use this exit?  Yes No   |
| 23. Did you open the exit while the aircraft was moving?  Yes No   |
| 24. When did you decide which exit to use?  Before the evacuation order was given As I left my seat As I traveled down the aisle Other |

| 25. For what reasons did you choose this exit? (Check all that apply)  I was called to the exit I was directed by cabin staff I that apply  The other exit was blocked I followed other passengers  Other  Other |
|--|
| 26. Were you directed away from a specific exit?  Yes No   |
| 27. Were you directed toward a specific exit?  Yes No  |
| 28. Did you follow these directions?  Yes \sum No  |
| 29. Did you pass a usable exit at the direction of a flight attendant?  Yes No   |
| 30. Did you select an exit and then change your mind?  Yes No  If yes, explain   |
|  |
| 31. If you used an over-wing exit, how did you get off the wing?  Inflatable slide Slid down back of wing Jumped off front of wing Not Applicable  Other   |
| 32. If you used an over-wing exit, did you place the exit door inside the aircraft?  Yes No Not Applicable   |
| 33. If you used an over-wing exit, did you see any arrows indicating direction to get off the wing?  Yes No Not Applicable   |
| Carry-on Baggage   |
| 34. Did you have carry-on baggage (count purse, computers, backpack etc. each as one item)?  No one bag 2 bags 3 bags more than 3 bags   |
| 35. Did you have to gate check a bag you were planning to carry on?  Yes No  |
| 36. Where did you store your:  Purse:  |
| 37. Did you attempt to take any carry-on items with you during the evacuation?  Yes No   |
| If no skip to item 42  |
| 38. What items did you need to take?  Medicines Money/wallet/credit cards Car/House key Clothes Camera Computer  Job related items Sentimental items Other   |
|  |

| <del></del>  |
|--|
| 39. Where were the items stored? Under seat Overhead bin Closet Other  |
| 40. What happened to any carry-on bags you took with you during the evacuation?  Taken by flight attendant Placed in a seat Returned to overhead bin  Dropped to floor Carried down slide/out wing Other   |
| 41. Did other passengers attempt to take carry-on items with themselves?  Yes No   |
| 42. Did passengers retrieving carry-on luggage slow the evacuation?  Yes No  |
| 43. Did passengers argue with flight attendants over retrieving carry-on luggage during the evacuation?  Yes Vo  |
| Emergency Slides  44. Did you use an evacuation slide?   |
| Yes No If No, skip to item 52  |
| 45. Was a flight attendant at the doorway giving directions?   |
| 46. Did you hesitate before getting on slide? It really wasn't a slide. It was a blow up  Yes No If no skip to item 49 ramp. I stepped off the side. Not high at  all.   |
| 47. Why did you hesitate? (Check all that apply)  Did not know what to do Concerned about injury Concerned about landing on another person  Concerned slide might deflate Concerned about going over side of slide Afraid of heights  Slide looked too steep Other Concerned about going over side of slide Concerned about going over slide over going over slide over going over slide Concerned about going over slide over going over slide over going over slide Concerned about going over slide over going over going over slide over going over |
| 48. How did you get on the slide?  Jumped Sat down then slid Was pushed by another person  |
| 49. What happened at the bottom of the slide? (Check all that apply)  Landed on feet Landed on feet and tumbled over Landed on backside Landed on another passenger  Another passenger landed on me Someone caught me Other  |
| 50. Did anyone give you instructions at the bottom of the slide?  Yes \[ \int No was told to havey up the Rill and get away from the plane   |
| 51. If yes, who gave you instructions?  Crewmember Fire fighter Another passenger Other  |
| Passenger Behavior  52. Did you experience any delay in getting into the aisle?  Yes No If yes, describe   |
| If yes, describe   |
| 53. Did you bump your head on the overhead bins?  Yes No   |
| If yes, how did this affect your ability to evacuate the aircraft?   |
|  |
|  |

| 54. Did you climb over any seats during the evacuation?  Yes No   |
|---|
| 55. Did you see anyone climb over the seats?  Yes No  |
| 56. Did you see any passengers pushing other passengers?  Yes No  |
| 57. Did you get pushed?  ☐ Yes ☑ No   |
| 58. Did you push anyone?  ☐ Yes ☑ No  |
| 59. Were there any disputes among passengers during the evacuation?  Yes No Don't know  |
| 60. Did you have to wait behind slow moving passengers (i.e. was the passenger in front of you moving slower than the line to the exit)?  |
| Yes Mo If yes, explain why they were moving slowly.   |
|   |
| 61. Did you consider another exit because of slow moving lines?  Yes No   |
| 62. Were you traveling with anyone?  Yes No If no skip to item 67   |
| 63. With whom were you traveling? (Check all that apply)  Spouse Baby (Under 2 yrs.) Young child (2-10 yr.) Coworker Friend Other   |
| 64. If you were traveling with a child, were you using a child safety seat?  Yes No   |
| 65. Were you seated with your companion(s)?  Yes No   |
| 66. Did you evacuate with your traveling companion(s)?  Yes No  |
| 67. What proportion of your evacuation was spent on: (Please indicate what percent of your time during the evacuation was spent on the following activities: The total should add to 100%)    Comparison of your seat (including unfastening seat belt) |
|   |

| 68. Did any of the following slow your movement during the evacuation? (Check all that apply)  Seat tray Seatback in front of you Galley Bulkhead (Walls dividing cabin into sections)  Flight attendant seats Galley items (Soda cans, carts) Luggage fallen from overhead bins  Luggage passengers tried to take off plane Footrest Child Safety Seat Shoes Blankets  Headsets Broken cabin interior Overhead bins Curtains  Other Warting a Short time. To get to the Carties. |
|---|
| 69. Other passengers in general were cooperative during the evacuation.  Strongly Disagree Disagree Agree Strongly Agree  |
| 70. My physical size assisted me in the evacuation.  Strongly Disagree Disagree Agree Strongly Agree  |
| 71. My physical condition assisted me in the evacuation.  Strongly Disagree Neutral Agree Strongly Agree  |
| 72. My age assisted me in the evacuation.  Strongly Disagree Disagree Neutral Strongly Agree  |
| Seat Belt Usage   |
| 73. Was your seat belt fastened prior to the evacuation?  Yes, Very Tight Yes, Moderately Tight Yes, Loose No Can't recall  |
| 74. Did you have any difficulties unfastening your seat belt?  Yes \sum No  |
| 75. Did unfastening your seat belt slow down your evacuation of the aircraft?  Yes No Seatbelt was not buckled  |
| Environment   |
| 76. Was there smoke in the cabin?  Yes No If no skip to question 79 front wing - Yight Side   |
| 77. What was the intensity of the smoke?  Light Medium Heavy where C was  |
| 78. Were persons crawling or bent over to get below the smoke layer?  Yes No  |
| 79. Did you notice the lights marking the exits?  Yes No  |
| 80. What was the position of the aircraft?  Upright Inverted On its side Steep incline/decline Solam ted down ward  |
| Communication   |
| 81. Who first informed you an evacuation was necessary?  Pilot Flight Attendant Other Passenger Personal Decision   |
| 82. At the time, did you know why an evacuation was necessary? Polot said flight was being aborted Yes \( \text{No Told us to Look around and locate nearest exit.} \)  |
| 83. Did the flight attendants give you any instructions just prior to the evacuation?  Yes No Not enough time   |
| 84. Did the flight attendants go through the cabin prior to landing to prepare for the evacuation?  Yes No Not enough time  |

| 85. Did you hear the flight attendants giving evacuation instructions during the evacuation?  Heard every word Some words difficult to hear Most words difficult to hear Heard nothing   |
|--|
| 86. Did you understand the flight attendants' instructions?  |
| 87. Did you remove your shoes during the evacuation?  Yes No If no skip to item 89   |
| 88. Why did you remove your shoes?  Flight attendant instructions I thought I had to Saw others removing shoes Other   |
| 89. How did the crew aid in your evacuation? (Check all that apply)  No aid Indicated the exits in use Shouted instructions Directed passengers out exits  Assisted passengers from seat to aircraft exits Opening exits Other   |
| 90. Did the crew assign you any duties (e.g., assist at the bottom of the slide)?  Yes No  |
| If yes, what were you asked to do and did you do the task.   |
|  |
| <b>Injury</b>  |
| 91. Did you sustain any injuries prior to the evacuation?  Yes No  If yes, describe the injuries, how they occurred and the effect they had on your evacuation Barried back & forth your control barries to move.  A wound had sitting to the last help help and fell and me wo the steel hall.  92. Did you sustain any injuries during the evacuation?  Yes No |
| If yes, describe the injuries, how they occurred and the effect they had on your evacuation  The made of hard for me to move fast. Was furting too bad.  |
| 93. Did you sustain any injuries after the evacuation?  Yes No  If yes, describe the injuries, how they occurred and the effect they had on your evacuation  Still undergoing these Extent of injuries still pending.  |
| 94. Describe the location of injuries suffered?  Wrist Ankle Leg Arm Back Face Head Vother Possible interval   |
| 95. Description of injuries suffered? (Check all that apply)  Sprain Fracture Concussion Broken Back Dislocation Strain  Burn Abrasions (Lacerations & Bruises) Smoke inhalation  Other Robs Back, possible internal — still bending medical evaluation  |
| Post Evacuation Events   |
| 96. What did you do once you exited the plane?  I ran away from the airplane I waited for friends/family to exit was assisted away from the plane  I assisted other passengers in their evacuation I waited near plane for help to arrive  Other   |

| 97. Did you notice any exterior aircraft lights illuminated?  Yes No   |
|--|
| 98. Were crewmembers or rescue personnel directing passengers on where to gather?  Yes \( \subseteq \text{No} \)   |
| 99. Did all passengers meet at an area away from the airplane?  No, passengers were scattered No, the passengers gathered at airplane  No, only a few passengers were grouped away from aircraft Yes, passengers met away from the aircraft  |
| 100. How did you leave the site of the evacuation?  Walked to terminal Bussed to terminal Ambulance to hospital Other  |
| Your Location  |
| The attached diagram on the last page shows the floor plan of the aircraft.  The doors and exits are indicated by large arrows.  |
| 101. Your Seat Number <u>13 B</u>  |
| Please indicate the following locations on the diagram.  If you know your exact seat position, place an "X" on that seat.  If you are NOT SURE of your seat, place a question mark on that seat.  Position of other known passengers (by name or description).  Show your route of escape (draw line from your seat to exit used).  Indicate the empty seats in your vicinity by placing "E" on that seat.  Use this floor diagram for any other information you consider important such as location of fire in the cabin, breaks or holes in the fuselage or cabin wall, etc. |
| Personal Information   |
| 102. Have you ever had to evacuate an aircraft before?  Yes No   |
| 103.Age 65   |
| 104.Height <u>5 3</u>  |
| 105.Weight <u> </u>  |
| 106.Gender  Male Female  |
| 107. Do you wear corrective lenses? Yes \[ \sum \text{No} \]   |
| 108 Were you wearing your corrective lenses during this flight?  Yes \[ \sum \] No   |
| 109. Did you lose your corrective lenses during the event that caused the evacuation?  Yes No  |
| 110.Had you consumed any alcohol in the 8 hours prior the evacuation?  Yes No  |
| 111.Prior to departure, was your ability to evacuate affected by any of the following:  Vision Hearing Age Ninjury Recent surgery Cane  Other  |

| 112.How often do you travel by air?  First flight Less than 1 flight per year 1 to 2 flights per year 3 to 6 flights per year  More than 6 flights per year  |
|--|
| 113.Aviation Experience Commercial Pilot Private Pilot Flight Attendant Aviation Mechanic Other  |
| Final Thoughts   |
| Thank you for completing the above items. The Safety Board welcomes any comments on what was helpful during the evacuation and what improvements or changes to the design and operation of safety equipment you might suggest. Feel free to discuss items such as the equipment used, instructions given, crew, passengers or any other area you think is important. Use additional paper if needed.   |
| Helpful: pilot telling us he was going to about  |
| the Flight. He said "Look around and Find  |
| time exil closes to box.   |
| flight attendent soud "Leave everything" quet  |
| The Late Late of the Late of t |
| Withank the pilot for saurio my life and   |
| everyone elece. Truly think he felt  |
| that something was wrong so he aborted   |
| the Glight. He made the deason he thought was  |
| right; and for that I am very grateful.  |
|  |
|  |
|  |
|  |
| ·  |
|  |
|  |
|  |
|  |
|  |
|  |

#### Directions:

The diagram to the right shows all the passenger seats on the airplane. The top of the diagram is the front of the airplane. The arrows represent emergency exits. Please complete items 1. and 2. below:

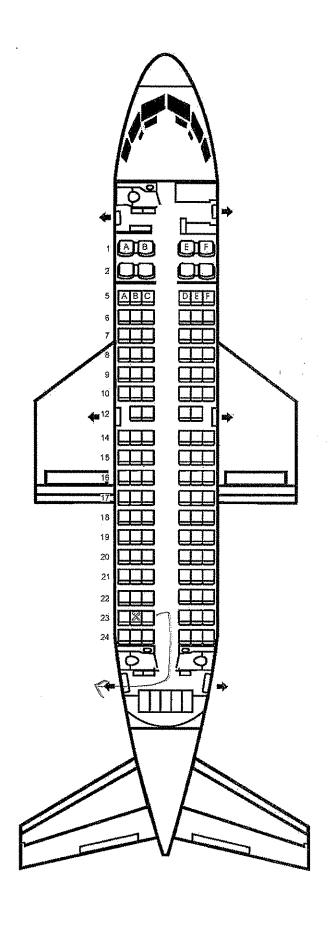
1. On the diagram to the right, please draw an "X" on your seat, and then draw a line from the "X" that shows the path and exit you used to evacuate the airplane.

Example: X —

2. I was seated in seat 33 B

Example: 14D

Thank you for taking the time to complete the questionnaire. If you have any questions or comments, please call 202-314-6363.



## NATIONAL TRANSPORTATION SAFETY BOARD Washington D.C. 20594

# PASSENGER QUESTIONNAIRE

The mission of the National Transportation Safety Board is to prevent accidents and save lives in transportation. We are tasked with investigating transportation accidents and incidents, determining the probable cause, and making recommendations to prevent them from happening again. Passengers provide valuable information to our investigations; however, it is often impossible to individually interview each passenger from a particular flight. Therefore, this form has been developed to obtain important safety information from passengers in all types of incidents and accidents. You may discover that some of the questions are not applicable to the event you experienced. The form should require approximately 20 minutes of your time to complete. If you should have any questions about any aspects of this questionnaire or its use please feel free to contact Mark George at 202-314-6363. Thank you for your assistance in this investigation.

| George at 202-314-6363. Thank you for your assistance in this investigation.   |
|--|
| Safety Briefing  |
| 1. How were the preflight safety instructions presented? (Check all that apply)    Flight Attendant  |
| Other caudn't hear so didn't Know  |
| 4. How well could you hear the presentation?  Heard every word Some words difficult to hear Words difficult to hear  |
| 5. Is English your primary language? Yes No  |
| 6. Did the pre-flight safety presentation help during the evacuation?  Yes No Explain: Like I said before, I didn't know we even did it it is I was a little shocked. But I've flown many times is 1100k where my closest exit is. |
| 7. Was the pre-flight briefing presented in a manner that indicated the importance of listening to the briefing?  Explain:   |
| 8. When did you read the safety instruction card in the seatback in front of you?  Prior to flight During pre-flight briefing In-flight Did not read  If you read the safety card skip to item 10                                  |

| 9. Why did you not read the safety card? Read it before Could not find Was not there Could not understand Not important Other  |
|--|
| 10. Did the safety card information help you in the evacuation?  Yes No  Explain: Contain helpful info if I were flying for the first time & didn't know.  |
| 11. What changes would you recommend to improve the safety instructions? (Either the presentation or safety card)  DUCKA COLEX FACE OF CLOTHER WHEN FOREISMOKE DISVEGAVE LUGGAGE.  ASQUINT EYES                      |
|  |
| Emergency Exits  12. When did you look for the emergency exit(s) closest to your seat?  During boarding During the pre-flight briefing After the preflight briefing but before the evacuation  During the evacuation |
| 13. Where did you look for an exit? (Check all that apply)  In front of me Behind me Left of me Right of me  |
| 14. Prior to the evacuation did you count the number of rows from your seat to an emergency exit?  Yes? No > cuz   was 2 rows from the back of the aircraft? Knew just had to go behind me.                          |
| 15. Were you seated in an emergency exit row?  Yes No If no skip to item 19  |
| 16. Did you receive any pre-flight instructions on your responsibilities in case of an evacuation?  Yes No   |
| 17. Did you receive a personal briefing by a flight attendant on your emergency exit responsibilities?  Yes No   |
| 18. Did you read the instructions on operating the exit?  Yes No   |
| 19. Did you open an exit yourself?  Yes No If no, skip to item 24  |
| 20. What caused you to open the exit?  ☐ Flight attendant ☐ P.A. announcement ☐ Personal assessment ☐ Other  |
| 21. Did you have any difficulties opening the exit?  Yes No Explain:   |
|  |
| 22. Did you use this exit?  Yes No   |
| 23. Did you open the exit while the aircraft was moving?  Yes No   |
| 24. When did you decide which exit to use? The order was given by the passengers anyway.  Before the evacuation order was given As I left my seat As I traveled down the aisle  Other                                |

| 25. For what reasons did you choose this exit? (Check all that apply)  I was called to the exit I was directed by cabin staff I that apply available exit  |
|--|
| The other exit was blocked  I followed other passengers  It was the closest exit  Other  |
| 26. Were you directed away from a specific exit?  Yes No   |
| 27. Were you directed toward a specific exit? Yes No   |
| 28. Did you follow these directions?  Yes No   |
| 29. Did you pass a usable exit at the direction of a flight attendant?  Yes No   |
| 30. Did you select an exit and then change your mind?  Yes No If yes, explain  |
|  |
| 31. If you used an over-wing exit, how did you get off the wing?  Inflatable slide Slid down back of wing Jumped off front of wing Not Applicable  Other   |
| 32. If you used an over-wing exit, did you place the exit door inside the aircraft?  Yes No Not Applicable   |
| 33. If you used an over-wing exit, did you see any arrows indicating direction to get off the wing?  Yes No Not Applicable   |
| Carry-on Baggage   |
| 34. Did you have carry-on baggage (count purse, computers, backpack etc. each as one item)?  No one bag 2 bags 3 bags more than 3 bags   |
| 35. Did you have to gate check a bag you were planning to carry on?  Yes No  |
| 36. Where did you store your:  Purse: Under seat Overhead bin Closet Other  Briefcase: Under seat Overhead bin Closet Other  Computer: Under seat Overhead bin Closet Other  Suitcase 1: Under seat Overhead bin Closet Other  Suitcase 2: Under seat Overhead bin Closet Other  Suitcase 2: Under seat Overhead bin Closet Other  90560 000  37. Did you attempt to take any carry-on items with you during the evacuation? |
| Yes No Lytook 2 sec, under my seat while waiting for the opportunity to evacuate. If no skip to item 42  |
| 38. What items did you need to take?  Medicines Money/wallet/credit cards Car/House key Clothes Camera Computer  Job related items Sentimental items Other   |
|  |

| 39. Where were the items stored?    Variable   Variable |
|--|
| 40. What happened to any carry-on bags you took with you during the evacuation?  Taken by flight attendant Placed in a seat Returned to overhead bin  Dropped to floor Carried down slide/out wing Other  (Small) > 50 just 1 i tempdidn't attempt for the Others.   |
| 41. Did other passengers attempt to take carry-on items with themselves?  Yes \[ \sum \text{No} \]   |
| 42. Did passengers retrieving carry-on luggage slow the evacuation?  Yes No I have noidea, I was one of the first ones off.  |
| 43. Did passengers argue with flight attendants over retrieving carry-on luggage during the evacuation?  Yes No N/*  |
| Emergency Slides  44. Did you use an evacuation slide?  Yes No If No, skip to item 52  |
| 45. Was a flight attendant at the doorway giving directions?  Yes No   |
| 46. Did you hesitate before getting on slide?  Yes No If no skip to item 49  |
| 47. Why did you hesitate? (Check all that apply)  Did not know what to do  Concerned about injury  Concerned about landing on another person  Concerned slide might deflate  Concerned about going over side of slide  Afraid of heights  Slide looked too steep  Other  |
| 48. How did you get on the slide?  ☐ Jumped ☐ Sat down then slid ☐ Was pushed by another person  |
| 49. What happened at the bottom of the slide? (Check all that apply)  Landed on feet Landed on feet and tumbled over Landed on backside Landed on another passenger  Another passenger landed on me Someone caught me Other  |
| 50. Did anyone give you instructions at the bottom of the slide?  Yes No   |
| 51. If yes, who gave you instructions?  Crewmember   |
| Passenger Behavior  52. Did you experience any delay in getting into the aisle?  Yes \[ \] No  If yes, describe \[ other people pushing towards the back but it only took a few \]   |
| seconds. People we're still humane.  |
| 53. Did you bump your head on the overhead bins?  Yes No  If yes, how did this affect your ability to evacuate the aircraft?   |
|  |

|   |                           | you climb over any seats during the evacuation? No   |
|---|---------------------------|--|
|   |                           | you see anyone climb over the seats? No  |
|   |                           | you see any passengers pushing other passengers?  No I don't remember accurately   |
| 57<br>                                  | . Did<br>Yes              | you get pushed?  No just nugged with the flow to the exit  |
|   |                           | you push anyone?  No   |
| 60                                      | Yes<br>Did                | re there any disputes among passengers during the evacuation?  No Don't know  Don't know  Syst to get off now! is far someone to farget their jacket which is tened to.  I you have to wait behind slow moving passengers (i.e. was the passenger in front of you moving slower than the line  |
|   | the ex<br>] Yes<br>yes, e | No xplain why they were moving slowly.   |
|   |                           |  |
|   |                           | you consider another exit because of slow moving lines? No   |
| . —                                     | 2. We<br>] Yes            | re you traveling with anyone? No If no skip to item 67   |
|   |                           | th whom were you traveling? (Check all that apply) use Baby (Under 2 yrs.) Young child (2-10 yr.) Coworker Friend Other  |
| ******                                  | 4. If y<br>] Yes          | ou were traveling with a child, were you using a child safety seat?  No  |
| 65                                      | 5. We                     | re you seated with your companion(s)?  |
| 60<br>[                                 | 6. Die<br>Yes             | I you evacuate with your traveling companion(s)?  ☐ No   |
| 6 + + + + + + + + + + + + + + + + + + + | 3<br>3<br>0               | nat proportion of your evacuation was spent on: (Please indicate what percent of your time during the evacuation was ent on the following activities: The total should add to 100%)  O'. Getting out of your seat (including unfastening seat belt)  O'. Moving from seat row into aisle  Coordinating with traveling companions  O! '. Retrieving carry-on luggage  Moving up/down aisle(?)  O'. Moving from aisle to exit  O pening exit (Zero if exit already open)  O'. Moving through exit  Getting off wing (Zero if you did not use a wing exit)  Total evacuation time |
|   |                           |  |

| 68. Did any of the following slow your movement during th Seat tray Seatback in front of you Galley Galley Flight attendant seats Galley items (Soda cans, cart Luggage passengers tried to take off plane Footrest Headsets Broken cabin interior Overhead bins Other debyter Co Floor  | Bulkhead (Walls<br>s) Luggage f<br>Child Safet  | dividing cabin into sections) |
|--|---|-------------------------------|
| 69. Other passengers in general were cooperative during the Strongly Disagree Disagree Neutral   | evacuation. Agree   | Strongly Agree                |
| 70. My physical size assisted me in the evacuation.  Strongly Disagree Disagree Neutral  | Agree (thin)  | Strongly Agree                |
| 71. My physical condition assisted me in the evacuation.  Strongly Disagree Disagree Neutral   | X Agree   | Strongly Agree                |
| 72. My age assisted me in the evacuation.  Strongly Disagree Disagree Neutral  | Agree   | Strongly Agree                |
| 73. Was your seat belt fastened prior to the evacuation?   | Belt Usage  |                               |
| Yes, Very Tight Yes, Moderately Tight Yes, 1974. Did you have any difficulties unfastening your seat belt. Yes No  |   | Can't recall                  |
| 75. Did unfastening your seat belt slow down your evacuati Yes No Seatbelt was not buckled   | on of the aircraft?   |                               |
|  | - 1   |                               |
| Ruy  | ironment  |                               |
| 76. Was there smoke in the cabin? Yes \( \sum \) No If no skip to question 79  | ironment  |                               |
| 76. Was there smoke in the cabin?  | plane)  |                               |
| 76. Was there smoke in the cabin?  Yes No If no skip to question 79  77. What was the intensity of the smoke?  Light Medium Heavy  (when \ wasthere en my portion of the 78. Were persons crawling or bent over to get below the sm  | plane)  |                               |
| 76. Was there smoke in the cabin?  Yes \[ \] No \[ \] If no skip to question 79  77. What was the intensity of the smoke?  \[ \] Light \[ \] Medium \[ \] Heavy  \[ \] (when \ \ \was \) were \[ \] cond of \( \) the  78. Were persons crawling or bent over to get below the sm \[ \] Yes \[ \] No  79. Did you notice the lights marking the exits?   | plane)<br>oke layer?  |                               |
| 76. Was there smoke in the cabin?  Yes \ \ \ \ \ \ \ \ \ \ \ \ \ \ \ \ \ \ \   | plane) oke layer? ne/decline nunication   |                               |
| 76. Was there smoke in the cabin?  Yes \[ \] No \[ \] If no skip to question 79  77. What was the intensity of the smoke?  \[ \] Light \[ \] Medium \[ \] Heavy  \[ \] Light \[ \] Medium \[ \] Heavy  \[ \] Were persons crawling or bent over to get below the sm  \[ \] Yes \[ \] No  79. Did you notice the lights marking the exits?  \[ \] Yes \[ \] No  80. What was the position of the aircraft?  \[ \] Upright \[ \] Inverted \[ \] On its side \[ \] Steep incling  \[ \] Comi  | plane) noke layer?  ne/decline  nunication  Personal Decision  ssary?                             |                               |
| 76. Was there smoke in the cabin?  Yes No If no skip to question 79  77. What was the intensity of the smoke?  Light Medium Heavy  Control was there on my portion of the end.  78. Were persons crawling or bent over to get below the smarking yes No  79. Did you notice the lights marking the exits?  Yes No  80. What was the position of the aircraft?  Upright Inverted On its side Steep inclinated of the properties of the exits?  Comments  81. Who first informed you an evacuation was necessary?  Pilot Flight Attendant Other Passenger Flight  82. At the time, did you know why an evacuation was necessary?  83. Did the flight attendants give you any instructions just properties.  No Not enough time | plane) noke layer?  ne/decline  nunication  Personal Decision  ssary?  Shion  orior to the evacua |                               |

| 85. Did you hear the flight attendants giving evacuation instructions during the evacuation?  Heard every word Some words difficult to hear Most words difficult to hear Heard nothing   |
|--|
| 86. Did you understand the flight attendants' instructions?  Yes \[ \sum \text{No} \text{From what I call a gativer & }  |
| 87. Did you remove your shoes during the evacuation?  Yes No If no skip to item 89   |
| 88. Why did you remove your shoes?  Flight attendant instructions I thought I had to Saw others removing shoes Other   |
| 89. How did the crew aid in your evacuation? (Check all that apply)  No aid Indicated the exits in use Shouted instructions Directed passengers out exits  Assisted passengers from seat to aircraft exits Opening exits Other |
| 90. Did the crew assign you any duties (e.g., assist at the bottom of the slide)?  Yes X No  If yes, what were you asked to do and did you do the task.  |
|  |
| Injury  91. Did you sustain any injuries prior to the evacuation?  |
| Yes No If yes, describe the injuries, how they occurred and the effect they had on your evacuation  The extreme thousand while we were crashing the extreme thousand avoing hurt my  |
| Jones pack.  |
| 92. Did you sustain any injuries during the evacuation?  Yes No  If yes, describe the injuries, how they occurred and the effect they had on your evacuation   |
|  |
| 93. Did you sustain any injuries after the evacuation?  Yes No   |
| If yes, describe the injuries, how they occurred and the effect they had on your evacuation Fell up the snowy hill is had a few brusses on my left thigh. The jet fuel made me cough harrivly bad that didn't fade for a week. |
| 94. Describe the location of injuries suffered?  Wrist Ankle Leg Arm Back Face Head Other  |
| 95. Description of injuries suffered? (Check all that apply)  Sprain Fracture Concussion Broken Back Dislocation  Burn Abrasions (Lacerations & Bruises)  Other  |
| Post Evacuation Events  96. What did you do once you exited the plane?   |
| I ran away from the airplane   |

| 97. Did you notice any exterior aircraft lights illuminated?  Yes No (other than the five itself)  |
|--|
| 98. Were crewmembers or rescue personnel directing passengers on where to gather?  Yes No  |
| 99. Did all passengers meet at an area away from the airplane?  No, passengers were scattered No, the passengers gathered at airplane  No, only a few passengers were grouped away from aircraft  Yes, passengers met away from the aircraft  Log default since there was a firestation  |
| (by default since there was a firestation up the hill on side of the plane that wash't burning)  Walked to terminal Bussed to terminal Ambulance to hospital Other   |
| Your Location  |
| The attached diagram on the last page shows the floor plan of the aircraft.  The doors and exits are indicated by large arrows.  |
| 101. Your Seat Number 23C  |
| Please indicate the following locations on the diagram.  If you know your exact seat position, place an "X" on that seat.  If you are NOT SURE of your seat, place a question mark on that seat.  Position of other known passengers (by name or description).  Show your route of escape (draw line from your seat to exit used).  Indicate the empty seats in your vicinity by placing "E" on that seat.  Use this floor diagram for any other information you consider important such as location of fire in the cabin, breaks or holes in the fuselage or cabin wall, etc. |
| Personal Information  102. Have you ever had to evacuate an aircraft before?  Yes No   |
| 103.Age <u>22</u>  |
| 104.Height <u>5'5"</u>   |
| 105.Weight   |
| 106.Gender Male  |
| 107.Do you wear corrective lenses?  Yes No   |
| 108. Were you wearing your corrective lenses during this flight?  Yes \sum No  |
| 109.Did you lose your corrective lenses during the event that caused the evacuation?  Yes No   |
| 110.Had you consumed any alcohol in the 8 hours prior the evacuation?  Yes No  |
| 111.Prior to departure, was your ability to evacuate affected by any of the following:  Vision Hearing Age Injury Recent surgery Cane  Other   |

| 112.How often do you travel by air?  First flight Less than 1 flight per year 1 to 2 flights per year 3 to 6 flights per year  More than 6 flights per year  |
|--|
| 113. Aviation Experience Commercial Pilot Private Pilot Shone None None  |
| Final Thoughts   |
| Thank you for completing the above items. The Safety Board welcomes any comments on what was helpful during the evacuation and what improvements or changes to the design and operation of safety equipment you might suggest. Feel free to discuss items such as the equipment used, instructions given, crew, passengers or any other area you think is important. Use additional paper if needed.   |
| I think you should tell people to keep I have their shoes on before take-off &   |
| Talk to the people in the exit rows because I know other airlines do 31/4e never seen it done with Continental   |
| la la compara de |
| Have the flight attendants actually look if your safter but is on because I had my jacket over my belt & they never looked or ask me to more my coat to look. Without it I would have flown up & probably shapped my heck,   |
| head injury, or spinal issues.  I saw the plastic trap doors come down during the crash & hit people on the head so make those things more stordy.  Softer seats.  |
| the bead so make those things more stordy.  Softer seats.  |
|  |
|  |
|  |
|  |
|  |
|  |
|  |
|  |
|  |
|  |
|  |
|  |
|  |
|  |
| ·  |
|  |
|  |
|  |
|  |
|  |
|  |
|  |

#### Directions:

The diagram to the right shows all the passenger seats on the airplane. The top of the diagram is the front of the airplane. The arrows represent emergency exits. Please complete items 1. and 2. below:

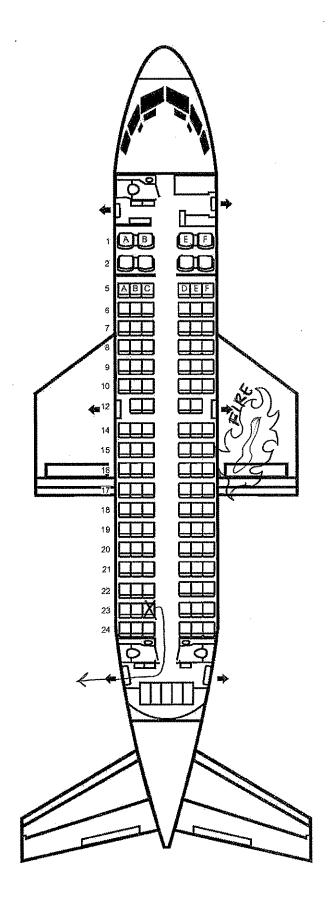
1. On the diagram to the right, please draw an "X" on your seat, and then draw a line from the "X" that shows the path and exit you used to evacuate the airplane.

Example: X —

2. I was seated in seat 230

Example: 14D

Thank you for taking the time to complete the questionnaire. If you have any questions or comments, please call 202-314-6363.



# NATIONAL TRANSPORTATION SAFETY BOARD Washington D.C. 20594

# PASSENGER QUESTIONNAIRE

The mission of the National Transportation Safety Board is to prevent accidents and save lives in transportation. We are tasked with investigating transportation accidents and incidents, determining the probable cause, and making recommendations to prevent them from happening again. Passengers provide valuable information to our investigations; however, it is often impossible to individually interview each passenger from a particular flight. Therefore, this form has been developed to obtain important safety information from passengers in all types of incidents and accidents. You may discover that some of the questions are not applicable to the event you experienced. The form should require approximately 20 minutes of your time to complete. If you should have any questions about any aspects of this questionnaire or its use please feel free to contact Mark George at 202-314-6363. Thank you for your assistance in this investigation.

| Safety Briefing  |
|--|
| 1. How were the preflight safety instructions presented? (Check all that apply)  Flight Attendant  Video  Audio  |
| 2. How much of the preflight Safety Presentation did you watch?  All 75% 50% 25% None  (If All go to question 4)   |
| 3. Indicate why you did not watch the whole presentation (check all that apply).  Seen it before  Obstructed view  Distracted by child  Distracted by other person  It's basic knowledge  Listening to music/audio tapes  Reading  Sleeping  Too long  Other |
| 4. How well could you hear the presentation?  Heard every word Some words difficult to hear Most words difficult to hear   |
| 5. Is English your primary language?  Yes \( \sum \) No  |
| 6. Did the pre-flight safety presentation help during the evacuation?  X Yes No L+ clay Sied the location of the exits.  Explain: T+ clay Sied the location of the exits.  |
|  |
| 7. Was the pre-flight briefing presented in a manner that indicated the importance of listening to the briefing?    X Yes  |
|  |
| 8. When did you read the safety instruction card in the seatback in front of you?  Prior to flight During pre-flight briefing In-flight Did not read  If you read the safety card skip to item 10  |
| <del></del>  |

| 9. Why did you not read the safety card?  Read it before Could not find Was not there Could not understand  Not important Other   |
|---|
| 10. Did the safety card information help you in the evacuation?  X Yes No Showed Ocation of emergency exits   |
| 11. What changes would you recommend to improve the safety instructions? (Either the presentation or safety card)  I would emphasize the critical importance of leaving all carry and baggage and items on the plane in the event of an emergency evacuation. |
| Emergency Exits  12. When did you look for the emergency exit(s) closest to your seat?  |
| During boarding  During the pre-flight briefing  After the preflight briefing but before the evacuation  During the evacuation  |
| 13. Where did you look for an exit? (Check all that apply)  In front of me Behind me Left of me Right of me   |
| 14. Prior to the evacuation did you count the number of rows from your seat to an emergency exit?  Yes No   |
| 15. Were you seated in an emergency exit row?  Yes No If no skip to item 19   |
| 16. Did you receive any pre-flight instructions on your responsibilities in case of an evacuation?  Yes No  |
| 17. Did you receive a personal briefing by a flight attendant on your emergency exit responsibilities?  Yes No  |
| 18. Did you read the instructions on operating the exit?  Yes No  |
| 19. Did you open an exit yourself?  Yes No If no, skip to item 24   |
| 20. What caused you to open the exit?  Flight attendant P.A. announcement Personal assessment Other   |
| 21. Did you have any difficulties opening the exit?  Yes No  Explain:   |
|   |
| 22. Did you use this exit?  Yes No  |
| 23. Did you open the exit while the aircraft was moving?  Yes No  |
| 24. When did you decide which exit to use?  Before the evacuation order was given As I left my seat As I traveled down the aisle  Other   |

| 25. For what reasons did you choose this exit? (Check all that apply)  I was called to the exit I was directed by cabin staff I was the only available exit  The other exit was blocked I followed other passengers  Other  Other   |
|---|
| 26. Were you directed away from a specific exit?  Yes No  |
| 27. Were you directed toward a specific exit?  Yes \sum No  |
| 28. Did you follow these directions?  Yes No  |
| 29. Did you pass a usable exit at the direction of a flight attendant?  Yes No  |
| 30. Did you select an exit and then change your mind?  Yes No  If yes, explain  |
|   |
| 31. If you used an over-wing exit, how did you get off the wing?  Inflatable slide Slid down back of wing Jumped off front of wing Not Applicable  Other  |
| 32. If you used an over-wing exit, did you place the exit door inside the aircraft?  Yes No Not Applicable  |
| 33. If you used an over-wing exit, did you see any arrows indicating direction to get off the wing?  Yes No Not Applicable  |
| Carry-on Baggage  |
| 34. Did you have carry-on baggage (count purse, computers, backpack etc. each as one item)?  No X one bag 2 bags 3 bags more than 3 bags  |
| 35. Did you have to gate check a bag you were planning to carry on?  Yes No   |
| 36. Where did you store your:  Purse:  Under seat  Overhead bin  Closet  Other  Briefcase:  Under seat  Overhead bin  Closet  Other  Computer:  Under seat  Overhead bin  Closet  Other  Suitcase 1:  Under seat  Overhead bin  Closet  Other  Suitcase 2:  Under seat  Overhead bin  Closet  Other |
| 37. Did you attempt to take any carry-on items with you during the evacuation?  Yes No  |
| If no skip to item 42   |
| 38. What items did you need to take?  Medicines Money/wallet/credit cards Car/House key Clothes Camera Computer  Job related items Sentimental items Other  |
|   |

| 39. Where were the items stored?  Under seat Overhead bin Closet Other  |
|---|
| 40. What happened to any carry-on bags you took with you during the evacuation?  Taken by flight attendant Placed in a seat Returned to overhead bin  Dropped to floor Carried down slide/out wing Other  |
| 41. Did other passengers attempt to take carry-on items with themselves?  Yes No  |
| 42. Did passengers retrieving carry-on luggage slow the evacuation?  Yes No   |
| 43. Did passengers argue with flight attendants over retrieving carry-on luggage during the evacuation?  Yes No   |
| Emergency Slides  44. Did you use an evacuation slide?  Yes \( \sumsymbol{\text{No}}\) No If No, skip to item 52  |
| 45. Was a flight attendant at the doorway giving directions?  Yes No  |
| 46. Did you hesitate before getting on slide?  Yes No If no skip to item 49   |
| 47. Why did you hesitate? (Check all that apply)  Did not know what to do  Concerned about injury  Concerned about landing on another person  Concerned slide might deflate  Concerned about going over side of slide  Afraid of heights  Slide looked too steep  Other |
| 48. How did you get on the slide?  ☐ Jumped ☐ Sat down then slid ☐ Was pushed by another person   |
| 49. What happened at the bottom of the slide? (Check all that apply)    Landed on feet  |
| 50. Did anyone give you instructions at the bottom of the slide?  Yes No  |
| 51. If yes, who gave you instructions?  Crewmember Fire fighter Another passenger Other   |
| Passenger Behavior  |
| 52. Did you experience any delay in getting into the aisle?  Yes No If yes, describe  |
| 53. Did you bump your head on the overhead bins?  |
| Yes No If yes, how did this affect your ability to evacuate the aircraft?   |
| 12 you, now the time allow your world, to orthodate the allower.  |
|   |
|   |

| 54. Did you climb over any seats during the evacuation?  Yes No  |
|--|
| 55. Did you see anyone climb over the seats?  Yes No   |
| 56. Did you see any passengers pushing other passengers?  Yes No   |
| 57. Did you get pushed?  Yes No  |
| 58. Did you push anyone?  Yes No   |
| 59. Were there any disputes among passengers during the evacuation?  Yes No Don't know   |
| 60. Did you have to wait behind slow moving passengers (i.e. was the passenger in front of you moving slower than the line to the exit)?   |
| Yes No   |
| If yes, explain why they were moving slowly.   |
| There was a slight bottleneck of passengers near the lest rear exit.   |
|  |
|  |
| 61. Did you consider another exit because of slow moving lines?  Yes No  |
|  |
| 62. Were you traveling with anyone?  Yes \( \sum \text{No} \) No \( \text{If no skip to item 67} \)  |
| 63. With whom were you traveling? (Check all that apply)  Spouse Baby (Under 2 yrs.) Young child (2-10 yr.) Coworker Friend Other  |
| 64. If you were traveling with a child, were you using a child safety seat?  Yes No  |
| 65. Were you seated with your companion(s)?  Yes No  |
| 66. Did you evacuate with your traveling companion(s)?  Yes No   |
| 67. What proportion of your evacuation was spent on: (Please indicate what percent of your time during the evacuation was spent on the following activities: The total should add to 100%) |
| Getting out of your seat (including unfastening seat belt)   |
| + 25% Moving from seat row into aisle  |
| +Coordinating with traveling companions  |
| + Retrieving carry-on luggage + 35 % Moving up/down aisle  |
| + 30 % Moving from aisle to exit   |
| + Opening exit (Zero if exit already open)   |
| + 10 % Moving through exit   |
| +Getting off wing (Zero if you did not use a wing exit)<br> = 100 % Total evacuation time  |
| = 100 % Total evacuation time  |
|  |
|  |

| 68. Did any of the following slow your movement during the evacuation? (Check all that apply)  Seat tray Seatback in front of you Galley Bulkhead (Walls dividing cabin into sections)  Flight attendant seats Galley items (Soda cans, carts) Luggage fallen from overhead bins  Luggage passengers tried to take off plane Footrest Child Safety Seat Shoes Blankets  Headsets Broken cabin interior Overhead bins Curtains  Other Alse was growded with Evacuation Passengers  |
|---|
| 69. Other passengers in general were cooperative during the evacuation.  Strongly Disagree Disagree Neutral Agree Strongly Agree  |
| 70. My physical size assisted me in the evacuation.  Strongly Disagree Neutral Agree Strongly Agree   |
| 71. My physical condition assisted me in the evacuation.  Strongly Disagree Disagree Neutral Agree Strongly Agree   |
| 72. My age assisted me in the evacuation.  Strongly Disagree Disagree Neutral Agree Strongly Agree  |
| Seat Belt Usage  73. Was your seat belt fastened prior to the evacuation?  Yes, Very Tight Yes, Moderately Tight Yes, Loose No Can't recall   |
| 74. Did you have any difficulties unfastening your seat belt?  Yes No   |
| 75. Did unfastening your seat belt slow down your evacuation of the aircraft?  Yes No Seatbelt was not buckled  |
|   |
|   |
| Environment  76. Was there smoke in the cabin?  Yes \( \subseteq \text{No} \) If no skip to question 79   |
| 76. Was there smoke in the cabin?   |
| 76. Was there smoke in the cabin?  ✓ Yes ☐ No If no skip to question 79  77. What was the intensity of the smoke?   |
| 76. Was there smoke in the cabin?  ☐ Yes ☐ No If no skip to question 79  77. What was the intensity of the smoke? ☐ Light ☐ Medium ☐ Heavy  78. Were persons crawling or bent over to get below the smoke layer?  |
| 76. Was there smoke in the cabin?  Yes □ No If no skip to question 79  77. What was the intensity of the smoke?  Light □ Medium □ Heavy  78. Were persons crawling or bent over to get below the smoke layer? □ Yes ☒ No  79. Did you notice the lights marking the exits?  |
| 76. Was there smoke in the cabin?  ☐ Yes ☐ No If no skip to question 79  77. What was the intensity of the smoke? ☐ Light ☐ Medium ☐ Heavy  78. Were persons crawling or bent over to get below the smoke layer? ☐ Yes ☒ No  79. Did you notice the lights marking the exits? ☐ Yes ☒ No  80. What was the position of the aircraft?  |
| 76. Was there smoke in the cabin?    Yes  |
| 76. Was there smoke in the cabin?  X Yes No If no skip to question 79  77. What was the intensity of the smoke?  Light Medium Heavy  78. Were persons crawling or bent over to get below the smoke layer?  Yes No  79. Did you notice the lights marking the exits?  Yes No  80. What was the position of the aircraft?  Upright Inverted On its side Steep incline/decline  Communication  81. Who first informed you an evacuation was necessary?  Pilot Flight Attendant Other Passenger Personal Decision  82. At the time, did you know why an evacuation was necessary? |

| 85. Did you hear the flight attendants giving evacuation instructions during the evacuation?  Heard every word Some words difficult to hear Most words difficult to hear Heard nothing   |
|--|
| 86. Did you understand the flight attendants' instructions?  Yes No  |
| 87. Did you remove your shoes during the evacuation?  Yes No If no skip to item 89   |
| 88. Why did you remove your shoes?    Flight attendant instructions  |
| 89. How did the crew aid in your evacuation? (Check all that apply)  No aid Indicated the exits in use Indicated the exits Indicated the exits in use Indicated the exits Indicated the exit |
| 90. Did the crew assign you any duties (e.g., assist at the bottom of the slide)?  Yes No  If yes, what were you asked to do and did you do the task.  |
|  |
| 91. Did you sustain any injuries prior to the evacuation?  Yes No  If yes, describe the injuries, how they occurred and the effect they had on your evacuation   |
| 92. Did you sustain any injuries during the evacuation?  Yes No  If yes, describe the injuries, how they occurred and the effect they had on your evacuation   |
| 93. Did you sustain any injuries after the evacuation?  Yes No  If yes, describe the injuries, how they occurred and the effect they had on your evacuation  |
|  |
| 94. Describe the location of injuries suffered?  Wrist Ankle Leg Arm Back Face Head Other  |
| 95. Description of injuries suffered? (Check all that apply)  Sprain Fracture Concussion Broken Back Dislocation Strain  Burn Abrasions (Lacerations & Bruises) Smoke inhalation  Other  |
| Post Evacuation Events  96. What did you do once you exited the plane?  I ran away from the airplane I waited for friends/family to exit I was assisted away from the plane I assisted other passengers in their evacuation I waited near plane for help to arrive   |
| Other  |

| 97. Did you notice any exterior aircraft lights illuminated?   |
|--|
| Yes No   |
| 98. Were crewmembers or rescue personnel directing passengers on where to gather?  Yes No  |
| 99. Did all passengers meet at an area away from the airplane?  No, passengers were scattered No, the passengers gathered at airplane  No, only a few passengers were grouped away from aircraft Yes, passengers met away from the aircraft of the evacuation?   |
| 100. How did you leave the site of the evacuation?  Walked to terminal Bussed to terminal Ambulance to hospital Other  |
| Your Location  |
| The attached diagram on the last page shows the floor plan of the aircraft.  The doors and exits are indicated by large arrows.  |
| 101. Your Seat Number 23E  |
| Please indicate the following locations on the diagram.  If you know your exact seat position, place an "X" on that seat.  If you are NOT SURE of your seat, place a question mark on that seat.  Position of other known passengers (by name or description).  Show your route of escape (draw line from your seat to exit used).  Indicate the empty seats in your vicinity by placing "E" on that seat.  Use this floor diagram for any other information you consider important such as location of fire in the cabin, breaks or holes in the fuselage or cabin wall, etc. |
| Personal Information   |
| 102. Have you ever had to evacuate an aircraft before?  Yes No   |
| 103.Age 45 years   |
| 104.Height 6'0"  |
| 105. Weight 184 pounds   |
| 106.Gender  Male Female  |
| 107.Do you wear corrective lenses?  Yes \[ \sum \ No \]  |
| 108. Were you wearing your corrective lenses during this flight?  X Yes \( \sum \) No  |
| 109.Did you lose your corrective lenses during the event that caused the evacuation?  Yes No   |
| 110.Had you consumed any alcohol in the 8 hours prior the evacuation?  Yes No  |
| 111. Prior to departure, was your ability to evacuate affected by any of the following:  Vision Hearing Age Injury Recent surgery Cane  Other  |

| 112. How often do you travel by air?  First flight Less than 1 flight per year 1 to 2 flights per year 3 to 6 flights per year  More than 6 flights per year   |
|--|
| 113. Aviation Experience  Commercial Pilot Private Pilot Shore  None   |
| interestation  |
| Thank you for completing the above items. The Safety Board welcomes any comments on what was helpful during the evacuation and what improvements or changes to the design and operation of safety equipment you might suggest. Feel free to discuss items such as the equipment used, instructions given, crew, passengers or any other area you think is important. Use |
| additional paper if needed.  |
|  |
|  |
|  |
|  |
|  |
|  |
|  |
|  |
|  |
|  |
|  |
|  |
|  |
|  |
|  |
|  |
|  |
|  |
|  |
|  |
|  |
|  |
|  |
|  |
|  |
|  |
|  |
|  |

#### Directions:

The diagram to the right shows all the passenger seats on the airplane. The top of the diagram is the front of the airplane. The arrows represent emergency exits. Please complete items 1. and 2. below:

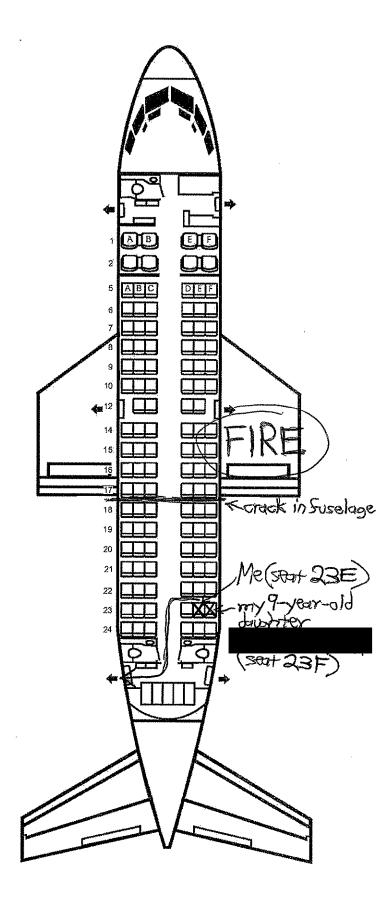
1. On the diagram to the right, please draw an "X" on your seat, and then draw a line from the "X" that shows the path and exit you used to evacuate the airplane.

Example:  $X \longrightarrow$ 

2. I was seated in seat 23E

Example: 14D

Thank you for taking the time to complete the questionnaire. If you have any questions or comments, please call 202-314-6363.



## NATIONAL TRANSPORTATION SAFETY BOARD Washington D.C. 20594

# PASSENGER QUESTIONNAIRE

The mission of the National Transportation Safety Board is to prevent accidents and save lives in transportation. We are tasked with investigating transportation accidents and incidents, determining the probable cause, and making recommendations to prevent them from happening again. Passengers provide valuable information to our investigations; however, it is often impossible to individually interview each passenger from a particular flight. Therefore, this form has been developed to obtain important safety information from passengers in all types of incidents and accidents. You may discover that some of the questions are not applicable to the event you experienced. The form should require approximately 20 minutes of your time to complete. If you should have any questions about any aspects of this questionnaire or its use please feel free to contact Mark George at 202-314-6363. Thank you for your assistance in this investigation.

| 9. Why did you not read the safety card?   Read it before   |
|---|
| 10. Did the safety card information help you in the evacuation?  Yes No  Explain:   |
| 11. What changes would you recommend to improve the safety instructions? (Either the presentation or safety card)  have exit deagrams in front of each sent showing where  Clesest exit is                          |
| Emergency Exits  12. When did you look for the emergency exit(s) closest to your seat?  During boarding During the pre-flight briefing After the preflight briefing but before the evacuation During the evacuation |
| 13. Where did you look for an exit? (Check all that apply)  In front of me Behind me Left of me Right of me   |
| 14. Prior to the evacuation did you count the number of rows from your seat to an emergency exit?  Yes No   |
| 15. Were you seated in an emergency exit row?  Yes No If no skip to item 19   |
| 16. Did you receive any pre-flight instructions on your responsibilities in case of an evacuation?  Yes No  |
| 17. Did you receive a personal briefing by a flight attendant on your emergency exit responsibilities?  Yes No  |
| 18. Did you read the instructions on operating the exit?  Yes No  |
| 19. Did you open an exit yourself?  Yes No If no, skip to item 24   |
| 20. What caused you to open the exit?  Flight attendant P.A. announcement Personal assessment Other   |
| 21. Did you have any difficulties opening the exit?  Yes No Explain:  |
| 22. Did you use this exit?  Yes No  |
| 23. Did you open the exit while the aircraft was moving?  Yes No  |
| 24. When did you decide which exit to use?  Before the evacuation order was given As I left my seat As I traveled down the aisle  Other   |

| 25. For what reasons did you choose this exit? (Check all that apply)  I was called to the exit I was directed by cabin staff I that was the only available exit  The other exit was blocked I followed other passengers I was the closest exit  Other Section                  |
|---|
| 26. Were you directed away from a specific exit?  Yes No  |
| 27. Were you directed toward a specific exit?  Yes No   |
| 28. Did you follow these directions?  Yes No  |
| 29. Did you pass a usable exit at the direction of a flight attendant?  Yes No  |
| 30. Did you select an exit and then change your mind?  Yes XNo  If yes, explain   |
|   |
| 31. If you used an over-wing exit, how did you get off the wing?  Inflatable slide Slid down back of wing Jumped off front of wing Not Applicable Other   |
| 32. If you used an over-wing exit, did you place the exit door inside the aircraft?  Yes No Not Applicable  |
| 33. If you used an over-wing exit, did you see any arrows indicating direction to get off the wing?  Yes No Not Applicable  |
| Carry-on Baggage  |
| 34. Did you have carry-on baggage (count purse, computers, backpack etc. each as one item)?  No one bag 2 bags 3 bags more than 3 bags  |
| 35. Did you have to gate check a bag you were planning to carry on?  Yes No   |
| 36. Where did you store your:  Purse: Under seat Overhead bin Closet Other  Briefcase: Under seat Overhead bin Closet Other  Computer: Under seat Overhead bin Closet Other  Suitcase 1: Under seat Overhead bin Closet Other  Suitcase 2: Under seat Overhead bin Closet Other |
| 37. Did you attempt to take any carry-on items with you during the evacuation?  Yes No  |
| If no skip to item 42   |
| 38. What items did you need to take?  Medicines Money/wallet/credit cards Car/House key Clothes Camera Computer  Job related items Sentimental items Other  |
|   |

| 39. Where were the items stored?  Under seat Overhead bin Other   |
|---|
| 40. What happened to any carry-on bags you took with you during the evacuation?  Taken by flight attendant Placed in a seat Returned to overhead bin  Dropped to floor Carried down slide/out wing Other  |
| 41. Did other passengers attempt to take carry-on items with themselves?  Yes No  |
| 42./Did passengers retrieving carry-on luggage slow the evacuation?  Yes No   |
| 43. Did passengers argue with flight attendants over retrieving carry-on luggage during the evacuation?  Yes No wgure   |
| Emergency Slides 300 499  |
| 44. Did you use an evacuation slide?  Yes No If No, skip to item 52  Hight attendants  A the  |
| 44. Did you use an evacuation slide?  Yes No If No, skip to item 52  Hight attendants by inflating the standard at the doorway giving directions? Shelle in the back even than the back even the low inflating the standard at the doorway giving directions?  Yes No If no skip to item 49 |
| 46. Did you hesitate before getting on slide?  Yes No If no skip to item 49   |
| 47. Why did you hesitate? (Check all that apply)  Did not know what to do Concerned about injury Concerned about landing on another person Concerned slide might deflate Concerned about going over side of slide Afraid of heights Slide looked too steep Other                            |
| 48. How did you get on the slide?  Jumped Sat down then slid Was pushed by another person   |
| 49. What happened at the bottom of the slide? (Check all that apply)  Landed on feet Landed on feet and tumbled over Landed on backside Landed on another passenger  Another passenger landed on me Someone caught me Other   |
| 50. Did anyone give you instructions at the bottom of the slide?  Yes No  |
| 51. If yes, who gave you instructions?  Crewmember Fire fighter Another passenger Other   |
| Passenger Behavior  |
| 52. Did you experience any delay in getting into the aisle?  Yes X No  If yes, describe   |
|   |
| 53./Did you bump your head on the overhead bins?  Yes \[ \] No  |
| If yes, how did this affect your ability to evacuate the aircraft?  |
| they were falling on me   |

| 54. Did you climb over any seats during the evacuation?  Yes No   |  |
|---|--|
| 55. Did you see anyone climb over the seats?  Yes No  |  |
| 56. Did you see any passengers pushing other passengers?  Yes No  |  |
| 57. Did you, get pushed?  Yes No  |  |
| 58. Did you push anyone?  Yes No  |  |
| 59. Were there any disputes among passengers during the evacuation?  Yes No Don't know > F W 187  | the back                                       |
| 60. Did you have to wait behind slow moving passengers (i.e. was the passenger to the exit)?  Yes  No   | er in front of you moving slower than the line |
| If yes, explain why they were moving slowly.  |  |
|   |  |
| 61. Did you consider another exit because of slow moving lines?  Yes No   |  |
| 62. Were you traveling with anyone?  Yes No If no skip to item 67   |  |
| 63. With whom were you traveling? (Check all that apply)  Spouse Baby (Under 2 yrs.) Young child (2-10 yr.) Cowor   | ker Friend Other                               |
| 64. If you were traveling with a child, were you using a child safety seat?  Yes No   |  |
| 65. Were you seated with your companion(s)?  Yes No   | •  |
| 66. Did you evacuate with your traveling companion(s)?  Yes No  |  |
| 67. What proportion of your evacuation was spent on: (Please indicate what p spent on the following activities: The total should add to 100%)   | ercent of your time during the evacuation was  |
| + 5 Moving from seat row into aisle + Coordinating with traveling companions  |  |
| + C Retrieving carry-on luggage + S Moving up/down aisle + S Moving from aisle to exit  | Ca   |
| + 750 Opening exit (Zero if exit already open) + 5 Moving through exit + 5 Getting off wing (Zero if you did not use a wing exit)   | on thight attendents I                         |
| + S Moving from aisle to exit + 750 Opening exit (Zero if exit already open) + S Moving through exit + O Getting off wing (Zero if you did not use a wing exit) = 100 % Total evacuation time | nch esist twee                                 |
|   |  |

| 68. Did any of the following slow your movement during the evacuation? (Check all that apply)  Seat tray Seatback in front of you Galley Bulkhead (Walls dividing cabin into sections)  Flight attendant seats Galley items (Soda cans, carts) Luggage fallen from overhead bins  Luggage passengers tried to take off plane Footrest Child Safety Seat Shoes Blankets  Headsets Broken cabin interior Overhead bins Curtains  Other |  |  |
|--|--|--|
| 69. Other passengers in general were cooperative during the evacuation.  Strongly Disagree Disagree Agree Strongly Agree   |  |  |
| 70. My physical size assisted me in the evacuation.  Strongly Disagree Disagree Neutral Agree Strongly Agree   |  |  |
| 71. My physical condition assisted me in the evacuation.  Strongly Disagree Disagree Neutral Agree Strongly Agree  |  |  |
| 72. My age assisted me in the evacuation.  Strongly Disagree   |  |  |
| Seat Belt Usage  73. Was your seat belt fastened prior to the evacuation?  Yes, Very Tight Yes, Moderately Tight Yes, Loose No Can't recall  |  |  |
| 74. Did you have any difficulties unfastening your seat belt?  Yes No  |  |  |
| 75. Did unfastening your seat belt slow down your evacuation of the aircraft?  Yes No Seatbelt was not buckled   |  |  |
| Environment  76. Was there smoke in the cabin?  Yes No If no skip to question 79   |  |  |
| 77. What was the intensity of the smoke?  Light Medium Heavy   |  |  |
| 78. Were persons crawling or bent over to get below the smoke layer?  Yes No   |  |  |
| 79. Did you notice the lights marking the exits?  Yes No   |  |  |
| 80. What was the position of the aircraft?  Upright Inverted On its side Steep incline/decline   |  |  |
| Communication  81. Who first informed you an evacuation was necessary)   |  |  |
| Pilot Flight Attendant Other Passenger Personal Decision  82/ At the time, did you know why an evacuation was necessary?   |  |  |
| Yes No   |  |  |
| 83. Did the flight attendants give you any instructions just prior to the evacuation?  Yes No Not enough time  |  |  |
| 84. Did the flight attendants go through the cabin prior to landing to prepare for the evacuation?  Yes No Not enough time   |  |  |

| 85. Did you hear the flight attendants giving evacuation instructions during the evacuation?  Heard every word Some words difficult to hear Most words difficult to hear   |
|--|
| 86. Did you understand the flight attendants' instructions?  Yes No  |
| 87. Did you/remove your shoes during the evacuation?  Yes No If no skip to item 89   |
| 88. Why did you remove your shoes?  Flight attendant instructions I thought I had to Saw others removing shoes Other   |
| 89. How did the crew aid in your evacuation? (Check all that apply)  No aid Indicated the exits in use Shouted instructions Directed passengers out exits  Assisted passengers from seat to aircraft exits Opening exits Other                     |
| 90. Did the crew assign you any duties (e.g., assist at the bottom of the slide)?  Yes No  If yes, what were you asked to do and did you do the task.  |
|  |
| Injury  91, Did you sustain any injuries prior to the evacuation?  |
| If yes No  If yes, describe the injuries, how they occurred and the effect they had on your evacuation  depas falling an head a small basise  Miner supposed.  |
| 92. Did you sustain any injuries during the evacuation?  Yes No  If yes, describe the injuries, how they occurred and the effect they had on your evacuation   |
| 93. Did you sustain any injuries after the evacuation?  Yes No to problem of 150 7.  If yes, describe the injuries, how they occurred and the effect they had on your evacuation   |
|  |
| 94. Describe the location of injuries suffered?  Wrist Ankle Leg Arm Back Face Head Other  |
| 95. Description of injuries suffered? (Check all that apply)  Sprain Fracture Concussion Broken Back Dislocation Strain  Burn Abrasions (Lacerations & Bruises) Smoke inhalation  Other  |
| Post Evacuation Events   |
| 96. What did you do once you exited the plane?  I ran away from the airplane I waited for friends/family to exit I was assisted away from the plane  I assisted other passengers in their evacuation I waited near plane for help to arrive  Other |

| 97. Did yoy notice any exterior aircraft lights illuminated?  Yes No   |
|--|
| 98. Were crewmembers or rescue personnel directing passengers on where to gather? Yes \sum No  |
| 99. Did all passengers meet at an area away from the airplane?  No, passengers were scattered No, the passengers gathered at airplane  No, only a few passengers were grouped away from aircraft Yes, passengers met away from the aircraft  |
| 100. How did you leave the site of the evacuation?  Walked to terminal Bussed to terminal Ambulance to hospital Other  |
| Your Location  |
| The attached diagram on the last page shows the floor plan of the aircraft.  The doors and exits are indicated by large arrows.  |
| 101. Your Seat Number dont remember  |
| Please indicate the following locations on the diagram. If you know your exact seat position, place an "X" on that seat. If you are NOT SURE of your seat, place a question mark on that seat. Position of other known passengers (by name or description). Show your route of escape (draw line from your seat to exit used). Indicate the empty seats in your vicinity by placing "E" on that seat. Use this floor diagram for any other information you consider important such as location of fire in the cabin, breaks or holes in the fuselage or cabin wall, etc. |
| Personal Information   |
| 102.Have you ever had to evacuate an aircraft before?  Yes No  |
| 103.Age <u>Z/</u>  |
| 104.Height   |
| 105.Weight   |
| 106. Gender Male Female  |
| 107.Do you wear corrective lenses?  X Yes \( \sum \) No  |
| 108. Were you wearing your corrective lenses during this flight?  Yes No   |
| 109.Did you lose your corrective lenses during the event that caused the evacuation?  Yes No   |
| 110.Had you consumed any alcohol in the 8 hours prior the evacuation?  Yes No  |
| 111.Prior to departure, was your ability to evacuate affected by any of the following:  Vision Hearing Age Injury Recent surgery Cane  Other   |

| 112.How often do you travel by air?  First flight Less than 1 flight per year 1 to 2 flights per year 3 to 6 flights per year  More than 6 flights per year  |  |  |  |
|--|--|--|--|
| 113. Aviation Experience  Commercial Pilot Private Pilot Flight Attendant Aviation Mechanic  Other None  |  |  |  |
| Final Thoughts   |  |  |  |
| Thank you for completing the above items. The Safety Board welcomes any comments on what was helpful during the evacuation and what improvements or changes to the design and operation of safety equipment you might suggest. Feel free to discuss items such as the equipment used, instructions given, crew, passengers or any other area you think is important. Use additional paper if needed.   |  |  |  |
| AN SERVE STANDE  |  |  |  |
| made Charles   |  |  |  |
| The state of the s |  |  |  |
| Attendants should open exits scoper,   |  |  |  |
|  |  |  |  |
| Some a poped on wings - maybe that make them stightly  |  |  |  |
| raugher - at least in exactation spot  |  |  |  |
|  |  |  |  |
|  |  |  |  |
|  |  |  |  |
|  |  |  |  |
|  |  |  |  |
|  |  |  |  |
|  |  |  |  |
|  |  |  |  |
|  |  |  |  |
|  |  |  |  |
|  |  |  |  |
|  |  |  |  |
|  |  |  |  |
|  |  |  |  |
|  |  |  |  |
|  |  |  |  |
|  |  |  |  |
|  |  |  |  |

Continental Airlines
Flight 1404
Denver International Airport,
Denver, CO
December 20, 2008
Boeing 737-500

## Directions:

The diagram to the right shows all the passenger seats on the airplane. The top of the diagram is the front of the airplane. The arrows represent emergency exits. Please complete items 1, and 2, below:

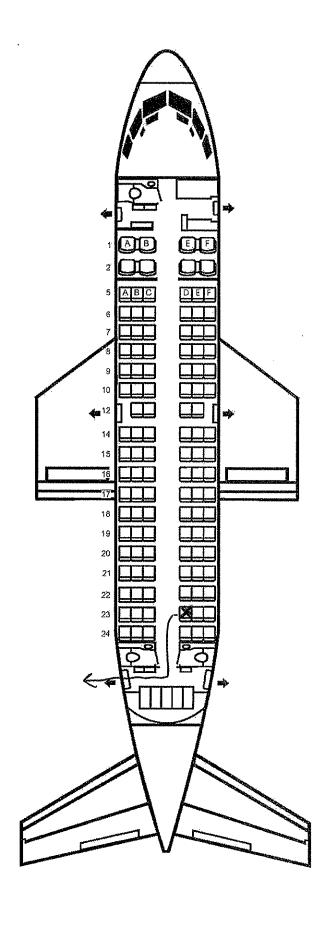
1. On the diagram to the right, please draw an "X" on your seat, and then draw a line from the "X" that shows the path and exit you used to evacuate the airplane.

Example: X —

2. I was seated in seat

Example: 14D

Thank you for taking the time to complete the questionnaire. If you have any questions or comments, please call 202-314-6363.



## NATIONAL TRANSPORTATION SAFETY BOARD Washington D.C. 20594

## PASSENGER QUESTIONNAIRE

The mission of the National Transportation Safety Board is to prevent accidents and save lives in transportation. We are tasked with investigating transportation accidents and incidents, determining the probable cause, and making recommendations to prevent them from happening again. Passengers provide valuable information to our investigations; however, it is often impossible to individually interview each passenger from a particular flight. Therefore, this form has been developed to obtain important safety information from passengers in all types of incidents and accidents. You may discover that some of the questions are not applicable to the event you experienced. The form should require approximately 20 minutes of your time to complete. If you should have any questions about any aspects of this questionnaire or its use please feel free to contact Mark George at 202-314-6363. Thank you for your assistance in this investigation.

| George at 202-314-6363. Thank you for your assistance in this investigation.  |
|---|
| Safety Briefing   |
| 1. How were the preflight safety instructions presented? (Check all that apply)  [ Flight Attendant  Video  Audio   |
| 2. How much of the preflight Safety Presentation did you watch?  All 75% 50% 25% None  (If All go to question 4)  |
| 3. Indicate why you did not watch the whole presentation (check all that apply).  Seen it before  Obstructed view  Distracted by child  Distracted by other person  It's basic knowledge  Listening to music/audio tapes  Reading  Sleeping  Too long  Other  |
| 4. How well could you hear the presentation? Wount listening  [] Heard every word [] Some words difficult to hear [] Most words difficult to hear   |
| 5. Is English your primary language?  ☐ Yes ☐ No  |
| 6. Did the pre-flight safety presentation help during the evacuation?  Yes No  Explain: It could have helps of the consequency exist prophe, but  there weren't many choices to make from my seaff.  Tut got out of the door as fast as possible. Thought The  head the safety talk so many times that I had a sense  of what was happening, etc. |
| 7. Was the pre-flight briefing presented in a manner that indicated the importance of listening to the briefing?    Yes   No   No   Low   remember.    Explain:   |
| 8. When did you read the safety instruction card in the seatback in front of you?  Prior to flight During pre-flight briefing In-flight Did not read  If you read the safety card skip to item 10   |
|   |

| 9. Why did you not read the safety card?  Read it before Could not find Was not there Could not understand  Not important Other   |
|---|
| 10. Did the safety card information help you in the evacuation?  Yes No Explain:  |
| 11. What changes would you recommend to improve the safety instructions? (Either the presentation or safety card)   |
|   |
| Emergency Exits  12. When did you look for the emergency exit(s) closest to your seat?  During boarding During the pre-flight briefing After the preflight briefing but before the evacuation During the evacuation |
| 13. Where did you look for an exit? (Check all that apply) we were in the last row - so it In front of me Behind me I Left of me Right of me was abvious.   |
| 14. Prior to the evacuation did you count the number of rows from your seat to an emergency exit?  Yes No   |
| 15. Were you seated in an emergency exit row?  Yes No If no skip to item 19   |
| 16. Did you receive any pre-flight instructions on your responsibilities in case of an evacuation?  Yes No  |
| 17. Did you receive a personal briefing by a flight attendant on your emergency exit responsibilities?  Yes No  |
| 18. Did you read the instructions on operating the exit?  Yes No  |
| 19. Did you open an exit yourself?  Yes No If no, skip to item 24   |
| 20. What caused you to open the exit?    Flight attendant   P.A. announcement   Personal assessment   Other   |
| 21. Did you have any difficulties opening the exit?  Yes No Explain:  |
|   |
| 22. Did you use this exit?  Yes No  |
| 23. Did you open the exit while the aircraft was moving?  Yes No  |
| 24. When did you decide which exit to use?  Before the evacuation order was given As I left my seat As I traveled down the aisle  Other   |

| 25. For what reasons did you choose this exit? (Check all that apply)  I was called to the exit I was directed by cabin staff I the other exit was blocked I followed other passengers I was the closest exit  Other  Other   |
|---|
| 26. Were you directed away from a specific exit?  Yes No  |
| 27. Were you directed toward a specific exit?  Yes No   |
| 28. Did you follow these directions?  Yes No No   |
| 29. Did you pass a usable exit at the direction of a flight attendant?  Yes No  |
| 30. Did you select an exit and then change your mind?  Yes No  If yes, explain  |
|   |
| 31. If you used an over-wing exit, how did you get off the wing?  Inflatable slide Slid down back of wing Jumped off front of wing Not Applicable  Other  |
| 32. If you used an over-wing exit, did you place the exit door inside the aircraft?  Yes No Not Applicable  |
| 33. If you used an over-wing exit, did you see any arrows indicating direction to get off the wing?  Yes No Not Applicable  |
| Carry-on Baggage  |
| 34. Did you have carry-on baggage (count purse, computers, backpack etc. each as one item)?  No X one bag 2 bags 3 bags more than 3 bags  |
| 35. Did you have to gate check a bag you were planning to carry on? Yes No  |
| 36. Where did you store your:  Purse:  Under seat  Overhead bin  Closet  Other  Briefcase:  Under seat  Overhead bin  Closet  Other  Computer:  Under seat  Overhead bin  Closet  Other  Suitcase 1:  Under seat  Overhead bin  Closet  Other  Suitcase 2:  Under seat  Overhead bin  Closet  Other |
| 37. Did you attempt to take any carry-on items with you during the evacuation?  Yes No Britty losted for pure/box at feet, it want there SAR SO I JUST got off. Months I See. of looking.  If no skip to item 42  |
| 38. What items did you need to take?  Medicines Money/wallet/credit cards Car/House key Clothes Camera Computer  Job related items Sentimental items Other phase  |
| You wouldn't believe how much stroff you weed is on you   |
| Carm-on! incredible   |

|  | -   |
|--|---|
| 39. Where were the items stored?  Under seat  Overhead bin  Closet  Other  |   |
| 40. What happened to any carry-on bags you took with you during the evacuation?  Taken by flight attendant Placed in a seat Returned to overhead bin  Dropped to floor Carried down slide/out wing Other  The end  |   |
| 41. Did other passengers attempt to take carry-on items with themselves?  Yes No   | A PARA CALL PRINCIPLE AND |
| 42. Did passengers retrieving carry-on luggage slow the evacuation?  Yes No the worm next to me kept looking furned over her often that the state of the second over the secon | -<br>-  |
| 43. Did passengers argue with flight attendants over retrieving carry-on luggage during the evacuation? telling was a record of the research o | 0 60 ;  |
| Emor Sent J. Carace  |   |
| 44. Did you use an evacuation slide?  Yes No If No, skip to item 52  |   |
| 45. Was a flight attendant at the doorway giving directions?  Yes No   | welling   |
| 46. Did you he sitate before getting on slide?  Yes \[ \begin{align*} \text{No} & If no skip to item 49} \]  Everyore Seemed to be veryore, so sended to be veryore.  | E.  |
| 45. Was a flight attendant at the doorway giving directions?    Yes  | December 1  |
| 48. How did you get on the slide?  Jumped Sat down then slid Was pushed by another person Stepped sorts H.   |   |
| 49. What happened at the bottom of the slide? (Check all that apply)  Landed on feet Landed on feet and tumbled over Landed on backside Landed on another passenger  Another passenger landed on me Someone caught me Other  |   |
| 50. Did anyone give you instructions at the bottom of the slide?  Yes No   |   |
| 51. If yes, who gave you instructions?  Crewmember Fire fighter Another passenger Other  |   |
| Passenger Behavior  52. Did you experience any delay in getting into the aisle?  |   |
| If yes, describe Woman next to me trying to find her purse.  | **************************************                        |
| 53. Did you bump your head on the overhead bins?  Yes No  If yes, how did this affect your ability to evacuate the aircraft?  but there was don't of other stoff harming down that  we had to avoid (he - corling thes.)   |   |
| me had to avoid (he - continent thes.)   |   |

|   | 54. Did you climb over any seats during the evacuation?  XYes \( \sum \text{No} \) Sidewards into the aisle - not over the back.   |
|---|--|
|   | 55. Did you see anyone climb over the seats?  Yes No   |
|   | 56. Did you see any passengers pushing other passengers?  Yes No   |
|   | 57. Did you get pushed?  Yes No  |
|   | 58. Did you push anyone?  ☐ Yes No   |
|   | 59. Were there any disputes among passengers during the evacuation?  Yes No Don't know   |
|   | 60. Did you have to wait behind slow moving passengers (i.e. was the passenger in front of you moving slower than the line to the exit)?  Yes No  If yes, explain why they were moving slowly.  Yet the passenger in front of you moving slower than the line to the exit)?  |
|   | 61. Did you consider another exit because of slow moving lines?  Yes No  |
| -                                       | 62. Were you traveling with anyone?  Yes No If no skip to item 67  |
|   | 63. With whom were you traveling? (Check all that apply) Spouse Baby (Under 2 yrs.) Young child (2-10 yr.) Coworker Friend Other   |
| ,                                       | 64. If you were traveling with a child, were you using a child safety seat?  Yes No  |
|   | 65. Were you seated with your companion(s)?  Yes \sum No   |
| *************************************** | 66. Did you evacuate with your traveling companion(s)?  Yes \[ \text{No be was about 10 that 50 people behind we!!}.\]   |
|   | 67. What proportion of your evacuation was spent on: (Please indicate what percent of your time during the evacuation was spent on the following activities: The total should add to 100%)  10 Getting out of your seat (including unfastening seat belt)  + 20 Moving from seat row into aislee  + 15 Coordinating with traveling companions  + Retrieving carry-on luggage  + 25 Moving up/down aisle  + 10 Moving from aisle to exit  + 0 Opening exit (Zero if exit already open)  + 10 Moving through exit  - 0 Getting off wing (Zero if you did not use a wing exit)  - 100 % Total evacuation time |
|   |  |

| 68. Did any of the following slow your movement during the evacuation? (Check all that apply)  Seat tray Seatback in front of you Galley Bulkhead (Walls dividing cabin into sections)  Flight attendant seats Galley items (Soda cans, carts) Luggage fallen from overhead bins  Luggage passengers tried to take off plane Footrest Child Safety Seat Shoes Blankets  Headsets Broken cabin interior Overhead bins Curtains  Other  |   |  |  |
|---|---|--|--|
| 69. Other passengers in general were cooperative during the evacuation.  Strongly Disagree Disagree Neutral Agree   | ngly Agree  |  |  |
|   | ngly Agree  |  |  |
| 71. My physical condition assisted me in the evacuation.  Strongly Disagree Disagree Neutral Agree  | ngly Agree hill really faith was able to get over the |  |  |
| 72. My age assisted me in the evacuation.  Strongly Disagree Disagree Neutral Agree Stro  | ngly Agree tue  |  |  |
| Seat Belt Usage  73. Was your seat belt fastened prior to the evacuation?  Yes, Very Tight Yes, Moderately Tight Yes, Loose No Can't recommendately Tight Yes, Loose No Can't recommendately Tight Yes, Loose No Yes, Loose No Can't recommendately Tight Yes, | call  |  |  |
| 74. Did you have any difficulties unfastening your seat belt?  Yes No   |   |  |  |
| 75. Did unfastening your seat belt slow down your evacuation of the aircraft?  Yes No Seatbelt was not buckled  |   |  |  |
| The Ten Ten Ten Ten Ten Ten Ten Ten Ten Te  |   |  |  |
| 77. What was the intensity of the smoke?  Light Medium Heavy  |   |  |  |
| 78. Were persons crawling or bent over to get below the smoke layer?  Yes No  |   |  |  |
| 79. Did you notice the lights marking the exits?  Yes No  |   |  |  |
| 80. What was the position of the aircraft?  Upright    Inverted    On its side    Steep incline/decline   |   |  |  |
| Communication  81. Who first informed you an evacuation was necessary?  ☐ Pilot ☐ Flight Attendant ☐ Other Passenger ☐ Personal Decision  | brainer.  |  |  |
| 82. At the time, did you know why an evacuation was necessary? Yes \[ \sum No \]  |   |  |  |
| 83. Did the flight attendants give you any instructions just prior to the evacuation?  Yes No Not enough time   |   |  |  |
| 84. Did the flight attendants go through the cabin prior to landing to prepare for the evac   | uation?   |  |  |

| 07 701 1 4 7014 4 1  | ~7   |
|--|--|
| 85. Did you hear the flight attendants giving evacuation instructions during the evacuation?  Heard every word Some words difficult to hear Most words difficult to hear Heard nothing   | ***************************************  |
| 86. Did you understand the flight attendants' instructions?  | ***************************************  |
| 87. Did you remove your shoes during the evacuation?  Yes No If no skip to item 89   |  |
| 88. Why did you remove your shoes?  Flight attendant instructions I thought I had to Saw others removing shoes Other   | ***************************************  |
| 89. How did the crew aid in your evacuation? (Check all that apply)  No aid Indicated the exits in use Shouted instructions  Assisted passengers from seat to aircraft exits Opening exits  Opening exits  That we could get to                  |  |
| 90. Did the crew assign you any duties (e.g., assist at the bottom of the slide)?  Yes No  If yes, what were you asked to do and did you do the task.  |  |
|  |  |
| Injury   |  |
| 91. Did you sustain any injuries prior to the evacuation?  Yes No  If yes, describe the injuries, how they occurred and the effect they had on your evacuation   | 27 m   |
|  |  |
| 92. Did you sustain any injuries during the evacuation?  Yes No  If yes, describe the injuries, how they occurred and the effect they had on your evacuation   | - ATTAINMENT TO THE TAXABLE PARTY TO THE TAXABLE PA |
|  |  |
| 93. Did you sustain any injuries after the evacuation?   |  |
| Yes No If yes, describe the injuries, how they occurred and the effect they had on your evacuation    O O O O O O O O O O O O O O O O O O  |  |
|  |  |
| 94. Describe the location of injuries suffered?  Wrist Ankle Leg Arm Back Face Head Other  | ***************************************  |
| 95. Description of injuries suffered? (Check all that apply)  Sprain Fracture Concussion Broken Back Dislocation Strain  Burn Abrasions (Lacerations & Bruises) Smoke inhalation  Other  |  |
| Post Evacuation Events   |  |
| 96. What did you do once you exited the plane?  I ran away from the airplane I waited for friends/family to exit I was assisted away from the plane I assisted other passengers in their evacuation I waited near plane for help to arrive Other |  |
|  |  |

| 97. Did you potice any exterior aircraft lights illuminated?  Yes No   |
|--|
| 98. Were crewmembers or rescue personnel directing passengers on where to gather?  Yes No  |
| 99. Did all passengers meet at an area away from the airplane?  No, passengers were scattered No, the passengers gathered at airplane  No, only a few passengers were grouped away from aircraft Yes, passengers met away from the aircraft  |
| 100. How did you leave the site of the evacuation?  Walked to terminal Bussed to terminal Ambulance to hospital Other  |
| Your Location  |
| The attached diagram on the last page shows the floor plan of the aircraft.  The doors and exits are indicated by large arrows.  |
| 101. Your Seat Number 24B  |
| Please indicate the following locations on the diagram.  If you know your exact seat position, place an "X" on that seat.  If you are NOT SURE of your seat, place a question mark on that seat.  Position of other known passengers (by name or description).  Show your route of escape (draw line from your seat to exit used).  Indicate the empty seats in your vicinity by placing "E" on that seat.  Use this floor diagram for any other information you consider important such as location of fire in the cabin, breaks or holes in the fuselage or cabin wall, etc. |
| Personal Information  102. Have you ever had to evacuate an aircraft before?   |
| Yes No   |
| 103.Age <u>3\</u>  |
| 104.Height <u>5'3"</u>   |
| 105.Weight   |
| 106.Gender  Male Female  |
| 107.Do you wear corrective lenses?  Yes No   |
| 108. Were you wearing your corrective lenses during this flight?  Yes No No  |
| 109.Did you lose your corrective lenses during the event that caused the evacuation?  Yes No No  |
| 110. Had you consumed any alcohol in the 8 hours prior the evacuation?  Yes No 1 gws & wire.   |
| 111. Prior to departure, was your ability to evacuate affected by any of the following:  Usion Hearing Age Injury Recent surgery Cane  Other   |

| 112. How often do you travel by air?  First flight Less than 1 flight per year 1 to 2 flights per year 3 to 6 flights per year  More than 6 flights per year   |
|--|
| 113. Aviation Experience Commercial Pilot Private Pilot Shight Attendant Aviation Mechanic Other None  |
| Final Thoughts   |
| Thank you for completing the above items. The Safety Board welcomes any comments on what was helpful during the evacuation and what improvements or changes to the design and operation of safety equipment you might suggest. Feel free to discuss items such as the equipment used, instructions given, crew, passengers or any other area you think is important. Use additional paper if needed. |
| Everything happened so fast, I'm not sure what could   |
| be done differently. Everyone was doing the best they  |
| could to get off the plane + help each other. The  |
| -Flight attendant helping / directing us off was also  |
| doing a great job - yelling to stay colm, trying to  |
| get the exit opered (by himself I think - and it.  |
| Seemed to be somewhat jammed - maybe only for  |
| a second?) Then holding ceiling up and trying to   |
| keep people maring terrough exit. Horritying   |
|  |
|  |
|  |
|  |
|  |
|  |
|  |
|  |
|  |
|  |
|  |
|  |
|  |
|  |
|  |

Continental Airlines
Flight 1404
Denver International Airport,
Denver, CO
December 20, 2008
Boeing 737-500

## Directions:

The diagram to the right shows all the passenger seats on the airplane. The top of the diagram is the front of the airplane. The arrows represent emergency exits. Please complete items 1. and 2. below:

1. On the diagram to the right, please draw an "X" on your seat, and then draw a line from the "X" that shows the path and exit you used to evacuate the airplane.

Example: X —

2. I was seated in seat 24B

Example: 14D

Thank you for taking the time to complete the questionnaire. If you have any questions or comments, please call 202-314-6363.

