Continental Airlines
Boeing 737-500
Denver International Airport
Denver, Colorado
December 20, 2008
DCA09MA021

### National Transportation Safety Board Washington, DC

**Survival Factors Group Chairman's Report** 

**Attachment 1 E** 

Passenger Questionnaires

Pages 241 - 300

# NATIONAL TRANSPORTATION SAFETY BOARD Washington D.C. 20594

## PASSENGER QUESTIONNAIRE

George at 202-314-0305. Thank you for your assistance in this investigation.
Safety Briefing
<ol> <li>How were the preflight safety instructions presented? (Check all that apply)</li> <li>Flight Attendant Video Audio</li> </ol>
2. How much of the preflight Safety Presentation did you watch?  ☐ All ☐ 75% 🛣 50% ☐ 25% ☐ None  (If All go to question 4)
3. Indicate why you did not watch the whole presentation (check all that apply).  Seen it before  Obstructed view Distracted by child  Distracted by other person  It's basic knowledge  Listening to music/audio tapes  Reading  Sleeping  Too long  Other
4. How well could you hear the presentation?  ☐ Heard every word Some words difficult to hear ☐ Most words difficult to hear
5. Is English your primary language?  [A] Yes  No
6. Did the pre-flight safety presentation help during the evacuation?  X Yes □ No  Explain:
7. Was the pre-flight briefing presented in a manner that indicated the importance of listening to the briefing?  X Yes □ No Explain:
8. When did you read the safety instruction card in the seatback in front of you?  Prior to flight During pre-flight briefing In-flight Did not read  If you read the safety card skip to item 10

9. Why did you not read the safety card?    M   Read it before
10. Did the safety card information help you in the evacuation?  Yes No Explain:
11. What changes would you recommend to improve the safety instructions? (Either the presentation or safety card)
Emergency Exits  12. When did you look for the emergency exit(s) closest to your seat?  During boarding During the pre-flight briefing After the preflight briefing but before the evacuation During the evacuation
13. Where did you look for an exit? (Check all that apply)  In front of me Behind me Left of me Right of me
14. Prior to the evacuation did you count the number of rows from your seat to an emergency exit?  Yes No
15. Were you seated in an emergency exit row?  Yes No If no skip to item 19
Yes No
17. Did you receive a personal briefing by a flight attendant on your emergency exit responsibilities?  Yes No No No 18. Did you read the instructions on operating the exit?
Yes No WA A  19. Did you open an exit yourself?
Yes No If no, skip to item 24  20. What caused you to open the exit?
Flight attendant P.A. announcement Personal assessment Other  21. Did you have any difficulties opening the exit?
Yes No Explain:
22. Did you use this exit?  Yes No
23. Did you open the exit while the aircraft was moving?  Yes No
24. When did you decide which exit to use?  Before the evacuation order was given As I left my seat As I traveled down the aisle  Other

25. For what reasons did you choose this exit? (Check all that apply)  I was called to the exit  I was directed by cabin staff  It was the only available exit  The other exit was blocked  I followed other passengers  It was the closest exit  Other
26. Were you directed away from a specific exit? Yes \[ \] No
27. Were you directed toward a specific exit?  Yes No
28. Did you follow these directions?  Yes \sum No
29. Did you pass a usable exit at the direction of a flight attendant?  Yes No
30. Did you select an exit and then change your mind?  Yes No  If yes, explain
31. If you used an over-wing exit, how did you get off the wing?  Inflatable slide Slid down back of wing Jumped off front of wing Not Applicable  Other
32. If you used an over-wing exit, did you place the exit door inside the aircraft?  Yes No Not Applicable
33. If you used an over-wing exit, did you see any arrows indicating direction to get off the wing?  Yes No No Applicable
Carry-on Baggage
34. Did you have carry-on baggage (count purse, computers, backpack etc. each as one item)?  No one bag 2 bags 3 bags more than 3 bags  When the smoulder tole
35. Did you have to gate check a bag you were planning to carry on?  Yes No
36. Where did you store your:  Purse:  Under seat  Overhead bin  Closet  Other  Briefcase:  Under seat  Overhead bin  Closet  Other  Computer:  Under seat  Overhead bin  Closet  Other  Suitcase 1:  Under seat  Overhead bin  Closet  Other  Suitcase 2:  Under seat  Overhead bin  Closet  Other
37. Did you attempt to take any carry-on items with you during the evacuation? Yes \sum No
If no skip to item 42
38. What items did you need to take?  Medicines Money/wallet/credit cards Car/House key Clothes Camera Computer  Job related items Sentimental items Other

39. Where were the items stored?  Under seat Overhead bin Closet Other	The aisk was blocked + no one would let us out -
40. What happened to any carry-on bags you took with you during the evacuation?  Taken by flight attendant Placed in a seat Returned to overhead bin  Dropped to floor Carried down slide/out wing Other	grap my purse In order to
41. Did other passengers attempt to take carry-on items with themselves?  Yes No I don't KNOW	gins.
42. Did passengers retrieving carry-on luggage slow the evacuation?  Yes No I dowl Liveur	
43. Did passengers argue with flight attendants over retrieving carry-on luggage during Yes No I down Whow	g the evacuation?
Emergency Slides  44. Did you use an evacuation slide?  Yes No If No, skip to item 52	
45. Was a flight attendant at the doorway giving directions?  Yes \sum No	
46. Did you hesitate before getting on slide?  ▼ Yes No If no skip to item 49	
47. Why did you hesitate? (Check all that apply)  Did not know what to do Concerned about injury Concerned about land Concerned slide might deflate Concerned about going over side of slide.  Slide looked too steep Other My 4 w od daughter didn't we may be arm the 4 yrold at 48. How did you get on the slide?  Jumped Sat down then slid Was pushed by another person	A facial of boings
49. What happened at the bottom of the slide? (Check all that apply)  Landed on feet Landed on feet and tumbled over Landed on backside  Another passenger landed on me Someone caught me Other We go  50. Did anyone give you instructions at the bottom of the slide?  Yes No	Landed on another passenger  + abouth 43 way down +  - the side of the stide
51. If yes, who gave you instructions?  Crewmember Fire fighter Another passenger Other	
Passenger Behavior  52. Did you experience any delay in getting into the aisle?  All Yes \( \sum \) No  If yes, describe \( \sum \) Alse was your facted and no one wor	ud let us out
53. Did you bump your head on the overhead bins?  Yes No  If yes, how did this affect your ability to evacuate the aircraft?	

1	54. Did you climb over any seats during the evacuation?  Yes No
	55. Did you see anyone climb over the seats?  Yes No
	56. Did you see any passengers pushing other passengers?  Yes No
3	57. Did you get pushed?  Yes No
	58. Did you push anyone?  Yes No
	59. Were there any disputes among passengers during the evacuation?  Yes No Don't know
	60. Did you have to wait behind slow moving passengers (i.e. was the passenger in front of you moving slower than the line to the exit)?
	Yes No If yes, explain why they were moving slowly.
	61. Did you consider another exit because of slow moving lines?  Yes No
	62. Were you traveling with anyone? Yes No If no skip to item 67
	63. With whom were you traveling? (Check all that apply)  Spouse Baby (Under 2 yrs.) Young child (2-10 yr.) Coworker Friend Other
	64. If you were traveling with a child, were you using a child safety seat?  Yes No
	65. Were you seated with your companion(s)?  Yes \sum No
	66. Did you evacuate with your traveling companion(s)?  Yes No
	67. What proportion of your evacuation was spent on: (Please indicate what percent of your time during the evacuation was spent on the following activities: The total should add to 100%)  Getting out of your seat (including unfastening seat belt)
	10 Getting out of your seat (including unfastening seat belt)   + 59 Moving from seat row into aisle   + 10 Coordinating with traveling companions
	+  Retrieving carry-on luggage +  Moving up/down aisle
	+ 10 Moving from aisle to exit + D Opening exit (Zero if exit already open)
	+ 10   Moving through exit   + 0   Getting off wing (Zero if you did not use a wing exit)   = 100 %   Total evacuation time
	100 /V Total Orthodakon thin

68. Did any of the following slow your movement during the evacuation? (Check all that apply)	
Seat tray Seatback in front of you Galley Bulkhead (Walls dividing cabin into sections)  Flight attendant seats Galley items (Soda cans, carts) Luggage fallen from overhead bins  Luggage passengers tried to take off plane Footrest Child Safety Seat Shoes Blankets  Headsets Broken cabin interior Overhead bins Curtains	
69. Other passengers in general were cooperative during the evacuation.  Strongly Disagree Disagree Neutral Agree Strongly Agree	
70. My physical size assisted me in the evacuation.  Strongly Disagree Disagree Neutral Agree Strongly Agree	
71. My physical condition assisted me in the evacuation.  Strongly Disagree Disagree Neutral Agree Strongly Agree	
72. My age assisted me in the evacuation.  Strongly Disagree Disagree Neutral Agree Strongly Agree	
Seat Belt Usage	
73. Was your seat belt fastened prior to the evacuation? Yes, Very Tight Yes, Moderately Tight Yes, Loose No Can't recall	
74. Did you have any difficulties unfastening your seat belt?  Yes No	
75. Did unfastening your seat belt slow down your evacuation of the aircraft?  Yes No Seatbelt was not buckled	
Environment	
76. Was there smoke in the cabin? Yes \[ \int \text{No If no skip to question 79} \]	
76. Was there smoke in the cabin?	
76. Was there smoke in the cabin? Yes No If no skip to question 79  77. What was the intensity of the smoke?	
76, Was there smoke in the cabin? Yes \( \sum \text{No} \) No If no skip to question 79  77. What was the intensity of the smoke? \( \sum \text{Light} \) Medium \( \sum \text{Heavy} \)  78. Were persons crawling or bent over to get below the smoke layer? \( \sum \text{Yes} \) No	ng
76. Was there smoke in the cabin?  Yes \[ \] No \[ \] If no skip to question 79  77. What was the intensity of the smoke?  \[ \] Light \[ \] Medium \[ \] Heavy  78. Were persons crawling or bent over to get below the smoke layer?  \[ \] Yes \[ \] No  79. Did you notice the lights marking the exits?	ng
76., Was there smoke in the cabin? Yes No If no skip to question 79  77. What was the intensity of the smoke? Light Medium Heavy  78. Were persons crawling or bent over to get below the smoke layer? Yes No  79. Did you notice the lights marking the exits? Yes No I really don't recall, the glow of the fire was the most illumination.  80. What was the position of the aircraft?	ng
76. Was there smoke in the cabin?  Yes No If no skip to question 79  77. What was the intensity of the smoke?  Light Medium Heavy  78. Were persons crawling or bent over to get below the smoke layer?  Yes No  Polly don't reall, the glow of the fire was the most illumination.  80. What was the position of the aircraft?  Upright Inverted On its side Steep incline/decline	ng
76. Was there smoke in the cabin?  Yes No If no skip to question 79  77. What was the intensity of the smoke?  Light Medium Heavy  78. Were persons crawling or bent over to get below the smoke layer?  Yes No  79. Did you notice the lights marking the exits?  Yes No I really don't reall, the glow of the fire was the most illumination.  80. What was the position of the aircraft?  Upright Inverted On its side Steep incline/decline  **Communication**  **Communication**  81. Who first informed you an evacuation was necessary?	ng
76. Was there smoke in the cabin?  Yes No If no skip to question 79  77. What was the intensity of the smoke?  Light Medium Heavy  78. Were persons crawling or bent over to get below the smoke layer?  Yes No  79. Did you notice the lights marking the exits?  Yes No Yeally don't reall, the glow of the fire was the most illuminate.  80. What was the position of the aircraft?  Upright Inverted On its side Steep incline/decline  **Communication**  81. Who first informed you an evacuation was necessary?  Pilot Flight Attendant Other Passenger Personal Decision  82. At the time, did you know why an evacuation was necessary?	ng

85. Did you hear the flight attendants giving evacuation instructions during the evacuation?  Heard every word Some words difficult to hear Most words difficult to hear Heard nothing
86. Did you understand the flight attendants' instructions?  Yes No
87. Did you remove your shoes during the evacuation? They Came Offas I was runving.  Yes No If no skip to item 89
88. Why did you remove your shoes?  [ Flight attendant instructions
89. How did the crew aid in your evacuation? (Check all that apply)  No aid Indicated the exits in use Shouted instructions  Assisted passengers from seat to aircraft exits Opening exits  Other
90. Did the crew assign you any duties (e.g., assist at the bottom of the slide)?  Yes No  If yes, what were you asked to do and did you do the task.
Injury
91. Did you sustain any injuries <b>prior to</b> the evacuation?  Yes No  If yes, describe the injuries, how they occurred and the effect they had on your evacuation
92. Did you sustain any injuries during the evacuation?  Yes No  If yes, describe the injuries, how they occurred and the effect they had on your evacuation  Any later, + for L weeks following, 30re lower back/ tailbane
93. Did you sustain any injuries after the evacuation?  Yes No
If yes, describe the injuries, how they occurred and the effect they had on your evacuation  10st Lost sinces while ofting off plane, now through snow in socks,  My abstor confirmed I got Prost bite on my feet.
94. Describe the location of injuries suffered?  Wrist Ankle Leg Arm Back Face Head Other
95. Description of injuries suffered? (Check all that apply)  Sprain Fracture Concussion Broken Back Dislocation Strain  Burn Abrasions (Lacerations & Bruises) Smoke inhalation  Other
Post Evacuation Events  96. What did you do once you exited the plane?
X   I ran away from the airplane   I waited for friends/family to exit   I was assisted away from the plane   I assisted other passengers in their evacuation   I waited near plane for help to arrive   Other

97. Did you notice any exterior aircraft lights illuminated?  Yes XNo Just the fire
98. Were crewmembers or rescue personnel directing passengers on where to gather?  Yes X No
99. Did all passengers meet at an area away from the airplane?  No, passengers were scattered No, the passengers gathered at airplane  No, only a few passengers were grouped away from aircraft Yes, passengers met away from the aircraft
100. How did you leave the site of the evacuation?  Walked to terminal Bussed to terminal Ambulance to hospital Other
Your Location
The attached diagram on the last page shows the floor plan of the aircraft.  The doors and exits are indicated by large arrows.
101. Your Seat Number 20 A (My 4 yr old, Lawren, was in 20B)
Please indicate the following locations on the diagram.  If you know your exact seat position, place an "X" on that seat.  If you are NOT SURE of your seat, place a question mark on that seat.  Position of other known passengers (by name or description).  Show your route of escape (draw line from your seat to exit used).  Indicate the empty seats in your vicinity by placing "E" on that seat.  Use this floor diagram for any other information you consider important such as location of fire in the cabin, breaks or holes in the fuselage or cabin wall, etc.
Personal Information
102. Have you ever had to evacuate an aircraft before?  Yes No
103.Age <u>57</u>
104.Height <u>5 '2''</u>
105.Weight 105.Weight
106.Gender Male Female
107.Do you wear corrective lenses?  Yes No
108. Were you wearing your corrective lenses during this flight?  Yes No
109.Did you lose your corrective lenses during the event that caused the evacuation?  Yes No NA
110.Had you consumed any alcohol in the 8 hours prior the evacuation?  Yes No
111.Prior to departure, was your ability to evacuate affected by any of the following:  Vision Hearing Age Injury Recent surgery Cane  Other

112. How often do you travel by air?  First flight Less than 1 flight per year 1 to 2 flights per year 3 to 6 flights per year  More than 6 flights per year
113. Aviation Experience  Commercial Pilot Private Pilot Aviation Mechanic  Other None
Final Thoughts
Thank you for completing the above items. The Safety Board welcomes any comments on what was helpful during the evacuation and what improvements or changes to the design and operation of safety equipment you might suggest. Feel free to discuss items such as the equipment used, instructions given, crew, passengers or any other area you think is important. Use additional paper if needed.
Mean se attable

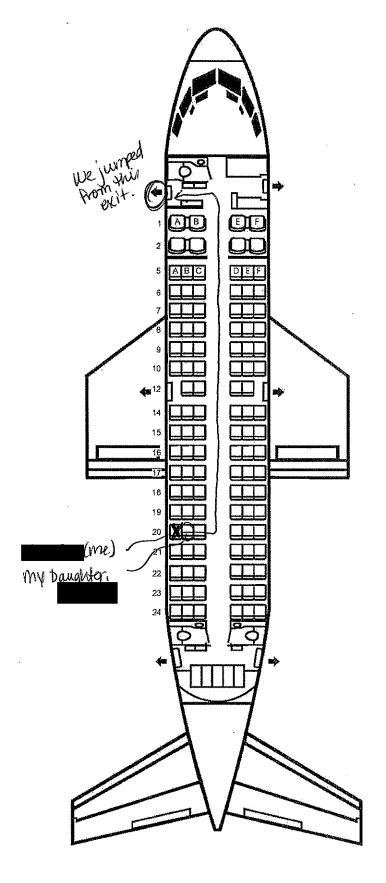
### Directions:

The diagram to the right shows all the passenger seats on the airplane. The top of the diagram is the front of the airplane. The arrows represent emergency exits. Please complete items 1. and 2. below:

1. On the diagram to the right, please draw an "X" on your seat, and then draw a line from the "X" that shows the path and exit you used to evacuate the airplane.

Example: X —

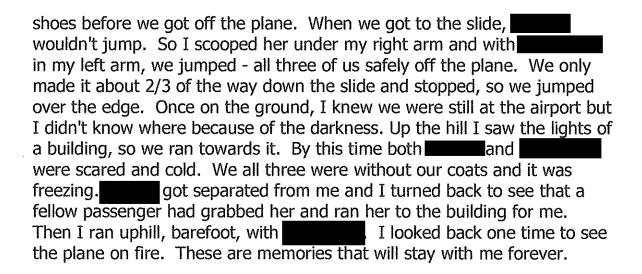
Example: 14D



On December 20, 2008, my two daughters ( 4 yrs old and 7 mos) and I boarded Flight 1404. We settled into our seats: Row 20 A &B. The flight attendants gave the safety presentation as I fed her dinner – my hope at that point was that she would sleep through the flight. Once she was fed, I occupied my 4 yr old with her stuffed bunny and her Leapster game. We began our taxi to the runway.

The plane was accelerating and seemed to be about to make its ascent when suddenly something didn't feel right and I knew instantly that we would not be going to Houston. In the moment - this is what I remember.

The plane turned sharply to the right then jerked back to the left. I thought to myself, "They don't usually make their turns until we are already in the air?" I held are a little tighter. Our ride became very bumpy. Then I saw what I thought was smoke outside my window and my heart sank. I held both my girls a little tighter. Then the ceiling tiles began to disintegrate, falling and hitting on the head. Still, I held on a little tighter. As we bumped and were thrown about for what seemed like forever, all I remember is ......................'s body bouncing before my eyes. The brief seconds that I could look around, I saw adult passengers bounced around like rag dolls. I am so thankful that for the first time, let me strap her tightly into her seat. I saw the sparks and glow of orange flames. I honestly believed in that moment that we would never walk off that plane. When the aircraft finally stopped, there was an eerie calm. All you could smell was fire and smoke. Then we heard the cries of the crew, "Get off, NOW!" repeated over and over. The terror in their voices made me realize the horror of the situation. I heard someone shout, "The plane is going to explode!" All you could see in the glow of the fire was the ceiling hanging and people crushing through the aisle to get off. I don't know how our seatbelts unbuckled because I don't recall doing it myself. I reached down and grabbed my purse, knowing you are supposed to just get off but I thought, "I have no idea where we are and if my babies need food or shelter, I needed to have a way to pay for it." It's funny how your mind works in a situation like this. We had to wait to get out of our row because the aisle heading toward the back of the plane was jam-packed. No one was going to let us out. As I was into the line to make it to the rear exit I heard a trying to force voice say, "Come this way" and when I looked up, the aisle going to the front of the plane was completely clear. So we ran. I lost both of my



# NATIONAL TRANSPORTATION SAFETY BOARD Washington D.C. 20594

## PASSENGER QUESTIONNAIRE

complete. If you should have any questions about any aspects of this questionnaire or its use please feel free to contact Mark George at 202-314-6363. Thank you for your assistance in this investigation.
Safety Briefing
1. How were the preflight safety instructions presented? (Check all that apply)  Flight Attendant Video Audio
2. How much of the preflight Safety Presentation did you watch?  All 75% 50% 25% None (If All go to question 4)
3. Indicate why you did not watch the whole presentation (check all that apply).  Seen it before  Obstructed view  Distracted by child  Distracted by other person  It's basic knowledge  Listening to music/audio tapes  Reading  Sleeping  Too long  Other
4. How well could you hear the presentation?  Heard every word Some words difficult to hear Most words difficult to hear
5. Is English your primary language?  Yes □ No
6. Did the pre-flight safety presentation help during the evacuation?  Yes No  Explain:
7. Was the pre-flight briefing presented in a manner that indicated the importance of listening to the briefing?  Explain:
8. When did you read the safety instruction card in the seatback in front of you?  Prior to flight During pre-flight briefing In-flight Did not read  If you read the safety card skip to item 10

,
9. Why did you not read the safety card? Read it before Could not find Was not there Could not understand Not important Other
10. Did the safetý card information help you in the evacuation?  Yes No  Explain:
11. What changes would you recommend to improve the safety instructions? (Either the presentation or safety card)
Emergency Exits
12. When did you look for the emergency exit(s) closest to your seat?  During boarding During the pre-flight briefing After the preflight briefing but before the evacuation  During the evacuation
13. Where did you look for an exit? (Check all that apply) In front of me Behind me Left of me Right of me
14. Prior to the evacuation did you count the number of rows from your seat to an emergency exit?  Yes No
15. Were you seated in an emergency exit row?  Yes No If no skip to item 19
16. Did you receive any pre-flight instructions on your responsibilities in case of an evacuation?  Yes No
17. Did you receive a personal briefing by a flight attendant on your emergency exit responsibilities?  Yes No
18. Did you read the instructions on operating the exit?  Yes No
19. Did you open an exit yourself?  Yes No If no, skip to item 24
20. What caused you to open the exit?  Flight attendant P.A. announcement Personal assessment Other
21. Did you have any difficulties opening the exit?  Yes No  Explain:
22. Did you use this exit?  Yes No
23. Did you open the exit while the aircraft was moving?  Yes No
24. When did you decide which exit to use?  Before the evacuation order was given As I left my seat As I traveled down the aisle Other

25. For what reasons did you choose this exit? (Check all that apply)  I was called to the exit I was directed by cabin staff It was the only available exit  The other exit was blocked I followed other passengers I was the closest exit  Other
26. Were you directed away from a specific exit?  Yes No
27. Were you directed toward a specific exit?  Yes No
28. Did you follow these directions?  Yes No
29. Did you pass-a usable exit at the direction of a flight attendant?  Yes No
30. Did you select an exit and then change your mind?  Yes No  If yes, explain
31. If you used an over-wing exit, how did you get off the wing?  Inflatable slide Slid down back of wing Jumped off front of wing Not Applicable  Other
32. If you used an over-wing exit, did you place the exit door inside the aircraft?  Yes No Not Applicable
33. If you used an over-wing exit, did you see any arrows indicating direction to get off the wing?  Yes No Not Applicable
Carry-on Baggage
34. Did you have carry-on baggage (count purse, computers, backpack etc. each as one item)?  No one bag 2 bags 3 bags more than 3 bags
35. Did you have to gate check a bag you were planning to carry on?  Yes No
36. Where did you store your:  Purse: Under seat Overhead bin Closet Other  Briefcase: Under seat Overhead bin Closet Other  Computer: Under seat Overhead bin Closet Other  Suitcase 1: Under seat Overhead bin Closet Other  Suitcase 2: Under seat Overhead bin Closet Other
37. Did you attempt to take any carry-on items with you during the evacuation?  Yes No
If no skip to item 42
38. What items did you need to take?  Medicines Money/wallet/credit cards Car/House key Clothes Camera Computer  Job related items Sentimental items Other

20. Where were the items stored?
39. Where were the items stored?  Under seat Overhead bin Closet Other
40. What happened to any carry-on bags you took with you during the evacuation?  Taken by flight attendant Placed in a seat Returned to overhead bin  Dropped to floor Carried down slide/out wing Other
41. Did other passengers attempt to take carry-on items with themselves?  Yes No
42. Did passengers retrieving carry-on luggage slow the evacuation?  Yes No
43. Did passengers argue with flight attendants over retrieving carry-on luggage during the evacuation?  Yes No
Emergency Slides
44. Did you use an evacuation slide?  Yes No If No, skip to item 52 JUMPED - ONLY 270 3 FEET FROM BOOR  TO GEOUND
45. Was a flight attendant at the doorway giving directions?  Yes No
46. Did you hesitate before getting on slide?  Yes No If no skip to item 49
47. Why did you hesitate? (Check all that apply)  Did not know what to do Concerned about injury Concerned about landing on another person  Concerned slide might deflate Concerned about going over side of slide Afraid of heights  Slide looked too steep Other
48. How did you get on the slide?  Lyumped Sat down then slid Was pushed by another person
49. What happened at the bottom of the slide? (Check all that apply)  Landed on feet  Landed on feet and tumbled over  Landed on backside  Landed on another passenger  Another passenger landed on me  Someone caught me  Other
50. Did anyone give you instructions at the bottom of the slide?  Yes No
51. If yes, who gave you instructions?  Crewmember Fire fighter Another passenger Other
Passenger Behavior
52. Did you experience any delay in getting into the aisle?  Yes No  If yes, describe
53. Did you bump your head on the overhead bins?  Yes No  If yes, how did this affect your ability to evacuate the aircraft?

54. Did you climb over any seats during the evacuation?  Yes No
55. Did you see anyone climb over the seats?  Yes No
56. Did you see any passengers pushing other passengers?  Yes No
57. Did you get pushed?  Yes No
58. Did you push anyone?  Yes No
59. Were there any disputes among passengers during the evacuation?  Yes No Don't know
60. Did you have to wait behind slow moving passengers (i.e. was the passenger in front of you moving slower than the line to the exit)?  Yes No If yes, explain why they were moving slowly.
61. Did you consider another exit because of slow moving lines?  Yes No
62. Were you traveling with anyone?  Yes No If no skip to item 67
63. With whom were you traveling? (Check all that apply) Spouse Baby (Under 2 yrs.) Young child (2-10 yr.) Coworker Friend Other
64. If you were traveling with a child, were you using a child safety seat?  Yes No
65. Were you seated with your companion(s)?  Yes 70
66. Did you evacuate with your traveling companion(s)?  Yes No
67. What proportion of your evacuation was spent on: (Please indicate what percent of your time during the evacuation was spent on the following activities: The total should add to 100%)  Getting out of your seat (including unfastening seat belt)  Moving from seat row into aisle  Coordinating with traveling companions  Retrieving carry-on luggage  Moving up/down aisle  Moving from aisle to exit  Opening exit (Zero if exit already open)
+ Moving through exit + Getting off wing (Zero if you did not use a wing exit) = 100 % Total evacuation time

68. Did any of the following slow your movement during the evacuation? (Check all that apply)  Seat tray Seatback in front of you Bulkhead (Walls dividing cabin into sections)  Flight attendant seats Galley items (Soda cans, carts) Luggage fallen from overhead bins  Luggage passengers tried to take off plane Footrest Child Safety Seat Shoes Blankets  Headsets Broken cabin interior Overhead bins Curtains				
69. Other passengers in general were cooperative during the evacuation  Strongly Disagree Disagree Neutral Agree Strongly Agree				
70. My physical size assisted me in the evacuation.  Strongly Disagree Disagree Neutral Agree Strongly Agree				
71. My physical condition assisted me in the evacuation.  Strongly Disagree Disagree Neutral Agree Strongly Agree				
72. My age assisted me in the evacuation.  Strongly Disagree Disagree Neutral Agree Strongly Agree				
Seat Belt Usage 73. Was your seat belt fastened prior to the evacuation?				
Yes, Very Tight Yes, Moderately Tight Yes, Loose No Can't recall				
74. Did you have any difficulties unfastening your seat belt?  Yes No				
75. Did unfastening your seat belt slow down your evacuation of the aircraft?  Yes No Seatbelt was not buckled				
76. Was there smoke in the cabin?  Yes No If no skip to question 79				
77. What was the intensity of the smoke?  Light Medium Heavy				
78. Were persons crawling or bent over to get below the smoke layer?  Yes No				
79. Did you notice the lights marking the exits?  Yes No				
80. What was the position of the aircraft? Upright Inverted On its side Steep incline/decline				
Communication				
81. Who first informed you an evacuation was necessary?  Pilot Flight Attendant Other Passenger Personal Decision				
82. At the time, did you know why an evacuation was necessary?  Yes No				
83. Did the flight attendants give you any instructions just prior to the evacuation?  Yes No Not enough time				
84. Did the flight attendants go through the cabin prior to landing to prepare for the evacuation?  Yes No Not enough time				

85. Did you hear the flight attendants giving evacuation instructions during the evacuation?  Heard every word  Some words difficult to hear  Most words difficult to hear  Heard nothing	
86. Did you understand the flight attendants' instructions?  Yes \[ \sum No \]	
87. Did you remove your shoes during the evacuation?  Yes No If no skip to item 89	
88. Why did you remove your shoes?  Flight attendant instructions I thought I had to Saw others removing shoes Other	
89. How did the crew aid in your evacuation? (Check all that apply)  No aid Indicated the exits in use Shouted instructions Directed passengers out exits Assisted passengers from seat to aircraft exits Opening exits Other	
90. Did the crew assign you any duties (e.g., assist at the bottom of the slide)?  Yes No  If yes, what were you asked to do and did you do the task.	
Injury	
91. Did you sustain any injuries prior to the evacuation?  Yes No	
If yes, describe the injuries, how they occurred and the effect they had on your evacuation	
92. Did you sustain any injuries during the evacuation?  Yes No  If yes, describe the injuries, how they occurred and the effect they had on your evacuation	
93. Did you sustain any injuries after the evacuation?  Yes No	
If yes, describe the injuries, how they occurred and the effect they had on your evacuation	
94. Describe the location of injuries suffered?  Wrist Ankle Leg Arm Back Face Head Other	
95. Description of injuries suffered? (Check all that apply)  Sprain Fracture Concussion Broken Back Dislocation Strain  Burn Abrasions (Lacerations & Bruises) Smoke inhalation  Other	
Post Evacuation Events	
96. What did you do once you exited the plane?  I ran away from the airplane I waited for friends/family to exit I was assisted away from the plane	
I assisted other passengers in their evacuation I waited near plane for help to arrive  Other ASSISTED TO SEE	
1132/3/1/10 5/00-	

97. Did you notice any exterior aircraft lights illuminated?  Yes No			
98. Were crewmembers or rescue personnel directing passengers on where to gather?  Yes No			
99. Did all passengers meet at an area away from the airplane?  No, passengers were scattered No, the passengers gathered at airplane  No, only a few passengers were grouped away from aircraft Yes, passengers met away from the aircraft			
100. How did you leave the site of the evacuation?  Walked to terminal Bussed to terminal Ambulance to hospital Other			
Your Location			
The attached diagram on the last page shows the floor plan of the aircraft.  The doors and exits are indicated by large arrows.			
101. Your Seat Number 21C			
Please indicate the following locations on the diagram.  If you know your exact seat position, place an "X" on that seat.  If you are NOT SURE of your seat, place a question mark on that seat.  Position of other known passengers (by name or description).  Show your route of escape (draw line from your seat to exit used).  Indicate the empty seats in your vicinity by placing "E" on that seat.  Use this floor diagram for any other information you consider important such as location of fire in the cabin, breaks or holes in the fuselage or cabin wall, etc.			
Personal Information			
102.Have you ever had to evacuate an aircraft before?  Yes No			
103.Age <u>57</u>			
104.Height <u>6'4''</u>			
105.Weight			
106.Gender    YMale   Female			
107.Do you wear corrective lenses?  Yes No			
108. Were you wearing your corrective lenses during this flight?  Yes No			
109.Did you lose your corrective lenses during the event that caused the evacuation?  Yes No			
110.Had you consumed any alcohol in the 8 hours prior the evacuation?  Yes No			
111.Prior to departure, was your ability to evacuate affected by any of the following:  Vision Hearing Age Injury Recent surgery Cane  Other			

112. How often do you travel by air?
First flight
First flight Less than 1 flight per year 1 to 2 flights per year 3 to 6 flights per year
More than 6 flights per year
113. Aviation Experience
Commercial Pilot Private Pilot Flight Attendant Aviation Mechanic
Other None None
None
Direct Tubes 144
Final Thoughts
Thank you for completing the above items. The Safety Board welcomes any comments on what was helpful during the
evacuation and what improvements or changes to the design and operation of cafety equipment you might proceed. Early from the
discuss items such as the equipment used, instructions given, crew, passengers or any other area you think is important. Use
additional paper if needed.
and the state of t
,

#### Directions:

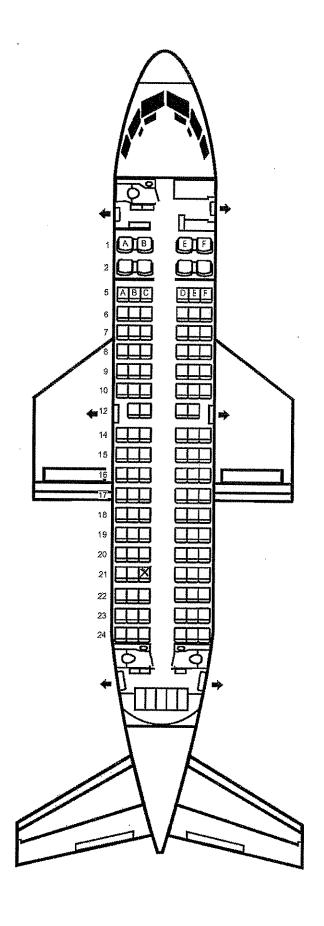
The diagram to the right shows all the passenger seats on the airplane. The top of the diagram is the front of the airplane. The arrows represent emergency exits. Please complete items 1, and 2, below:

1. On the diagram to the right, please draw an "X" on your seat, and then draw a line from the "X" that shows the path and exit you used to evacuate the airplane.

Example: X —

2. I was seated in seat 21 C

Example: 14D



## NATIONAL TRANSPORTATION SAFETY BOARD Washington D.C. 20594

## PASSENGER QUESTIONNAIRE

George at 202-314-6363. Thank you for your assistance in this investigation.
Safety Briefing
1. How were the preflight safety instructions presented? (Check all that apply)  □ Flight Attendant ☑ Video □ Audio
2. How much of the preflight Safety Presentation did you watch?  ☐ All ☐ 75% ☐ 50% ☑ 25% ☐ None  (If All go to question 4)
3. Indicate why you did not watch the whole presentation (check all that apply).  Seen it before  Obstructed view  Distracted by child  Distracted by other person  It's basic knowledge  Listening to music/audio tapes  Reading  Sleeping  Too long  Other  Wolf  Order
4. How well could you hear the presentation?  Heard every word Some words difficult to hear Most words difficult to hear
5. Is English your primary language?  Yes No
6. Did the pre-flight safety presentation help during the evacuation?  Yes No Not specifically as if was basic knowledge.
7. Was the pre-flight briefing presented in a manner that indicated the importance of listening to the briefing?  Yes No  Explain:
8. When did you read the safety instruction card in the seatback in front of you?  Prior to flight During pre-flight briefing In-flight Did not read  If you read the safety card skip to item 10

9. Why did you not read the safety card?
Read it before Could not find Was not there Could not understand
Not important Other
· · · · · · · · · · · · · · · · · · ·
10. Did the safety card information help you in the evacuation?
Yes No
Explain: Would have had a mot already Known procedure
11. What changes would you recommend to improve the safety instructions? (Either the presentation or safety card)
Deally, Worning
Emergency Exits
12. When did you look for the emergency exit(s) closest to your seat?
During boarding During the pre-flight briefing After the preflight briefing but before the evacuation
During the evacuation
13. Where did you look for an exit? (Check all that apply)
In front of me Behind me Left of me Right of me
14. Prior to the evacuation did you count the number of rows from your seat to an emergency exit?
Yes No
16 W
15. Were you seated in an emergency exit row?
Yes No If no skip to item 19
16. Did you receive any pre-flight instructions on your responsibilities in case of an evacuation?  Yes No
17. Did you receive a personal briefing by a flight attendant on your emergency exit responsibilities?
Yes No
18. Did you read the instructions on operating the exit?  Yes No
10 Did
19. Did you open an exit yourself?  Yes No If no, skip to item 24
Yes No If no, skip to item 24
20. What caused you to open the exit?
Flight attendant P.A. announcement Personal assessment Other
' Tright attorition 1 1.71, announcement 1 to solid assessment 1 to the 1
21. Did you have any difficulties opening the exit?
☐ Yes ☐ No
Explain:
22. Did you use this exit?
Yes No
22. This way are done with only in the case of
23. Did you open the exit while the aircraft was moving?  Yes No
LITES LIVO
24. When did you decide which exit to use?
24. When did you decide which exit to use?  Before the evacuation order was given As I left my seat As I traveled down the aisle
Other

25. For what reasons did you choose this exit? (Check all that apply)  I was called to the exit I was directed by cabin staff I that apply I was the only available exit  The other exit was blocked I followed other passengers  The other was blocked I followed other passengers  The other was blocked I followed other passengers  The other was the closest exit  The other was blocked I followed other passengers  The other was the closest exit			
0 26. Were you directed away from a specific exit?  ☐ Yes ☐ No			
27. Were you directed toward a specific exit?  Yes No			
28. Did you follow these directions?  Yes No			
29. Did you pass a usable exit at the direction of a flight attendant?  Yes Ao			
30. Did you select an exit and then change your mind?  Yes No  If yes, explain			
31. If you used an over-wing exit, how did you get off the wing?  Inflatable slide Slid down back of wing Jumped off front of wing Not Applicable  Other			
32. If you used an over-wing exit, did you place the exit door inside the aircraft?  Yes No Not Applicable			
33. If you used an over-wing exit, did you see any arrows indicating direction to get off the wing?  Yes No Not Applicable			
Carry-on Baggage			
34. Did you have carry-on baggage (count purse, computers, backpack etc. each as one item)?  No one bag 2 bags 3 bags more than 3 bags			
35. Did you have to gate check a bag you were planning to carry on?  Yes 1 No			
36. Where did you store your:  Purse: Under seat Overhead bin Closet Other  Briefcase: Under seat Overhead bin Closet Other  Computer: Under seat Overhead bin Closet Other  Suitcase 1: Under seat Overhead bin Closet Other  Suitcase 2: Under seat Overhead bin Closet Other			
37 Did you attempt to take any carry-on items with you during the evacuation? Yes No			
If no skip to item 42			
38. What items did you need to take?  Medicines Money/wallet/credit cards Car/House key Clothes Camera Computer  Job related items Sentimental items Other			

39. Where were the items stored?  Under seat  Overhead bin  Closet  Other			
40. What happened to any carry-on bags you took with you during the evacuation?  Taken by flight attendant Placed in a seat Returned to overhead bin  Dropped to floor Carried down slide/out wing Other Couldn't go wall so			
41. Did other passengers attempt to take carry-on items with themselves?  Yes No did the two with themselves?			
42. Did passengers retrieving carry-on luggage slow the evacuation?  Yes No MA KNOW			
43. Did passengers argue with flight attendants over retrieving carry-on luggage during the evacuation?  Yes No No			
Emergency Slides			
44. Did you use an evacuation slide?  Yes No If No, skip to item 52			
45. Was a flight attendant at the doorway giving directions?  Yes \sum No			
46. Did you besitate before getting on slide?  Yes No If no skip to item 49			
47. Why did you hesitate? (Check all that apply)  Did not know what to do Concerned about injury Concerned about landing on another person Concerned slide might deflate Concerned about going over side of slide Afraid of heights Slide looked too steep Other			
48. How did you get on the slide?  Jumped Sat down then slid Was pushed by another person			
49. What happened at the bottom of the slide? (Check all that apply)  Landed on feet Landed on feet and tumbled over Landed on backside Landed on another passenger  Another passenger landed on me Someone caught me Other words Side Because Could			
50. Did anyone give you instructions at the bottom of the slide?  Yes No			
51. If yes, who gave you instructions?  Crewmember Fire fighter Another passenger Other			
Passenger Behavior			
52. Did you experience any delay in getting into the aisle?  Yes No			
If yes, describe			
53. Did you bump your head on the overhead bins?			
If yes, how did this affect your ability to evacuate the aircraft?			

54. Did you climb over any seats during the evacuation?  Yes No
55. Did you see anyone climb over the seats?  Yes No
56. Did you see any passengers pushing other passengers? Yes No
57. Did you get pushed?  Yes No
58. Did you push anyone?  Yes No
59. Were there any disputes among passengers during the evacuation?  Yes No Don't know
60. Did you have to wait behind slow moving passengers (i.e. was the passenger in front of you moving slower than the line to the exit)?  Yes No If yes, explain why they were moving slowly.  Reemed Yell Was a fam at the back
61. Did you consider another exit because of slow moving lines?  Yes Wo
62. Were you traveling with anyone? Yes No If no skip to item 67
63. With whom were you traveling? (Check all that apply) Spouse Baby (Under 2 yrs.) Young child (2-10 yr.) Coworker Friend Other
64. If you were traveling with a child, were you using a child safety seat?  Yes No
65. Were you seated with your companion(s)?  Yes No across the austr - both on australiance.
66. Did you evacuate with your traveling companion(s)?  Yes No
67. What proportion of your evacuation was spent on: (Please indicate what percent of your time during the evacuation was spent on the following activities: The total should add to 100%)  Getting out of your seat (including unfastening seat belt)  Moving from seat row into aisle  Coordinating with traveling companions  Retrieving carry-on luggage  Moving up/down aisle  Moving from aisle to exit  Opening exit (Zero if exit already open)  Moving through exit  Getting off wing (Zero if you did not use a wing exit)  Total evacuation time

68. Did any of the following slow your movement during the evacuation? (Check all that apply)  Seat tray Seatback in front of you Galley Bulkhead (Walls dividing cabin into sections)  Flight attendant seats Galley items (Soda cans, carts) Luggage fallen from overhead bins  Luggage passengers tried to take off plane Footrest Child Safety Seat Shoes Blankets  Headsets Broken cabin interior Overhead bins Curtains  Other				
69. Other passengers in general were cooperative during the evacuation.  Strongly Disagree Disagree Neutral Agree	Strongly Agree			
70. My physical size assisted me in the evacuation.  Strongly Disagree Disagree Neutral Agree	Strongly Agree			
71. My physical condition assisted me in the evacuation.  Strongly Disagree Disagree Neutral Agree	Strongly Agree			
72. My age assisted me in the evacuation.  Strongly Disagree Disagree Neutral Agree	Strongly Agree			
Seat Belt Usage				
73. Was your seat belt fastened prior to the evacuation?  Yes, Very Tight Yes, Moderately Tight Yes, Loose No Can't recall				
74. Did you have any difficulties unfastening your seat belt?  Yes No				
75. Did unfastening your seat belt slow down your evacuation of the aircraft?  Yes V No Seatbelt was not buckled				
Environment				
76. Was there smoke in the cabin?  Yes No If no skip to question 79				
77. What was the intensity of the smoke?  Light Medium Heavy				
78. Were persons crawling or bent over to get below the smoke layer?  Yes No				
79. Did you notice the lights marking the exits?  Yes No				
80. What was the position of the aircraft?  Upright Inverted On its side Steep incline/decline				
Communication				
81. Who first informed you an evacuation was necessary?  Pilot Flight Attendant Other Passenger Personal Decision				
82. At the time, did you know why an evacuation was necessary?  Yes No				
83. Did the flight attendants give you any instructions just prior to the evacuation?  Yes No Not enough time				
84. Did the flight attendants go through the cabin prior to landing to prepare for the evacuation?  Yes No Not enough time				

85. Did you hear the flight attendants giving evacuation instructions during the evacuation?  Heard every word Some words difficult to hear Most words difficult to hear
86. Did you understand the flight attendants' instructions?  Yes No
87. Did you remove your shoes during the evacuation?  Yes No If no skip to item 89
88. Why did you remove your shoes?  Flight attendant instructions I thought I had to Saw others removing shoes Other Wind A Mael
89. How did the crew aid in your evacuation? (Check all that apply)  No aid Indicated the exits in use Shouted instructions Directed passengers out exits  Assisted passengers from seat to aircraft exits Opening exits Other
90. Did the crew assign you any duties (e.g., assist at the bottom of the slide)?  Yes No  If yes, what were you asked to do and did you do the task.
Injury
91. Did you sustain any injuries prior to the evacuation?  Yes No  If yes, describe the injuries, how they occurred and the effect they had on your evacuation  wit my night add a head a cheek on peat ahead a me and  winsed left such a sum - No effect - too shocked
92. Did you sustain any injuries during the evacuation?  Yes No  If yes, describe the injuries, how they occurred and the effect they had on your evacuation
93. Did you sustain any injuries after the evacuation?  Yes No  If yes, describe the injuries, how they occurred and the effect they had on your evacuation
94. Describe the location of injuries suffered?  Wrist Ankle Ace Head Other
95. Description of injuries suffered? (Check all that apply)  Sprain Fracture Concussion Broken Back Dislocation Strain  Burn Abrasions (Lacerations & Bruises) Smoke inhalation  Other phil do not know what is Worg with check. Bruises are healed
Post Evacuation Events
96. What did you do once you exited the plane?  I ran away from the airplane I waited for friends/family to exit I was assisted away from the plane I assisted other passengers in their evacuation I waited near plane for help to arrive Other

97. Did you notice any exterior aircraft lights illuminated?  Yes No
98. Were crewmembers or rescue personnel directing passengers on where to gather?  Yes No
99. Did all passengers meet at an area away from the airplane?  No, passengers were scattered No, the passengers gathered at airplane  No, only a few passengers were grouped away from aircraft Yes, passengers met away from the aircraft
100. How did you leave the site of the evacuation?  Walked to terminal Bussed to terminal Ambulance to hospital Other
Your Location
The attached diagram on the last page shows the floor plan of the aircraft.  The doors and exits are indicated by large arrows.
101. Your Seat Number 21 D
Please indicate the following locations on the diagram.  If you know your exact seat position, place an "X" on that seat.  If you are NOT SURE of your seat, place a question mark on that seat.  Position of other known passengers (by name or description).  Show your route of escape (draw line from your seat to exit used).  Indicate the empty seats in your vicinity by placing "E" on that seat.  Use this floor diagram for any other information you consider important such as location of fire in the cabin, breaks or holes in the fuselage or cabin wall, etc.
Personal Information
102.Have you ever had to evacuate an aircraft before?  Yes No
103.Age <u>L2</u>
104.Height 5'3"
105.Weight 149
106.Gender Male Female
107.Do you wear corrective lenses?  Yes No
108. Were you wearing your corrective lenses during this flight?  Yes No
109.Did you lose your corrective lenses during the event that caused the evacuation?  Yes No
110.Had you consumed any alcohol in the 8 hours prior the evacuation?  Yes No
111.Prior to departure, was your ability to evacuate affected by any of the following:  Vision Hearing Age Injury Recent surgery Cane  Other

112. How often do you travel by air?
First flight Less than 1 flight per year 1 to 2 flights per year 3 to 6 flights per year
More than 6 flights per year
[K] Habit than V Highto pot your
113. Aviation Experience
Commercial Pilot Private Pilot Flight Attendant Aviation Mechanic Other None
Continuous Invited International Invited International Invited Invited International I
Unone Profile
TO 100 14
Final Thoughts
Thank you for completing the above items. The Safety Board welcomes any comments on what was helpful during the
Thank you for completing the above items. The Safety Board welcomes any comments on what was helpful during the
evacuation and what improvements or changes to the design and operation of safety equipment you might suggest. Feel free to
discuss items such as the equipment used, instructions given, crew, passengers or any other area you think is important. Use
additional paper if needed.
additional paper it needed.
·
·
-
·
·

#### Directions:

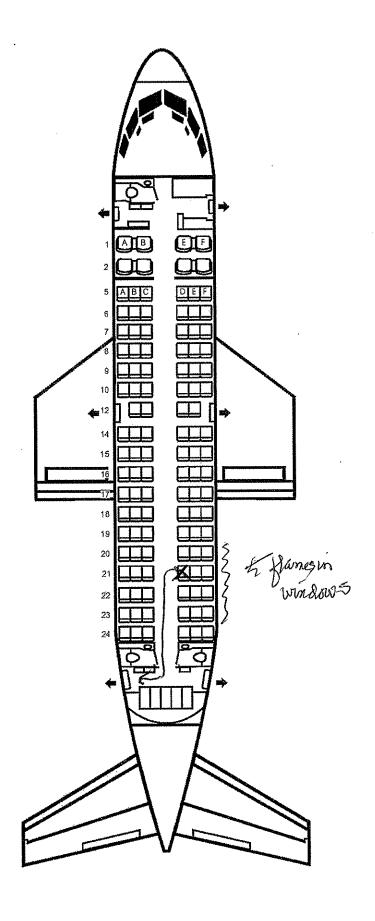
The diagram to the right shows all the passenger seats on the airplane. The top of the diagram is the front of the airplane. The arrows represent emergency exits. Please complete items 1. and 2. below:

1. On the diagram to the right, please draw an "X" on your seat, and then draw a line from the "X" that shows the path and exit you used to evacuate the airplane.

Example: X —

2. I was seated in seat AID

Example: 14D



112. How often do you travel by air?
First flight Less than 1 flight per year 1 to 2 flights per year 3 to 6 flights per year More than 6 flights per year
113. Aviation Experience Commercial Pilot Private Pilot Flight Attendant Aviation Mechanic Other None
Li None
Final Thoughts
Thank you for completing the above items. The Safety Board welcomes any comments on what was helpful during the
evacuation and what improvements or changes to the design and operation of safety equipment you might suggest. Feel free to discuss items such as the equipment used, instructions given, crew, passengers or any other area you think is important. Use additional paper if needed.
·
, `
•

### Directions:

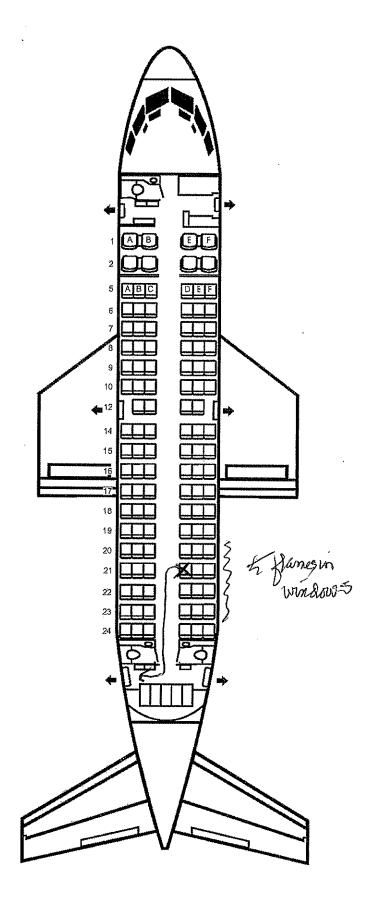
The diagram to the right shows all the passenger seats on the airplane. The top of the diagram is the front of the airplane. The arrows represent emergency exits. Please complete items 1. and 2. below:

1. On the diagram to the right, please draw an "X" on your seat, and then draw a line from the "X" that shows the path and exit you used to evacuate the airplane.

Example: X —

2. I was seated in seat 310

Example: 14D



# NATIONAL TRANSPORTATION SAFETY BOARD Washington D.C. 20594

# PASSENGER QUESTIONNAIRE

George at 202-314-6363. Thank you for your assistance in this investigation.
Safety Briefing  1. How were the preflight safety instructions presented? (Check all that apply)
Flight Attendant Video Audio  2. How much of the preflight Safety Presentation did you watch?  All 75% 50% 25% None  (If All go to question 4)
3. Indicate why you did not watch the whole presentation (check all that apply).  Seen it before Distracted view Distracted by child Distracted by other person  It's basic knowledge Listening to music/audio tapes Reading Sleeping Too long  Other
<ul> <li>4. How well could you hear the presentation?</li> <li>Heard every word</li> <li>Some words difficult to hear</li> <li>Most words difficult to hear</li> </ul>
5. Is English your primary language?  Ves No
6. Did the pre-flight safety presentation help during the evacuation?  [] Yes [] No  Explain: from earlier ilights I knew where to go from my postion on the plane.
7. Was the pre-flight briefing presented in a manner that indicated the importance of listening to the briefing?  Yes No  Explain:
8. When did you read the safety instruction card in the seatback in front of you?  Prior to flight During pre-flight briefing In-flight Did not read If you read the safety card skip to item 10

9. Why did you not read the safety card?  Read it before Could not find Was not there Could not understand  Not important Other
10. Did the safety card information help you in the evacuation?  Yes No  Explain:
11. What changes would you recommend to improve the safety instructions? (Either the presentation or safety card)
Emergency Exits  12. When did you look for the emergency exit(s) closest to your seat?  During boarding During the pre-flight briefing After the preflight briefing but before the evacuation  During the evacuation
13. Where did you look for an exit? (Check all that apply)  In front of me Behind me Left of me Right of me
14. Prior to the evacuation did you count the number of rows from your seat to an emergency exit? ☐ Yes ☑ No
15. Were you seated in an emergency exit row?  ☐ Yes ☑ No If no skip to item 19
16. Did you receive any pre-flight instructions on your responsibilities in case of an evacuation?  Yes No
17. Did you receive a personal briefing by a flight attendant on your emergency exit responsibilities?  Yes No
18. Did you read the instructions on operating the exit?  Yes No
19. Did you open an exit yourself?  Yes No If no, skip to item 24
20. What caused you to open the exit?  Flight attendant P.A. announcement Personal assessment Other
21. Did you have any difficulties opening the exit?  Yes No Explain:
22. Did you use this exit?  Yes No
23. Did you open the exit while the aircraft was moving?  Yes No
24. When did you decide which exit to use?  Before the evacuation order was given As I left my seat As I traveled down the aisle  Other

**************************************	25. For what reasons did you choose this exit? (Check all that apply)  I was called to the exit I was directed by cabin staff I the other exit was blocked I followed other passengers It was the closest exit  Other
	26. Were you directed away from a specific exit?  Yes No
	27. Were you directed toward a specific exit?  Yes No
	28. Did you follow these directions?  Yes No
***************************************	29. Did you pass a usable exit at the direction of a flight attendant?  Yes Vo
*****	30. Did you select an exit and then change your mind?  Yes No  If yes, explain
	31. If you used an over-wing exit, how did you get off the wing?  Inflatable slide Slid down back of wing Jumped off front of wing Not Applicable  Other
	32. If you used an over-wing exit, did you place the exit door inside the aircraft?  Yes No Not Applicable
	33. If you used an over-wing exit, did you see any arrows indicating direction to get off the wing?  ☐ Yes ☐ No ☐ Not Applicable
	Carry-on Baggage
2000	34. Did you have carry-on baggage (count purse, computers, backpack etc. each as one item)?  No one bag 2 bags 3 bags more than 3 bags
	35. Did you have to gate check a bag you were planning to carry on?  Yes No
***************************************	36. Where did you store your:  Purse: Under seat Overhead bin Closet Other  Briefcase: Under seat Overhead bin Closet Other  Computer: Under seat Overhead bin Closet Other  Suitcase 1: Under seat Overhead bin Closet Other  Suitcase 2: Under seat Overhead bin Closet Other
	37. Did you attempt to take any carry-on items with you during the evacuation?  Yes No
	If no skip to item 42
	38. What items did you need to take?  Medicines Money/wallet/credit cards Car/House key Clothes Camera Computer  Job related items Sentimental items Other Backgack nake sent on front

39. Where were the items stored?  Under seat Overhead bin Other
40. What happened to any carry-on bags you took with you during the evacuation?  Taken by flight attendant Placed in a seat Returned to overhead bin  Dropped to floor Carried down slide/out wing Other
41. Did other passengers attempt to take carry-on items with themselves?  Yes No none from overhead b, us to my 05 servation
42. Did passengers retrieving carry-on luggage slow the evacuation?  Yes No
43. Did passengers argue with flight attendants over retrieving carry-on luggage during the evacuation?  Yes Vo
Emergency Slides  44. Did you use an evacuation slide?
44. Did you use an evacuation slide?  Yes \[ \] No \[ \] No, skip to item 52 \[ \] \
46. Did you hesitate before getting on slide?  Yes No If no skip to item 49
47. Why did you hesitate? (Check all that apply)  Did not know what to do Concerned about injury Concerned about landing on another person Concerned slide might deflate Concerned about going over side of slide Afraid of heights Slide looked too steep Other
48. How did you get on the slide?  Jumped Sat down then slid Was pushed by another person
49. What happened at the bottom of the slide? (Check all that apply)  Landed on feet Landed on feet and tumbled over Landed on backside Landed on another passenger  Another passenger landed on me Someone caught me Other
50. Did anyone give you instructions at the bottom of the slide?  Yes No
51. If yes, who gave you instructions?  Crewmember Fire fighter Another passenger Other
Passenger Behavior  52. Did you experience any delay in getting into the aisle?  Yes No  If yes, describe
53. Did you bump your head on the overhead bins?  Yes No  If yes, how did this affect your ability to evacuate the aircraft?

54. Did you climb over any seats during the evacuation?  Yes No
55. Did you see anyone climb over the seats?  Yes No
56. Did you see any passengers pushing other passengers?  Yes No
57. Did you get pushed?  Yes No
58. Did you push anyone?  Yes No
59. Were there any disputes among passengers during the evacuation?  Yes No Don't know
60. Did you have to wait behind slow moving passengers (i.e. was the passenger in front of you moving slower than the line to the exit)?  Yes No
If yes, explain why they were moving slowly.
61. Did you consider another exit because of slow moving lines?  Yes No
62. Were you traveling with anyone?  Yes No If no skip to item 67
63. With whom were you traveling? (Check all that apply)  Spouse Baby (Under 2 yrs.) Young child (2-10 yr.) Coworker Friend Other
64. If you were traveling with a child, were you using a child safety seat?  Yes No
65. Were you seated with your companion(s)?  Yes No
66. Did you evacuate with your traveling companion(s)?  Yes No
67. What proportion of your evacuation was spent on: (Please indicate what percent of your time during the evacuation was spent on the following activities: The total should add to 100%)
+ 3 0 Moving from seat row into aisle + Coordinating with traveling companions + Retrieving carry-on luggage
+ 30 Moving up/down aisle   + 20 Moving from aisle to exit   + Opening exit (Zero if exit already open)
+ 20 Moving through exit + Getting off wing (Zero if you did not use a wing exit) = 100 % Total evacuation time
100/0 10tal evacuation time

68. Did any of the following slow your movement during the evacuation? (Check all that apply)  Seat tray Seatback in front of you Galley Bulkhead (Walls dividing cabin into sections)  Flight attendant seats Galley items (Soda cans, carts) Luggage fallen from overhead bins  Luggage passengers tried to take off plane Footrest Child Safety Seat Shoes Blankets  Headsets Broken cabin interior Overhead bins Curtains  Other					
69. Other passengers in general were cooperative during the evacuation.  Strongly Disagree Disagree Neutral Agree Strongly Agree					
70. My physical size assisted me in the evacuation.  Strongly Disagree Neutral Agree Strongly Agree					
71. My physical condition assisted me in the evacuation.  Strongly Disagree Neutral Agree Strongly Agree					
72. My age assisted me in the eyacuation.  Strongly Disagree Neutral Agree Strongly Agree					
Seat Belt Usage  73. Was your seat belt fastened prior to the evacuation?  Yes, Very Tight Yes, Moderately Tight Yes, Loose No Can't recall					
74. Did you have any difficulties unfastening your seat belt?  Yes No					
75. Did unfastening your seat belt slow down your evacuation of the aircraft?  Yes No Seatbelt was not buckled					
Environment  76. Was there smoke in the cabin?  Yes No If no skip to question 79					
77. What was the intensity of the smoke?  Light Medium Heavy					
78. Were persons crawling or bent over to get below the smoke layer?  Yes No					
79. Did you notice the lights marking the exits?  Yes No					
80. What was the position of the aircraft? Upright Inverted On its side Steep incline/decline					
Communication					
81. Who first informed you an evacuation was necessary?  Pilot Flight Attendant Other Passenger Personal Decision  Other Passenger Personal Decision Personal Decisio					
82. At the time, did you know why an evacuation was necessary?  Yes No					
83. Did the flight attendants give you any instructions just prior to the evacuation?  Yes No Not enough time					
84. Did the flight attendants go through the cabin prior to landing to prepare for the evacuation?  Yes No Not enough time were at the V take- 77 states.					

· · · · · · · · · · · · · · · · · · ·
85. Did you hear the flight attendants giving evacuation instructions during the evacuation?  Heard every word Some words difficult to hear Most words difficult to hear Heard nothing
86. Did you understand the flight attendants' instructions?  Yes No
87. Did you remove your shoes during the evacuation?  Yes No If no skip to item 89
88. Why did you remove your shoes?  [ Flight attendant instructions
89. How did the crew aid in your evacuation? (Check all that apply)  No aid Indicated the exits in use Shouted instructions Directed passengers out exits Assisted passengers from seat to aircraft exits Opening exits Other
90. Did the crew assign you any duties (e.g., assist at the bottom of the slide)?  Yes No  If yes, what were you asked to do and did you do the task.
Injury  91. Did you sustain any injuries prior to the evacuation?  Yes No  If yes, describe the injuries, how they occurred and the effect they had on your evacuation
92. Did you sustain any injuries during the evacuation?  Yes No  If yes, describe the injuries, how they occurred and the effect they had on your evacuation
93. Did you sustain any injuries after the evacuation?  Yes No
If yes, describe the injuries, how they occurred and the effect they had on your evacuation
94. Describe the location of injuries suffered?  Wrist Ankle Leg Arm Back Face Head Other
95. Description of injuries suffered? (Check all that apply)  Sprain Fracture Concussion Broken Back Dislocation Strain  Burn Abrasions (Lacerations & Bruises) Smoke inhalation  Other
Post Evacuation Events  96. What did you do once you exited the plane?  I ran away from the airplane I waited for friends/family to exit I was assisted away from the plane  I assisted other passengers in their evacuation I waited near plane for help to arrive  Other

97. Did you notice any exterior aircraft lights illuminated?  Yes No
98. Were crewmembers or rescue personnel directing passengers on where to gather?  Yes No
99. Did all passengers meet at an area away from the airplane?  No, passengers were scattered No, the passengers gathered at airplane No, only a few passengers were grouped away from aircraft Yes, passengers met away from the aircraft
100. How did you leave the site of the evacuation?  Walked to terminal Ambulance to hospital Other
Your Location
The attached diagram on the last page shows the floor plan of the aircraft.  The doors and exits are indicated by large arrows.
101. Your Seat Number 21E (ITh. Lk!)
Please indicate the following locations on the diagram.  If you know your exact seat position, place an "X" on that seat.  If you are NOT SURE of your seat, place a question mark on that seat.  Position of other known passengers (by name or description).  Show your route of escape (draw line from your seat to exit used).  Indicate the empty seats in your vicinity by placing "E" on that seat.  Use this floor diagram for any other information you consider important such as location of fire in the cabin, breaks or holes in the fuselage or cabin wall, etc.
Personal Information
102.Have you ever had to evacuate an aircraft before?  Yes Vo
103.Age
104.Height <u>6</u>
105.Weight 170
106.Gender  Male Female
107.Do you wear corrective lenses?  Yes No
108. Were you wearing your corrective lenses during this flight?  Yes No
109 Did you lose your corrective lenses during the event that caused the evacuation? Yes No
119 Had you consumed any alcohol in the 8 hours prior the evacuation?  Yes No
111.Prior to departure, was your ability to evacuate affected by any of the following:  Vision Hearing Age Injury Recent surgery Cane  Other

112. How often do you travel by air?  First flight Less than 1 flight per year 1 to 2 flights per year 3 to 6 flights per year More than 6 flights per year
113.Aviation Experience  Commercial Pilot Private Pilot Shore  Other
Final Thoughts
Thank you for completing the above items. The Safety Board welcomes any comments on what was helpful during the evacuation and what improvements or changes to the design and operation of safety equipment you might suggest. Feel free to discuss items such as the equipment used, instructions given, crew, passengers or any other area you think is important. Use additional paper if needed.
Things happened vory quickly + it was very clear once the plane Istopped that we needed to exit guickly.
the plane 1 stopped that we needed to exit guickly.
The suddiness of the accident + The fire on the vight side
The saddrness of the accident + the fire on the vight side caused some panic during the elacuation. This is very normal Einsure, but the actions of some passengers was chacking.
chacking.
The crew performed very well at the exit I took.
·
·
·

Continental Airlines
Flight 1404
Denver International Airport,
Denver, CO
December 20, 2008
Boeing 737-500

#### Directions:

The diagram to the right shows all the passenger seats on the airplane. The top of the diagram is the front of the airplane. The arrows represent emergency exits. Please complete items 1. and 2. below:

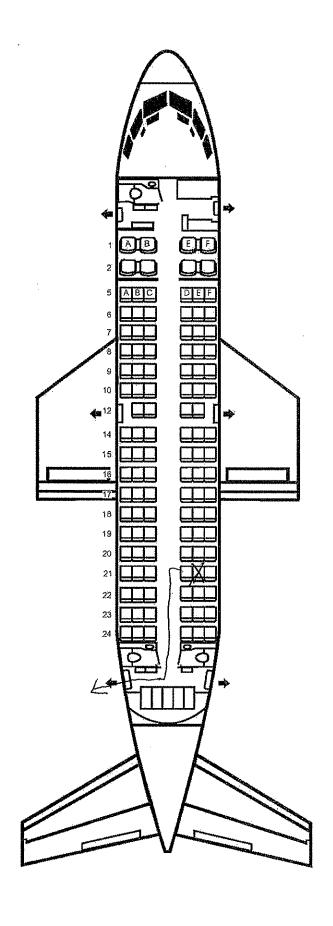
1. On the diagram to the right, please draw an "X" on your seat, and then draw a line from the "X" that shows the path and exit you used to evacuate the airplane.

Example: X —

2. I was seated in seat 216

Example: 14D

Thank you for taking the time to complete the questionnaire. If you have any questions or comments, please call 202-314-6363.



# NATIONAL TRANSPORTATION SAFETY BOARD Washington D.C. 20594

### PASSENGER QUESTIONNAIRE

The mission of the National Transportation Safety Board is to prevent accidents and save lives in transportation. We are tasked with investigating transportation accidents and incidents, determining the probable cause, and making recommendations to prevent them from happening again. Passengers provide valuable information to our investigations; however, it is often impossible to individually interview each passenger from a particular flight. Therefore, this form has been developed to obtain important safety information from passengers in all types of incidents and accidents. You may discover that some of the questions are not applicable to the event you experienced. The form should require approximately 20 minutes of your time to complete. If you should have any questions about any aspects of this questionnaire or its use please feel free to contact Mark George at 202-314-6363. Thank you for your assistance in this investigation.

Safety Briefing
1. How were the preflight safety instructions presented? (Check all that apply)    Flight Attendant   Video   Audio   Dow't 100%. Vecoll
2. How much of the preflight Safety Presentation did you watch?  All 75% 50% 25% None  (If All go to question 4)
3. Indicate why you did not watch the whole presentation (check all that apply).    Seen it before
4. How well could you hear the presentation?  Most words difficult to hear  Most words difficult to hear
5. Is English your primary language?  Yes No
6. Did the pre-flight safety presentation help during the evacuation?  Yes No  Explain: Basically we ment to the back door to  leave the aircraft. Other than going to the  Closest door, most other into was not  applicable
7. Was the pre-flight briefing presented in a manner that indicated the importance of listening to the briefing?  Yes No  Explain:
8. When did you read the safety instruction card in the seatback in front of you?  Prior to flight During pre-flight briefing In-flight Did not read  If you read the safety card skip to item 10

'
9. Why did you not read the safety card?  [X] Read it before
10. Did the safety card information help you in the evacuation?  Yes No Explain:
11. What changes would you recommend to improve the safety instructions? (Either the presentation or safety card)
Emergency Exits  12. When did you look for the emergency exit(s) closest to your seat?  During boarding During the pre-flight briefing After the preflight briefing but before the evacuation  During the evacuation was aware during senting that we were close to back
13. Where did you look for an exit? (Check all that apply)  In front of me Behind me Left of me Right of me
14. Prior to the evacuation did you count the number of rows from your seat to an emergency exit?  Yes No
15. Were you seated in an emergency exit row?  Yes No If no skip to item 19
16. Did you receive any pre-flight instructions on your responsibilities in case of an evacuation?  Yes No
17. Did you receive a personal briefing by a flight attendant on your emergency exit responsibilities?  Yes No
18. Did you read the instructions on operating the exit?  Yes No
19. Did you open an exit yourself?  Yes No If no, skip to item 24
20. What caused you to open the exit?  Flight attendant P.A. announcement Personal assessment Other
21. Did you have any difficulties opening the exit?  Yes No  Explain:
22. Did you use this exit?  Yes No
23. Did you open the exit while the aircraft was moving?  Yes No
Yes ☐ No  24. When did you decide which exit to use? I don't think evacuation orders nere Sin ☐ Before the evacuation order was given ☐ As I traveled down the aisle ☐ Thurs to Charles ☐ Other ☐ Other ☐ De provided

25. For what reasons did you choose this exit? (Check all that apply)  I was called to the exit I was directed by cabin staff It was the only available exit  The other exit was blocked I followed other passengers It was the closest exit  Other
26. Were you directed away from a specific exit?  Yes No
27. Were you directed toward a specific exit?  Yes No if there was any instruction. I down didn't notice.  Again, it was very chaotic.  28. Did you follow these directions?  Yes No NIA
29. Did you pass a usable exit at the direction of a flight attendant?  Yes No
30. Did you select an exit and then change your mind?  Yes No If yes, explain
31. If you used an over-wing exit, how did you get off the wing?  Inflatable slide Slid down back of wing Jumped off front of wing Not Applicable  Other
32. If you used an over-wing exit, did you place the exit door inside the aircraft?  Yes No Not Applicable
33. If you used an over-wing exit, did you see any arrows indicating direction to get off the wing?  Yes No Not Applicable
Carry-on Baggage
34. Did you have carry-on baggage (count purse, computers, backpack etc. each as one item)?  No properties one bag 2 bags 3 bags more than 3 bags
35. Did you have to gate check a bag you were planning to carry on?  Yes No
36. Where did you store your:  Purse: Under seat Overhead bin Closet Other  Briefcase: Under seat Overhead bin Closet Other  Computer: Under seat Overhead bin Closet Other  Suitcase 1: Under seat Overhead bin Closet Other  Suitcase 2: Under seat Overhead bin Closet Other
37. Did you attempt to take any carry-on items with you during the evacuation?  Yes No
If no skip to item 42
38. What items did you need to take?  Medicines Money/wallet/credit cards Car/House key Clothes Camera Computer  Job related items Sentimental items Other

39. Where were the items stored?	
Under seat Overhead bin Closet Other	
40. What happened to any carry-on bags you took with you during the evacuation?  Taken by flight attendant Placed in a seat Returned to overhead bin  Dropped to floor Carried down slide/out wing Other	
41. Did other passengers attempt to take carry-on items with themselves?  Yes No	
42. Did passengers retrieving carry-on luggage slow the evacuation?  Yes No I don't recall seeing anyone	
43. Did passengers argue with flight attendants over retrieving carry-on luggage during the evacuation?  Yes No I didn't see. We were rushing to get of.	
Emergency Slides	
44. Did you use an evacuation slide?  Yes [No If No, skip to item 52 Slide deployed but was flapping in wind to since he have close to ground we just stepped 45. Was a flight attendant at the doorway giving directions?  Yes No I don't recall. It must be chaotic.	I imped
46. Did you he sitate before getting on slide? I did his take + determined the stide was Yes \( \sigma \text{No If no skip to item 49} \) I did his take + determined the stide was innestentie due to wind, so did not go on	s 31 jle.
47. Why did you hesitate? (Check all that apply)  Did not know what to do X Concerned about injury Concerned about landing on another person  Concerned slide might deflate Concerned about going over side of slide Afraid of heights  Slide looked too steep X Other I was corrying my daughter t didn't want to  Fall t wasn't necessary due to close ne ss to get  48. How did you get on the slide?	
Jumped Sat down then slid Was pushed by another person	
49. What happened at the bottom of the slide? (Check all that apply)  Landed on feet Landed on feet and tumbled over Landed on backside Landed on another passenger  Another passenger landed on me Someone caught me Other	
50. Did anyone give you instructions at the bottom of the slide?  Yes No	
51. If yes, who gave you instructions?  Crewmember Fire fighter Another passenger Other	
Passenger Behavior  52. Did you experience any delay in getting into the aisle?  [No No Aisles Filled aurkly. There has some pushing.	
If yes, describe Aisles tilled quickly. There has some pushing.	***************************************
53. Did you bump your head on the overhead bins?  Yes No  If yes, how did this affect your ability to evacuate the aircraft?	
	A CAST

Yes X No	
55. Did you see	anyone climb over the seats?  Two forwards back so didn't see much of other is behavior.
56. Did you see ∑Yes □ N	e anyone climb over the seats?  o I was forwards back so didn't see much of others cany passengers pushing other passengers? o People behind me were pushing a little
57. Did you ge Y Yes N	pushed?
58. Did you pu	
59. Were there	any disputes among passengers during the evacuation?  Don't know
to the exit)? Yes N	ve to wait behind slow moving passengers (i.e. was the passenger in front of you moving slower than the line of you moving slower than the line why they were moving slowly.
61. Did you co	nsider another exit because of slow moving lines?
62. Were you t	raveling with anyone?  To If no skip to item 67
63. With whon Spouse	n were you traveling? (Check all that apply) Baby (Under 2 yrs.) Young child (2-10 yr.) Coworker Friend Other  2 Kids
64. If you were	traveling with a child, were you using a child safety seat?
	neated with your companion(s)?
66. Did you ev Yes \sum N	acuate with your traveling companion(s)?
spent on the 5 CO	ortion of your evacuation was spent on: (Please indicate what percent of your time during the evacuation was e following activities: The total should add to 100%) tetting out of your seat (including unfastening seat belt)  Moving from seat row into aisle coordinating with traveling companions tetrieving carry-on luggage Lil not retrieve any luggage/bass
+ 45 A + 20 C + 5 A	Moving up/down aisle Moving from aisle to exit  Opening exit (Zero if exit already open) I did not open  Moving through exit  Moving through exit  Moving through exit  Moving (Zero if you did not use a wing exit)  Total evacuation time

	Did any of the following slow your movement during the evacuation? (Check all that apply)  Seat tray Seatback in front of you Galley Bulkhead (Walls dividing cabin into sections)  Flight attendant seats Galley items (Soda cans, carts) Luggage fallen from overhead bins  Luggage passengers tried to take off plane Footrest Child Safety Seat Shoes Blankets  Headsets Broken cabin interior Overhead bins Curtains  Other Walls dividing cabin into sections)
59. ]	Other passengers in general were cooperative during the evacuation.  Strongly Disagree Disagree Neutral Agree Strongly Agree
70.	My physical size assisted me in the evacuation.  Strongly Disagree Disagree Agree Strongly Agree
71. ]	My physical condition assisted me in the evacuation.  Strongly Disagree Disagree Neutral Agree Strongly Agree
72. ]	My age assisted me in the evacuation.  Strongly Disagree Disagree Neutral Agree Strongly Agree
	Seat Belt Usage
73.	Was your seat belt fastened prior to the evacuation? Yes, Very Tight Yes, Moderately Tight Yes, Loose No Can't recall
	Did you have any difficulties unfastening your seat belt? Yes No
	Did unfastening your seat belt slow down your evacuation of the aircraft?  Yes No Seatbelt was not buckled
76.	Environment  Was there smoke in the cabin?  Yes No If no skip to question 79 I did not see any
	What was the intensity of the smoke?  Light Medium Heavy
	Were persons crawling or bent over to get below the smoke layer?  Yes No
	Did you notice the lights marking the exits? Yes No
80.	What was the position of the aircraft?  Upright  Inverted  On its side  Steep incline/decline  Slighty + ithed on belly
(V.) (V.)	Communication
81.	Who first informed you an evacuation was necessary? Pilot  Flight Attendant  Other Passenger Personal Decision
82. <b>X</b> 83.	At the time, did you know why an evacuation was necessary?  Yes \[ \begin{align*} No The crash time in window was a prefty obvious indicator that evacuation was absolutely necessary.  Did the flight attendants give you any instructions just prior to the evacuation?  Yes \[ \begin{align*} No Not enough time Fight attendant at door has telling people to
	Did the flight attendants go through the cabin prior to landing to prepare for the evacuation?

85. Did you hear the flight attendants giving evacuation instructions during the evacuation?  Heard every word Some words difficult to hear Most words difficult to hear except for "b-
86. Did you understand the flight attendants' instructions?  Yes No WIA  exit door.
87. Did you remove your shoes during the evacuation?  Yes No If no skip to item 89
88. Why did you remove your shoes?  Flight attendant instructions I thought I had to Saw others removing shoes Other
89. How did the crew aid in your evacuation? (Check all that apply)  No aid Indicated the exits in use Shouted instructions  Assisted passengers from seat to aircraft exits Opening exits  Other
90. Did the crew assign you any duties (e.g., assist at the bottom of the slide)?  Yes No If yes, what were you asked to do and did you do the task.
91. Did you sustain any injuries prior to the evacuation?
Yes   No   If yes, describe the injuries, how they occurred and the effect they had on your evacuation   I mpacks + jolting covered my body to but arm rests to   Seat in front of me. scrapes / bruising on my elbon to arm.
Seat in front of me. scrapes / bruising on my elbon tom.
92. Did you sustain any injuries during the evacuation?  Yes No  If yes, describe the injuries, how they occurred and the effect they had on your evacuation
93. Did you sustain any injuries after the evacuation?  Yes No  If yes, describe the injuries, how they occurred and the effect they had on your evacuation
94. Describe the location of injuries suffered?  Wrist Ankle Leg Arm Back Face Head Other
95. Description of injuries suffered? (Check all that apply)  Sprain Fracture Concussion Broken Back Dislocation Strain  Burn Abrasions (Lacerations & Bruises) Smoke inhalation  Other
Post Evacuation Events  96. What did you do once you exited the plane?
You want did you do once you exhed the plane   I waited for friends/family to exit   I was assisted away from the plane   I waited other passengers in their evacuation   I waited near plane for help to arrive   Other

97. Did you notice any exterior aircraft lights illuminated?  Yes No
98. Were crewmembers or rescue personnel directing passengers on where to gather?  Yes No
99. Did all passengers meet at an area away from the airplane?  No, passengers were scattered \( \sum \) No, the passengers gathered at airplane  No, only a few passengers were grouped away from aircraft \( \sum \) Yes, passengers met away from the aircraft
100. How did you leave the site of the evacuation?  Walked to terminal Bussed to terminal Ambulance to hospital Other
Your Location
The attached diagram on the last page shows the floor plan of the aircraft.  The doors and exits are indicated by large arrows.
2001 ) 220 (60000) 22 E (7 rald daysher)
101. Your Seat Number II (Me), 22 F (450 old daughter)
Please indicate the following locations on the diagram.  If you know your exact seat position, place an "X" on that seat.
If you are NOT SURE of your seat, place a question mark on that seat.
Position of other known passengers (by name or description).
Show your route of escape (draw line from your seat to exit used).  Indicate the empty seats in your vicinity by placing "E" on that seat.
Use this floor diagram for any other information you consider important such as
location of fire in the cabin, breaks or holes in the fuselage or cabin wall, etc.
Personal Information
102.Have you ever had to evacuate an aircraft before?  Yes No
103.Age 35 104.Height 5'6"
104.Height <u>5 1 6 "</u>
105.Weight 155
106.Gender  Male Female
107.Do you wear corrective lenses?  Yes No
108. Were you wearing your corrective lenses during this flight?  Yes No
109. Did you lose your corrective lenses during the event that caused the evacuation?  Yes No Almost fell off
110.Had you consumed any alcohol in the 8 hours prior the evacuation?  Yes No
111.Prior to departure, was your ability to evacuate affected by any of the following:  Vision Hearing Age Injury Recent surgery Cane  Other

112. How often do you travel by air?  First flight Less than 1 flight per year 1 to 2 flights per year 3 to 6 flights per year  More than 6 flights per year
113. Aviation Experience Commercial Pilot Private Pilot Shore None
Final Thoughts
Thank you for completing the above items. The Safety Board welcomes any comments on what was helpful during the evacuation and what improvements or changes to the design and operation of safety equipment you might suggest. Feel free to discuss items such as the equipment used, instructions given, crew, passengers or any other area you think is important. Use additional paper if needed.
I fly often it definitely feelt me were off the ground, even if it may very briefly, or at least the front of the air coaft was off the ground. It was at that fine that it felt we recred sharply off to the left, but it still felt Smooth (not burns) -but definitely not normal. It Then
the impacts started, burping hard several times until
During most of this time I noticed a the grange blaze
in the window on right, hand side of an airwaft.
The blaze has definitely there before plane stopped.

Continental Airlines
Flight 1404
Denver International Airport,
Denver, CO
December 20, 2008
Boeing 737-500

#### Directions:

The diagram to the right shows all the passenger seats on the airplane. The top of the diagram is the front of the airplane. The arrows represent emergency exits. Please complete items 1. and 2. below:

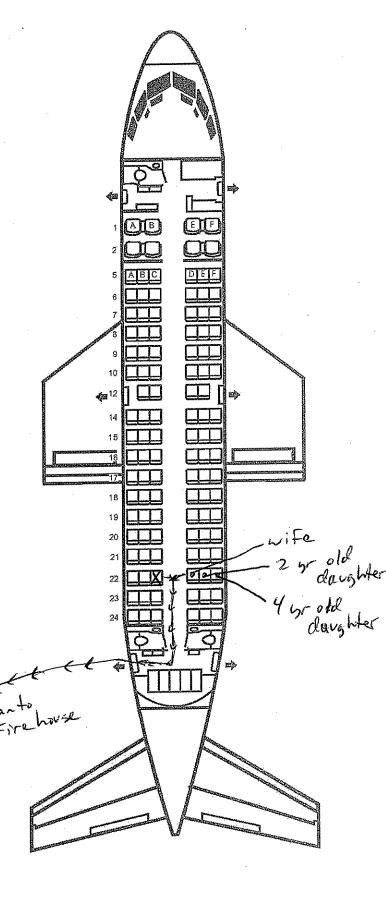
1. On the diagram to the right, please draw an "X" on your seat, and then draw a line from the "X" that shows the path and exit you used to evacuate the airplane.

Example: X ——

2. I was seated in seat

Example: 14D

Thank you for taking the time to complete the questionnaire. If you have any questions or comments, please call 202-314-6363.



## NATIONAL TRANSPORTATION SAFETY BOARD Washington D.C. 20594

### PASSENGER QUESTIONNAIRE

The mission of the National Transportation Safety Board is to prevent accidents and save lives in transportation. We are tasked with investigating transportation accidents and incidents, determining the probable cause, and making recommendations to prevent them from happening again. Passengers provide valuable information to our investigations; however, it is often impossible to individually interview each passenger from a particular flight. Therefore, this form has been developed to obtain important safety information from passengers in all types of incidents and accidents. You may discover that some of the questions are not applicable to the event you experienced. The form should require approximately 20 minutes of your time to complete. If you should have any questions about any aspects of this questionnaire or its use please feel free to contact Mark George at 202-314-6363. Thank you for your assistance in this investigation.

George at 202-314-6363. Thank you for your assistance in this investigation.
Safety Briefing
1. How were the preflight safety instructions presented? (Check all that apply)  [X] Flight Attendant
2. How much of the preflight Safety Presentation did you watch?  ☐ All ☐ 75% ☐ 50% ☐ 25% ☐ None (If All go to question 4)
3. Indicate why you did not watch the whole presentation (check all that apply).  Seen it before Obstructed view Distracted by child Distracted by other person  It's basic knowledge Listening to music/audio tapes Reading Sleeping Too long  Other
<ul> <li>How well could you hear the presentation?</li> <li>☐ Heard every word</li> <li>☐ Some words difficult to hear</li> <li>☑ Most words difficult to hear</li> </ul>
5. Is English your primary language?  ☐ Yes ☑ No
6. Did the pre-flight safety presentation help during the evacuation?  Yes No  Explain: I have traveled many times before, so I knew where the closest exit was located. Besides, we were seated towards the end of the plane. We fact that the plane was on fire while it write. The runway made it unclear if we were going to survive. Common the ungent of the plane as quick as bosside and following those in front of us was compassionally was more the horm.  7. Was the pre-flight briefing presented in a manner that indicated the importance of listening to the briefing?  Yes No  Explain: Unfortunately the briefing has become very mand to pay attention.  and when traveling with chilelinen, its very hard to pay attention.
8. When did you read the safety instruction card in the seatback in front of you?  Prior to flight During pre-flight briefing In-flight Did not read  If you read the safety card skip to item 10

9. Why did you not read the safety card?  Read it before Could not find Was not there Could not understand  Not important Other
10. Did the safety card information help you in the evacuation?  Yes No
Explain: we were scated towards the end of the plane, so we already know where to go.
11. What changes would you recommend to improve the safety instructions? (Either the presentation or safety card)
Emergency Exits
12. When did you look for the emergency exit(s) closest to your seat?  During boarding During the pre-flight briefing After the preflight briefing but before the evacuation  During the evacuation
13. Where did you look for an exit? (Check all that apply)  In front of me Behind me Left of me Right of me
14. Prior to the evacuation did you count the number of rows from your seat to an emergency exit?  ☐ Yes ☒ No
15. Were you seated in an emergency exit row?  Yes No If no skip to item 19
16. Did you receive any pre-flight instructions on your responsibilities in case of an evacuation?  Yes No
17. Did you receive a personal briefing by a flight attendant on your emergency exit responsibilities?  Yes No
18. Did you read the instructions on operating the exit?  Yes No
19. Did you open an exit yourself?  ☐ Yes ☑ No If no, skip to item 24
20. What caused you to open the exit?  Flight attendant P.A. announcement Personal assessment Other
21. Did you have any difficulties opening the exit?  Yes No Explain:
22. Did you use this exit?  Yes No
23. Did you open the exit while the aircraft was moving?  Yes No
24. When did you decide which exit to use?  Before the evacuation order was given As I left my seat As I traveled down the aisle  Other  Other
ALL ALL VIS ON PLANTAGO CYCLE HUNGERICA TOU GOLCEYT

25. For what reasons did you choose this exit? (Check all that apply)  I was called to the exit I was directed by cabin staff I It was the only available exit  The other exit was blocked I followed other passengers I It was the closest exit  Other
26. Were you directed away from a specific exit?  Yes No
27. Were you directed toward a specific exit?  Yes No it was all too quick, but the flight a Hendant that was at the rear of the plane opened the door really quick.  28. Did you follow these directions?  Yes No
29. Did you pass a usable exit at the direction of a flight attendant?  Yes \int No me fight attendant only opened the exit towns on the left  side of the plane
30. Did you select an exit and then change your mind?  Yes No  If yes, explain
31. If you used an over-wing exit, how did you get off the wing?  Inflatable slide Slid down back of wing Jumped off front of wing Not Applicable  Other
32. If you used an over-wing exit, did you place the exit door inside the aircraft?  Yes No No Applicable
33. If you used an over-wing exit, did you see any arrows indicating direction to get off the wing?  Yes No Not Applicable
Carry-on Baggage
34. Did you have carry-on baggage (count purse, computers, backpack etc. each as one item)?  No one bag 2 bags 3 bags more than 3 bags
35. Did you have to gate check a bag you were planning to carry on?  Yes No
36. Where did you store your:  Purse: Under seat Overhead bin Closet Other  Briefcase: Under seat Overhead bin Closet Other  Computer: Under seat Overhead bin Closet Other  Suitcase 1: Under seat Overhead bin Closet Other  Suitcase 2: Under seat Overhead bin Closet Other
37. Did you attempt to take any carry-on items with you during the evacuation?  Yes No Only my Children i picked my 3'byr old and my husband returned for our 4yr old.  If no skip to item 42
38. What items did you need to take?  Medicines Money/wallet/credit cards Car/House key Clothes Camera Computer  Job related items Sentimental items Other

39. Where were the items stored?  Under seat Overhead bin Other
40. What happened to any carry-on bags you took with you during the evacuation?  Taken by flight attendant Placed in a seat Returned to overhead bin  Dropped to floor Carried down slide/out wing Other
41. Did other passengers attempt to take carry-on items with themselves?  Yes No
42. Did passengers retrieving carry-on luggage slow the evacuation?  Yes No I did not see anyone doing it, were again was too concerned for my families safety  43. Did passengers argue with flight attendants over retrieving carry-on luggage during the evacuation?  Yes No Not that I saw
Emergency Slides  44. Did you use an evacuation slide?  Yes X No If No, skip to item 52
45. Was a flight attendant at the doorway giving directions?  Yes No
46. Did you hesitate before getting on slide?  Yes No If no skip to item 49
47. Why did you hesitate? (Check all that apply)  Did not know what to do  Concerned about injury  Concerned about landing on another person  Concerned slide might deflate  Concerned about going over side of slide  Afraid of heights  Slide looked too steep  Other
48. How did you get on the slide?  Use Jumped Sat down then slid Was pushed by another person
49. What happened at the bottom of the slide? (Check all that apply)  Landed on feet Landed on feet and tumbled over Landed on backside Landed on another passenger  Another passenger landed on me Someone caught me Other
50. Did anyone give you instructions at the bottom of the slide?  Yes No
51. If yes, who gave you instructions?  Crewmember Fire fighter Another passenger Other
Passenger Behavior  52. Did you experience any delay in getting into the aisle?  Yes No If yes, describe
53. Did you bump your head on the overhead bins?  Yes No  If yes, how did this affect your ability to evacuate the aircraft?  During the norrible ride a panel above us fell and I was able to push it away before it nit my daughters.

54. Did you climb over any seats during the evacuation?  Yes No
55. Did you see anyone climb over the seats?  Yes No Heard that some people did , but I did not see this
MAPPEN  56. Did you see any passengers pushing other passengers?  Yes No
57. Did you get pushed?  Yes No There was toom some pushing to the position.
57. Did you get pushed?  Yes No There was tood some pushing to get out, I believe we were all 'touching' so I guess were all everely get out of the evacuation?  Yes No Don't know
60. Did you have to wait behind slow moving passengers (i.e. was the passenger in front of you moving slower than the line to the exit)?  Yes No  If yes, explain why they were moving slowly.
61. Did you consider another exit because of slow moving lines?  ☐ Yes ☒ No
62. Were you traveling with anyone?  Yes No If no skip to item 67
63. With whom were you traveling? (Check all that apply)  Spouse Baby (Under 2 yrs.) Young child (2-10 yr.) Coworker Friend Other
64. If you were traveling with a child, were you using a child safety seat?  Yes No
65. Were you seated with your companion(s)?  X Yes No
66. Did you evacuate with your traveling companion(s)?  Yes No
67. What proportion of your evacuation was spent on: (Please indicate what percent of your time during the evacuation was spent on the following activities: The total should add to 100%)  Getting out of your seat (including unfastening seat belt)  However the following from seat row into aisle needed to unfasten myldawg nters seat belt  However the following from seat row into aisle needed to unfasten myldawg nters seat belt  However the following with traveling companions  However the following with traveling companions  However the following activities: The total should add to 100% of the following needed to unfasten myldawg nters seat belt  However the following into aisle needed to unfasten myldawg nters seat belt  However the following into aisle needed to unfasten myldawg nters seat belt  However the following into aisle needed to unfasten myldawg nters seat belt  However the following into aisle needed to unfasten myldawg nters seat belt  However the following into aisle needed to unfasten myldawg nters seat belt  However the following into aisle needed to unfasten myldawg nters seat belt  However the following into aisle needed to unfasten myldawg nters seat belt  However the following into aisle needed to unfasten myldawg nters seat belt  However the following into aisle needed to unfasten myldawg nters seat belt  However the following into aisle needed to unfasten myldawg nters seat belt  However the following into aisle needed to unfasten myldawg nters seat belt  However the following needed to unfasten myldawg nters seat belt  However the following needed to unfasten myldawg nters seat belt  However the following needed to unfasten myldawg nters seat belt  However the following needed to unfasten myldawg nters seat belt  However the following needed to unfasten myldawg nters seat belt  However the following needed to unfasten myldawg nters seat belt  However the following needed to unfasten myldawg nters seat belt  However the following needed to unfasten myldawg nters seat belt  However the followi

68. Did any of the following slow your movement during the evacuation? (Check all that apply)  Seat tray Seatback in front of you Galley Bulkhead (Walls dividing cabin into sections)  Flight attendant seats Galley items (Soda cans, carts) Luggage fallen from overhead bins  Luggage passengers tried to take off plane Footrest Child Safety Seat Shoes Blankets  Headsets Broken cabin interior Overhead bins Curtains  Other
69. Other passengers in general were cooperative during the evacuation.  Strongly Disagree Disagree Agree Strongly Agree
70. My physical size assisted me in the evacuation.  Strongly Disagree Disagree Neutral Agree Strongly Agree
71. My physical condition assisted me in the evacuation.  Strongly Disagree Disagree Neutral Agree Strongly Agree
72. My age assisted me in the evacuation.  Strongly Disagree Disagree Neutral Agree Strongly Agree
Seat Belt Usage  73. Was your seat belt fastened prior to the evacuation?  ☐ Yes, Very Tight  Yes, Moderately Tight  Yes, Loose  No  Can't recall
74. Did you have any difficulties unfastening your seat belt?  Yes No
75. Did unfastening your seat belt slow down your evacuation of the aircraft?  Yes No Seatbelt was not buckled
·
Environment  76. Was there smoke in the cabin?  Yes No If no skip to question 79 Laid see the fire obtaid the window next to my daughter. The fire storted soon after we left the 77. What was the intensity of the smoke? runway and way before the airplane came to Light Medium Heavy
78. Were persons crawling or bent over to get below the smoke layer?  Yes No
79. Did you notice the lights marking the exits?  Yes No
80. What was the position of the aircraft?    Upright   Inverted   On its side   Steep incline/decline   But 511914 Hited towards ful keft   Communication
81. Who first informed you an evacuation was necessary?
Pilot Flight Attendant Other Passenger Personal Decision
82. At the time, did you know why an evacuation was necessary?  Yes No
83. Did the flight attendants give you any instructions just prior to the evacuation?  Yes No Not enough time
84. Did the flight attendants go through the cabin prior to landing to prepare for the evacuation?  Yes No Not enough time we were faking off 50 they were 5i ting