Continental Airlines
Boeing 737-500
Denver International Airport
Denver, Colorado
December 20, 2008
DCA09MA021

National Transportation Safety Board Washington, DC

Survival Factors Group Chairman's Report

Attachment 1 A

Passenger Questionnaires

Pages 1 - 60

PASSENGER QUESTIONNAIRE

The mission of the National Transportation Safety Board is to prevent accidents and save lives in transportation. We are tasked with investigating transportation accidents and incidents, determining the probable cause, and making recommendations to prevent them from happening again. Passengers provide valuable information to our investigations; however, it is often impossible to individually interview each passenger from a particular flight. Therefore, this form has been developed to obtain important safety information from passengers in all types of incidents and accidents. You may discover that some of the questions are not applicable to the event you experienced. The form should require approximately 20 minutes of your time to complete. If you should have any questions about any aspects of this questionnaire or its use please feel free to contact Mark George at 202-314-6363. Thank you for your assistance in this investigation.

Safety Briefing 1. How were the preflight safety instructions presented? (Check all that apply)	
1. How were the preflight safety instructions presented? (Check all that apply) ☐ Flight Attendant	
2. How much of the preflight Safety Presentation did you watch? ☐ All ☐ 75% ☐ 50% ☑ 25% ☐ None (If All go to question 4)	
3. Indicate why you did not watch the whole presentation (check all that apply). Seen it before Obstructed view Distracted by child Distracted by other person It's basic knowledge Listening to music/audio tapes Reading Sleeping Too long Other	
4. How well could you hear the presentation? Heard every word Some words difficult to hear Most words difficult to hear	
5. Is English your primary language? Yes No	
6. Did the pre-flight safety presentation help during the evacuation? Yes No Explain:	- 4
7. Was the pre-flight briefing presented in a manner that indicated the importance of listening to the briefing? [] Yes [] No Explain:	
8. When did you read the safety instruction card in the seatback in front of you? Prior to flight During pre-flight briefing In-flight Did not read If you read the safety card skip to item 10	

9. Why did you not read the safety card? Read it before Could not find Was not there Could not understand Not important Other
10. Did the safety card information help you in the evacuation? Yes No Explain:
11. What changes would you recommend to improve the safety instructions? (Either the presentation or safety card)
Emergency Exits 12. When did you look for the emergency exit(s) closest to your seat? During boarding During the pre-flight briefing After the preflight briefing but before the evacuation During the evacuation
13. Where did you look for an exit? (Check all that apply) In front of me Behind me Left of me Right of me
14. Prior to the evacuation did you count the number of rows from your seat to an emergency exit? Yes No
15. Were you seated in an emergency exit row? Yes No If no skip to item 19
16. Did you receive any pre-flight instructions on your responsibilities in case of an evacuation? Yes X No
17. Did you receive a personal briefing by a flight attendant on your emergency exit responsibilities? Yes No
18. Did you read the instructions on operating the exit? Yes No
19. Did you open an exit yourself? Yes No If no, skip to item 24
20. What caused you to open the exit? Flight attendant P.A. announcement Personal assessment Other
21. Did you have any difficulties opening the exit? Yes No Explain:
22. Did you use this exit? Yes No
23. Did you open the exit while the aircraft was moving? Yes No
24. When did you decide which exit to use? Before the evacuation order was given As I left my seat As I traveled down the aisle Other

25. For what reasons did you choose this exit? (Check all that apply) I was called to the exit I was directed by cabin staff It was the only available exit The other exit was blocked I followed other passengers I was the closest exit Other
26. Were you directed away from a specific exit? Yes No
27. Were you directed toward a specific exit? Yes No
28. Did you follow these directions? Yes No
29. Did you pass a usable exit at the direction of a flight attendant? Yes No
30. Did you select an exit and then change your mind? Yes No If yes, explain
31. If you used an over-wing exit, how did you get off the wing? Inflatable slide Slid down back of wing Jumped off front of wing Not Applicable Other
32. If you used an over-wing exit, did you place the exit door inside the aircraft? Yes No Not Applicable
33. If you used an over-wing exit, did you see any arrows indicating direction to get off the wing? Yes No Not Applicable
Carry-on Baggage
34. Did you have carry-on baggage (count purse, computers, backpack etc. each as one item)? No one bag 2 bags 3 bags more than 3 bags
35. Did you have to gate check a bag you were planning to carry on? Yes No
36. Where did you store your: Purse: Under seat Overhead bin Closet Other Briefcase: Under seat Overhead bin Closet Other Computer: Under seat Overhead bin Closet Other Suitcase 1: Under seat Overhead bin Closet Other Suitcase 2: Under seat Overhead bin Closet Other
37. Did you attempt to take any carry-on items with you during the evacuation? X Yes □ No
If no skip to item 42
38. What items did you need to take? Medicines Money/wallet/credit cards Car/House key Clothes Camera Computer Job related items Sentimental items Other

39. Where were the items stored? Under seat
Taken by flight attendant Placed in a seat Returned to overhead bin Dropped to floor Carried down slide/out wing Other
Yes No
Yes No
Yes No
44. Did you use an evacuation slide? Yes
Yes
Yes
Did not know what to do
Jumped Sat down then slid Was pushed by another person 49. What happened at the bottom of the slide? (Check all that apply) Landed on feet Landed on feet and tumbled over Landed on backside Landed on another passenger Another passenger landed on me Someone caught me Other Nelpard Depart 50. Did anyone give you instructions at the bottom of the slide? Yes No 1. If yes, who gave you instructions? Other Crewmember Fire fighter Another passenger Other 52. Did you experience any delay in getting into the aisle? Yes No If yes, describe 53. Did you bump your head on the overhead bins? Yes No Yes Yes No Yes Yes No Yes Yes No Yes Yes Yes No Yes Yes Yes Yes Yes Yes Yes Yes Yes Yes Yes Yes Yes Yes Yes Yes Yes Yes Yes
Landed on feet Landed on feet and tumbled over Landed on backside Landed on another passenger Another passenger landed on me Someone caught me Other Nelpael by lout 50. Did anyone give you instructions at the bottom of the slide? Yes No St. If yes, who gave you instructions? Crewmember Fire fighter Another passenger Other Passenger Behavior 52. Did you experience any delay in getting into the aisle? Yes No If yes, describe St. Did you bump your head on the overhead bins? Yes No Yes No Yes No
Yes No
Crewmember Fire fighter Another passenger Other
52. Did you experience any delay in getting into the aisle? Yes No If yes, describe 53. Did you bump your head on the overhead bins? Yes No
53. Did you bump your head on the overhead bins? Yes No
Yes No
if yes, now did this affect your ability to evacuate the affectant?

para 	
54. Did you climb over any seats during the evacuation? Yes No	
55. Did you see anyone climb over the seats? Yes No	
56. Did you see any passengers pushing other passengers? Yes No	
57. Did you get pushed? Yes No	
58. Did you push anyone? Yes No	
59. Were there any disputes among passengers during the evacuation? Yes Don't know	
60. Did you have to wait behind slow moving passengers (i.e. was the passenger in front of you to the exit)? Yes X No	ou moving slower than the line
If yes, explain why they were moving slowly.	
61. Did you consider another exit because of slow moving lines? Yes No	
62. Were you traveling with anyone? Yes No If no skip to item 67	
63. With whom were you traveling? (Check all that apply) Spouse Baby (Under 2 yrs.) Young child (2-10 yr.) Coworker Friend	Other
64. If you were traveling with a child, were you using a child safety seat? Yes No	
65. Were you seated with your companion(s)? Yes X No	
66. Did you evacuate with your traveling companion(s)? Yes No	
67. What proportion of your evacuation was spent on: (Please indicate what percent of your to spent on the following activities: The total should add to 100%) Getting out of your seat (including unfastening seat belt) Moving from seat row into aisle Coordinating with traveling companions Retrieving carry-on luggage Moving up/down aisle Moving from aisle to exit Opening exit (Zero if exit already open) Moving through exit	ime during the evacuation was
+Getting off wing (Zero if you did not use a wing exit) =100 %Total evacuation time	
·	

68. Did any of the following slow your movement during the evacuation? (Check all that apply) Seat tray Seatback in front of you Galley Bulkhead (Walls dividing cabin into sections) Flight attendant seats Galley items (Soda cans, carts) Luggage fallen from overhead bins Luggage passengers tried to take off plane Footrest Child Safety Seat Shoes Blankets Headsets Broken cabin interior Overhead bins Curtains Other		
69. Other passengers in general were cooperative during the evacuation. ☐ Strongly Disagree ☐ Disagree ☐ Neutral ☐ Agree ☐ Strongly Agree		
70. My physical size assisted me in the evacuation. Strongly Disagree Disagree Neutral Agree Strongly Agree		
71. My physical condition assisted me in the evacuation. Strongly Disagree Neutral Agree Strongly Agree		
72. My age assisted me in the evacuation. Strongly Disagree Disagree Neutral X Agree Strongly Agree		
Seat Belt Usage 73. Was your seat belt fastened prior to the evacuation? Yes, Very Tight Yes, Moderately Tight Yes, Loose No Can't recall		
74. Did you have any difficulties unfastening your seat belt? Yes No		
75. Did unfastening your seat belt slow down your evacuation of the aircraft? Yes No Seatbelt was not buckled		
Environment		
Environment 76. Was there smoke in the cabin? Yes No If no skip to question 79		
76. Was there smoke in the cabin?		
76. Was there smoke in the cabin? Yes No If no skip to question 79 77. What was the intensity of the smoke?		
76. Was there smoke in the cabin? Yes No If no skip to question 79 77. What was the intensity of the smoke? Light Medium Heavy 78. Were persons crawling or bent over to get below the smoke layer?		
76. Was there smoke in the cabin? Yes No If no skip to question 79 77. What was the intensity of the smoke? Light Medium Heavy 78. Were persons crawling or bent over to get below the smoke layer? Yes No 79. Did you notice the lights marking the exits?		
76. Was there smoke in the cabin? Yes No If no skip to question 79 77. What was the intensity of the smoke? Light Medium Heavy 78. Were persons crawling or bent over to get below the smoke layer? Yes No 79. Did you notice the lights marking the exits? Yes No 80. What was the position of the aircraft?		
76. Was there smoke in the cabin? Yes No If no skip to question 79 77. What was the intensity of the smoke? Light Medium Heavy 78. Were persons crawling or bent over to get below the smoke layer? Yes No 79. Did you notice the lights marking the exits? Yes No 80. What was the position of the aircraft? Upright Inverted On its side Steep incline/decline Communication 81. Who first informed you an evacuation was necessary?		
76. Was there smoke in the cabin? Yes No If no skip to question 79 77. What was the intensity of the smoke? Light Medium Heavy 78. Were persons crawling or bent over to get below the smoke layer? Yes No 79. Did you notice the lights marking the exits? Yes No 80. What was the position of the aircraft? Upright Inverted On its side Steep incline/decline **Communication** 81. Who first informed you an evacuation was necessary? Pilot Flight Attendant Other Passenger Personal Decision 82. At the time, did you know why an evacuation was necessary?		

85. Did you hear the flight attendants giving evacuation instructions during the evacuation? Heard every word Some words difficult to hear Most words difficult to hear Heard nothing
86. Did you understand the flight attendants' instructions? Yes No
87. Did you remove your shoes during the evacuation? Yes No If no skip to item 89
88. Why did you remove your shoes? Flight attendant instructions I thought I had to Saw others removing shoes Other
89. How did the crew aid in your evacuation? (Check all that apply) No aid Indicated the exits in use Shouted instructions Directed passengers out exits Assisted passengers from seat to aircraft exits Opening exits Other
90. Did the crew assign you any duties (e.g., assist at the bottom of the slide)? Yes No If yes, what were you asked to do and did you do the task.
Injury 91. Did you sustain any injuries prior to the evacuation? Yes No If yes, describe the injuries, how they occurred and the effect they had on your evacuation Brokor back, unable to pat Arroyaft without Assistance
92. Did you sustain any injuries during the evacuation? Yes A-No If yes, describe the injuries, how they occurred and the effect they had on your evacuation
93. Did you sustain any injuries after the evacuation? Yes No If yes, describe the injuries, how they occurred and the effect they had on your evacuation
94. Describe the location of injuries suffered? Wrist Ankle Leg Arm Back Face Head Other
95. Description of injuries suffered? (Check all that apply) Sprain Fracture Concussion Dislocation Strain Burn Abrasions (Lacerations & Bruises) Smoke inhalation Other
Post Evacuation Events
96. What did you do once you exited the plane? I ran away from the airplane I waited for friends/family to exit I was assisted away from the plane I assisted other passengers in their evacuation I waited near plane for help to arrive Other

97. Did you notice any exterior aircraft lights illuminated? Yes No		
98. Were crewmembers or rescue personnel directing passengers on where to gather? XYes No		
99. Did all passengers meet at an area away from the airplane? No, passengers were scattered No, the passengers gathered at airplane No, only a few passengers were grouped away from aircraft Y, Yes, passengers met away from the aircraft		
100.How did you leave the site of the evacuation? Walked to terminal Bussed to terminal Ambulance to hospital Other		
Your Location		
The attached diagram on the last page shows the floor plan of the aircraft. The doors and exits are indicated by large arrows.		
101. Your Seat Number A		
Please indicate the following locations on the diagram. If you know your exact seat position, place an "X" on that seat. If you are NOT SURE of your seat, place a question mark on that seat. Position of other known passengers (by name or description). Show your route of escape (draw line from your seat to exit used). Indicate the empty seats in your vicinity by placing "E" on that seat. Use this floor diagram for any other information you consider important such as location of fire in the cabin, breaks or holes in the fuselage or cabin wall, etc.		
Personal Information		
102. Have you ever had to evacuate an aircraft before? Yes X No		
103.Age <u>51</u>		
104.Height		
105.Weight 135		
106.Gender Male Female		
107.Do you wear corrective lenses? Yes No		
108. Were you wearing your corrective lenses during this flight? Yes No		
109. Did you lose your corrective lenses during the event that caused the evacuation? Yes No		
110.Had you consumed any alcohol in the 8 hours prior the evacuation? Yes No		
111.Prior to departure, was your ability to evacuate affected by any of the following: Vision Hearing Age Injury Recent surgery Cane Other		

112. How often do you travel by air?
First flight Less than 1 flight per year 1 to 2 flights per year 3 to 6 flights per year
The fight of the state of the s
More than 6 flights per year
112 A visting Trumpulance
113.Aviation Experience
Commercial Pilot Private Pilot Flight Attendant Aviation Mechanic
Other None
Final Thoughts
Thank you for completing the above items. The Safety Board welcomes any comments on what was helpful during the
1 1 1 1 in an analysis of the desire and an aution of a fety againment year might averaged. Feel from to
evacuation and what improvements or changes to the design and operation of safety equipment you might suggest. Feel free to
discuss items such as the equipment used, instructions given, crew, passengers or any other area you think is important. Use
additional paper if needed.
additional paper if needed.
·
·

Continental Airlines
Flight 1404
Denver International Airport,
Denver, CO
December 20, 2008
Boeing 737-500

Directions:

The diagram to the right shows all the passenger seats on the airplane. The top of the diagram is the front of the airplane. The arrows represent emergency exits. Please complete items 1. and 2. below:

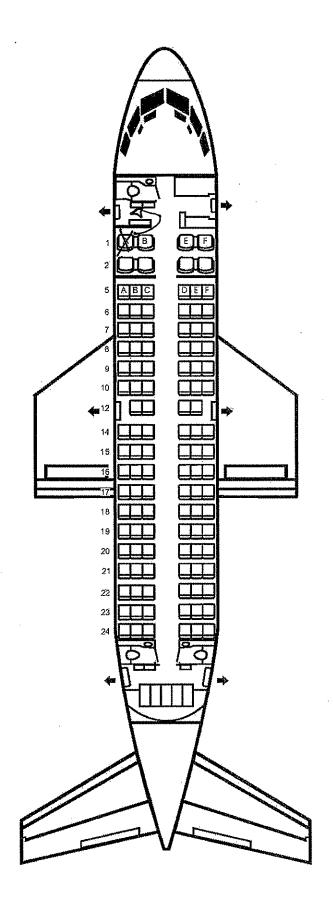
1. On the diagram to the right, please draw an "X" on your seat, and then draw a line from the "X" that shows the path and exit you used to evacuate the airplane.

Example: X —

2. I was seated in seat _____ A

Example: 14D

Thank you for taking the time to complete the questionnaire. If you have any questions or comments, please call 202-314-6363.



PASSENGER QUESTIONNAIRE

The mission of the National Transportation Safety Board is to prevent accidents and save lives in transportation. We are tasked with investigating transportation accidents and incidents, determining the probable cause, and making recommendations to prevent them from happening again. Passengers provide valuable information to our investigations; however, it is often impossible to individually interview each passenger from a particular flight. Therefore, this form has been developed to obtain important safety information from passengers in all types of incidents and accidents. You may discover that some of the questions are not applicable to the event you experienced. The form should require approximately 20 minutes of your time to complete. If you should have any questions about any aspects of this questionnaire or its use please feel free to contact Mark George at 202-314-6363. Thank you for your assistance in this investigation. Safety Briefing 1. How were the preflight safety instructions presented? (Check all that apply) recall,
I have
been on

9 flights
since the accordant
occurred. Flight Attendant Video Audio 2. How much of the preflight Safety Presentation did you watch? ☐ All ☐ 75% ☐ 50% ☐ 25% ☐ None (If All go to question 4) 3. Indicate why you did not watch the whole presentation (check all that apply). Seen it before Obstructed view Distracted by child Distracted by other person ☐ It's basic knowledge ☐ Listening to music/audio tapes ☐ Reading ☐ Sleeping ☐ Too long Other 4. How well could you hear the presentation? Heard every word Some words difficult to hear Most words difficult to hear 5. Is English your primary language? Yes No 6. Did the pre-flight safety presentation help during the evacuation? ☐ Yes ☐ No Explain: 7. Was the pre-flight briefing presented in a manner that indicated the importance of listening to the briefing? Yes No Explain: 8. When did you read the safety instruction card in the seatback in front of you? Prior to flight During pre-flight briefing In-flight Did not read If you read the safety card skip to item 10

9. Why did you not read the safety card? Read it before Could not find Was not there Could not understand Not important Other
10. Did the safety card information help you in the evacuation? Yes No Explain:
11. What changes would you recommend to improve the safety instructions? (Either the presentation or safety card) Presentation - Include briefing on how to "brace" for A crash
Emergency Exits 12. When did you look for the emergency exit(s) closest to your seat?
During boarding During the pre-flight briefing After the preflight briefing but before the evacuation During the evacuation
13. Where did you look for an exit? (Check all that apply) In front of me Behind me Left of me Right of me
14. Prior to the evacuation did you count the number of rows from your seat to an emergency exit? Yes No
15. Were you seated in an emergency exit row? Yes No If no skip to item 19
16. Did fourteceive any pre-flight instructions on your responsibilities in case of an evacuation? Yes TVO
17. Did you receive a personal briefing by a flight attendant on your emergency exit responsibilities? Yes No
18. Did you read the instructions on operating the exit? Yes No
19. Did you open an exit yourself? Yes No If no, skip to item 24
20. What caused you to open the exit? Flight attendant P.A. announcement Personal assessment Other
21. Did you have any difficulties opening the exit? Yes No Explain:
22. Did you use this exit? Yes No
23. Did you open the exit while the aircraft was moving? Yes No
24. When did you decide which exit to use? Before the evacuation order was given As I left my seat As I traveled down the aisle Other

25. For what reasons did you choose this exit? (Check all that apply) I was called to the exit I was directed by cabin staff I that apply The other exit was blocked I followed other passengers Other
26. Were you directed away from a specific exit? Yes No
27. Were you directed toward a specific exit? Yes No
28. Did you follow these directions? Yes No
29. Did you pass a usable exit at the direction of a flight attendant? Yes No
30. Did you select an exit and then change your mind? Yes No If yes, explain
31. If you used an over-wing exit, how did you get off the wing? Inflatable slide Slid down back of wing Jumped off front of wing Not Applicable Other Down
32. If you used an over-wing exit, did you place the exit door inside the aircraft? Yes No Not Applicable
33. If you used an over-wing exit, did you see any arrows indicating direction to get off the wing? Yes No Not Applicable
Carry-on Baggage 34. Did you have carry-on baggage (count purse, computers, backpack etc. each as one item)? No one bag 2 bags 3 bags more than 3 bags
35. Did you have to gate check a bag you were planning to carry on? Yes No
36. Where did you store your: Purse: Under seat Overhead bin Closet Other Briefcase: Under seat Overhead bin Closet Other Computer: Under seat Overhead bin Closet Other Suitcase 1: Under seat Overhead bin Closet Other Suitcase 2: Under seat Overhead bin Closet Other
37. Did you attempt to take any carry-on items with you during the evacuation? Yes No
If no skip to item 42
38. What items did you need to take? Medicines Money/wallet/credit cards Car/House key Clothes Camera Computer Job related items Sentimental items Other

39. Where were the items stored? Under seat Overhead bin Closet Other
40. What happened to any carry-on bags you took with you during the evacuation? Taken by flight attendant Placed in a seat Returned to overhead bin Dropped to floor Carried down slide/out wing Other
41. Did other passengers attempt to take carry-on items with themselves? Yes No
42. Did passengers retrieving carry-on luggage slow the evacuation? Yes No _ Not That I Saw
43. Did passengers argue with flight attendants over retrieving carry-on luggage during the evacuation? Yes No - Not That I SAW
Emergency Slides 44. Did you use an evacuation slide? Yes No If No, skip to item 52
45. Was a flight attendant at the doorway giving directions? Yes No
46. Did you hesitate before getting on slide? Yes No If no skip to item 49
47. Why did you hesitate? (Check all that apply) Did not know what to do Concerned about injury Concerned about landing on another person Concerned slide might deflate Concerned about going over side of slide Afraid of heights Slide looked too steep Other
48. How did you get on the slide? Jumped Sat down then slid Was pushed by another person
49. What happened at the strom of the slide? (Check all that apply) Landed on feet Landed on feet and tumbled over Landed on backside Landed on another passenger Another passenger landed on me Someone caught me Other Stroke
50. Did anyone give you instructions at the bottom of the slide? Yes No - SHOULD HAVE RUN DIWN IT. - ENOZO UP ROLLING OFF SIOZ
Yes No - ENOZO UP ROLLING OFF SIOZ TO GET OFF SLIOZ - TO PAULO 51. If yes, who gave you instructions? - MURG PASSING IN JUMPING ON ME
Passenger Behavior 52. Did you experience any delay in getting into the aisle? Yes Pho If yes, describe
53. Did you bump your head on the overhead bins? Yes No If yes, how did this affect your ability to evacuate the aircraft?

54. Did you climb over any seats during the evacuation? Yes No
55. Did you see anyone climb over the seats? Yes No
56. Did you see any passengers pushing other passengers? Yes No
57. Did you get pushed? Yes No
58. Did you push anyone? Yes No
59. Were there any disputes among passengers during the evacuation? Yes No Don't know
60. Did you have to wait behind slow moving passengers (i.e. was the passenger in front of you moving slower than the line to the exit)? Yes No If yes, explain why they were moving slowly.
61. Did you consider another exit because of slow moving lines? Yes No
62. Were you traveling with anyone? Yes No If no skip to item 67
63. With whom were you traveling? (Check all that apply) Spouse Baby (Under 2 yrs.) Young child (2-10 yr.) Coworker Friend Other
64. If you were traveling with a child, were you using a child safety seat? Yes No
65. Were you seated with your companion(s)? Yes No
66. Did you evacuate with your traveling companion(s)? Yes No
67. What proportion of your evacuation was spent on: (Please indicate what percent of your time during the evacuation was spent on the following activities: The total should add to 100%) 10 Getting out of your seat (including unfastening seat belt) 40 Moving from seat row into aisle Coordinating with traveling companions Retrieving carry-on luggage
+35 Moving up/down aisle +35 Moving from aisle to exit
+ O Opening exit (Zero if exit already open) + O Moving through exit
+ O Getting off wing (Zero if you did not use a wing exit) = 100 % Total evacuation time
1 Car Cyactation time

1.7
68. Did any of the following slow your movement during the evacuation? (Check all that apply) Seat tray Seatback in front of you Galley Bulkhead (Walls dividing cabin into sections) Flight attendant seats Galley items (Soda cans, carts) Luggage fallen from overhead bins Luggage passengers tried to take off plane Footrest Child Safety Seat Shoes Blankets Headsets Broken cabin interior Overhead bins Curtains Other
69. Other passengers in general were cooperative during the evacuation. Strongly Disagree Disagree Neutral Agree Strongly Agree
70. My physical size assisted me in the evacuation. Strongly Disagree Disagree Neutral Agree Strongly Agree
71. My physical condition assisted me in the evacuation. Strongly Disagree Disagree Neutral Agree Strongly Agree
72. My age assisted me in the evacuation. Strongly Disagree Disagree Neutral Agree Strongly Agree
Seat Belt Usage 73. Was your seat belt fastened prior to the evacuation? Yes, Very Tight Yes, Moderately Tight Yes, Loose No Can't recall
74. Did you have any difficulties unfastening your seat belt? Yes No
75. Did unfastening your seat belt slow down your evacuation of the aircraft? Yes No Seatbelt was not buckled
HAVIOTA CONTRACTOR OF THE PROPERTY OF THE PROP
The Fine Teracual of the cabin? Yes No If no skip to question to the fine Teracual of the fi
76. Was there smoke in the cabin?
76. Was there smoke in the cabin? Yes No If no skip to question 79 Not At the time I evacuated 77. What was the intensity of the smoke?
76. Was there smoke in the cabin? Yes No If no skip to question 79 77. What was the intensity of the smoke? Light Medium Heavy 78. Were persons crawling or bent over to get below the smoke layer?
76. Was there smoke in the cabin? Yes No If no skip to question 79 77. What was the intensity of the smoke? Light Medium Heavy 78. Were persons crawling or bent over to get below the smoke layer? Yes No 79. Did you notice the lights marking the exits?
76. Was there smoke in the cabin? Yes
76. Was there smoke in the cabin? Yes No If no skip to question? 77. What was the intensity of the smoke? Light Medium Heavy 78. Were persons crawling or bent over to get below the smoke layer? Yes No 79. Did you notice the lights marking the exits? Yes No 80. What was the position of the aircraft? Upright Inverted On its side Steep incline/decline
76. Was there smoke in the cabin? Yes
76. Was there smoke in the cabin? Yes No If no skip to question? What was the intensity of the smoke? Light Medium Heavy 78. Were persons crawling or bent over to get below the smoke layer? Yes No 99. Did you notice the lights marking the exits? Yes No 80. What was the position of the aircraft? Upright Inverted On its side Steep incline/decline Communication 81. Who first informed you an evacuation was necessary? Pilot Flight Attendant Other Passenger Personal Decision 82. At the time, did you know why an evacuation was necessary?

85. Did you hear the flight attendants giving evacuation instructions during the evacuation? Heard every word Most words difficult to hear Heard nothing
86. Did you understand the flight attendants' instructions? Yes No
87. Did you remove your shoes during the evacuation? Yes No If no skip to item 89
88. Why did you remove your shoes? Flight attendant instructions I thought I had to Saw others removing shoes Other
89. How did the crew aid in your evacuation? (Check all that apply) No aid Indicated the exits in use Shouted instructions Directed passengers out exits Assisted passengers from seat to aircraft exits Opening exits Other
90. Did the crew assign you any duties (e.g., assist at the bottom of the slide)? Yes No If yes, what were you asked to do and did you do the task.
and the state of t
91. Did you sustain any injuries prior to the evacuation? Yes No If yes, describe the injuries, how they occurred and the effect they had on your evacuation BRUISES, Compression FRACTURE OF TWO VENTIBREE
92. Did you sustain any injuries during the evacuation? Wes No If yes, describe the injuries, how they occurred and the effect they had on your evacuation Spanned Wist From Nation of Sint of Sciot.
93. Did you sustain any injuries after the evacuation? Yes No
If yes, describe the injuries, how they occurred and the effect they had on your evacuation
94. Describe the location of injuries suffered? Wrist Ankle Leg Arm Back Face Head Other
95. Description of injuries suffered? (Check all that apply) Sprain Fracture Concussion Broken Back Dislocation Strain Burn Abrasions (Lacerations & Bruises) Smoke inhalation Other
Post Evacuation Events 96. What did you do once you exited the plane?
I ran away from the airplane I waited for friends/family to exit I was assisted away from the plane I assisted other passengers in their evacuation I waited near plane for help to arrive Other

97. Ind you notice any exterior aircraft lights illuminated? Yes No
98. Were crewmembers or rescue personnel directing passengers on where to gather? Yes No No That I SAW
99. Did all passengers meet at an area away from the airplane? No, passengers were scattered No, the passengers gathered at airplane No, only a few passengers were grouped away from aircraft Yes, passengers met away from the aircraft
100.How did you leave the site of the evacuation? Walked to terminal Bussed to terminal Ambulance to hospital Other
Your Location
The attached diagram on the last page shows the floor plan of the aircraft. The doors and exits are indicated by large arrows.
101. Your Seat Number
Please indicate the following locations on the diagram. If you know your exact seat position, place an "X" on that seat. If you are NOT SURE of your seat, place a question mark on that seat. Position of other known passengers (by name or description). Show your route of escape (draw line from your seat to exit used). Indicate the empty seats in your vicinity by placing "E" on that seat. Use this floor diagram for any other information you consider important such as location of fire in the cabin, breaks or holes in the fuselage or cabin wall, etc.
Personal Information
102.Have you ever had to evacuate an aircraft before? Yes No
103.Age <u>50</u>
104.Height 60"
105.Weight 185 th
106.Gender Male Female
107 Do you wear corrective lenses? Yes No
108. Were you wearing your corrective lenses during this flight? Yes No
109.Did you lose your corrective lenses during the event that caused the evacuation? Yes Ao
110.Had you coasumed any alcohol in the 8 hours prior the evacuation? Yes No
111.Prior to departure, was your ability to evacuate affected by any of the following: Vision Hearing Age Injury Recent surgery Cane Other

112. How often do you travel by air? First flight Less than 1 flight per year 1 to 2 flights per year 3 to 6 flights per year More than 6 flights per year
113.Aviation Experience Commercial Pilot Private Pilot Flight Attendant Aviation Mechanic Other None
Final Thoughts
Thank you for completing the above items. The Safety Board welcomes any comments on what was helpful during the evacuation and what improvements or changes to the design and operation of safety equipment you might suggest. Feel free to discuss items such as the equipment used instructions given crew passengers or any other area you think is important. Use
additional paper if needed. Additional briefing is peeded ragarding how to brace onesolf in the event of A CLASH
· From the Throtte-Up" at the beginning
of the take of Parl, IT FELT AS IF the
PILLOTS NEVER HAD CONTROL OR THE BIRCHAFT.
- WIND GUST PUSHED THEE TO RIGHT/NOSE TO LITTS
- OVER COMPLETED TO PUBLET,
- OVER CORRECTED TO LEFT AND OFF The
Purasy.

Continental Airlines
Flight 1404
Denver International Airport,
Denver, CO
December 20, 2008
Boeing 737-500

Directions:

The diagram to the right shows all the passenger seats on the airplane. The top of the diagram is the front of the airplane. The arrows represent emergency exits. Please complete items 1, and 2, below:

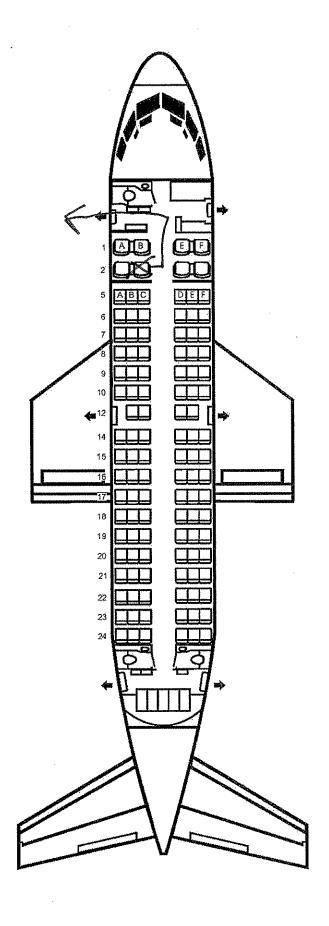
1. On the diagram to the right, please draw an "X" on your seat, and then draw a line from the "X" that shows the path and exit you used to evacuate the airplane.

Example: X —

2. I was seated in seat

Example: 14D

Thank you for taking the time to complete the questionnaire. If you have any questions or comments, please call 202-314-6363.



PASSENGER QUESTIONNAIRE

The mission of the National Transportation Safety Board is to prevent accidents and save lives in transportation. We are tasked with investigating transportation accidents and incidents, determining the probable cause, and making recommendations to prevent them from happening again. Passengers provide valuable information to our investigations; however, it is often impossible to individually interview each passenger from a particular flight. Therefore, this form has been developed to obtain important safety information from passengers in all types of incidents and accidents. You may discover that some of the questions are not applicable to the event you experienced. The form should require approximately 20 minutes of your time to complete. If you should have any questions about any aspects of this questionnaire or its use please feel free to contact Mark George at 202-314-6363. Thank you for your assistance in this investigation.

Safety Briefing
1. How were the preflight safety instructions presented? (Check all that apply) Flight Attendant Video Audio
2. How much of the preflight Safety Presentation did you watch? All 75% 50% 25% None (If All go to question 4)
3. Indicate why you did not watch the whole presentation (check all that apply). Seen it before Obstructed view Distracted by child Distracted by other person It's basic knowledge Listening to music/audio tapes Reading Sleeping Too long Other
4. How well could you hear the presentation? Heard every word Some words difficult to hear Most words difficult to hear
5. Is English your primary language? Yes No
6. Did the pre-flight safety presentation help during the evacuation? If Yes \(\sum \) No Explain: I m legally bland and the flight attended breed me personally as I boarded the plane first. There her when my leavest out was and strength on the as I has in Seat 6A. She gave me and the rice ssory info I fly four pays attention to these large as I am a teacher and an regardist leave the last people out safely.
7. Was the pre-flight briefing presented in a manner that indicated the importance of listening to the briefing? [Yes No bid we where the exit was
8. When did you read the safety instruction card in the seatback in front of you? Prior to flight During pre-flight briefing In-flight Did not read If you read the safety card skip to item 10

9. Why did you not read the safety card? Read it before Could not find Was not there Could not understand Not important Other Fight attended by Could not understand
10. Did the safety card information help you in the evacuation?
Explain: HAD AN FDEA Where Shots here
Explain: (A) AN Ayer Well Similar
11. What changes would you recommend to improve the safety instructions? (Either the presentation or safety card)
Emergency Exits 12. When did you look for the emergency exit(s) closest to your seat?
During boarding During the pre-flight briefing After the preflight briefing but before the evacuation During the evacuation
13. Where did you look for an exit? (Check all that apply) In front of me Behind me Left of me Right of me
14. Prior to the evacuation did you count the number of rows from your seat to an emergency exit? Yes \sum No
15. Were you seated in an emergency exit row? Yes No If no skip to item 19
16. Did you receive any pre-flight instructions on your responsibilities in case of an evacuation? Yes No
17. Did you receive a personal briefing by a flight attendant on your emergency exit responsibilities? Yes No
18. Did you read the instructions on operating the exit? Yes No
19. Did you open an exit yourself? Yes No If no, skip to item 24
20. What caused you to open the exit? Flight attendant P.A. announcement Personal assessment Other
21. Did you have any difficulties opening the exit? Yes No Explain:
L'APANAN.
22. Did you use this exit? Yes No
23. Did you open the exit while the aircraft was moving? Yes No
24. When did you decide which exit to use? Before the evacuation order was given As I left my seat Other

25. For what reasons did you choose this exit? (Check all that apply) I was called to the exit I was directed by cabin staff I that apply I was the only available exit
The other exit was blocked I followed other passengers It was the closest exit Other
26. Were you directed away from a specific exit? Yes No
27. Were you directed toward a specific exit? Yes No
28. Did you follow these directions?
29. Did you pass a usable exit at the direction of a flight attendant? Yes No
30. Did you select an exit and then change your mind? Yes No If yes, explain
31. If you used an over-wing exit, how did you get off the wing? Inflatable slide Slid down back of wing Jumped off front of wing Not Applicable Other
32. If you used an over-wing exit, did you place the exit door inside the aircraft? Yes No Not Applicable
33. If you used an over-wing exit, did you see any arrows indicating direction to get off the wing? Yes No Not Applicable
Carry-on Baggage
34. Did you have carry-on baggage (count purse, computers, backpack etc. each as one item)? No one bag 2 bags 3 bags more than 3 bags
35. Did you have to gate check a bag you were planning to carry on? Yes No
36. Where did you store your: Purse: Under seat Overhead bin Closet Other Briefcase: Under seat Overhead bin Closet Other Computer: Under seat Overhead bin Closet Other Suitcase 1: Under seat Overhead bin Closet Other Suitcase 2: Under seat Overhead bin Closet Other
37. Did you attempt to take any carry-on items with you during the evacuation? Yes \sum No
If no skip to item 42
38. What items did you need to take? Medicines Money/wallet/credit cards Car/House key Clothes Camera Computer Job related items Sentimental items Other My (Vol)

39. Where were the items stored? Under seat Overhead bin Closet Other
40. What happened to any carry-on bags you took with you during the evacuation? Taken by flight attendant Placed in a seat Returned to overhead bing Dropped to floor Carried down slide/out wing Other
41. Did other passengers attempt to take carry-on items with themselves? Yes No I don't low. I was the last to get off **
42. Did passengers retrieving carry-on luggage slow the evacuation? Yes No See ON WO Glove.
43. Did passengers argue with flight attendants over retrieving carry-on luggage during the evacuation? Yes No See above by Swer
Emergency Slides 44. Did you use an evacuation slide? Yes No If No, skip to item 52
45. Was a flight attendant at the doorway giving directions? Yes No
46. Did you hesitate before getting on slide? Yes No If no skip to item 49
47. Why did you hesitate? (Check all that apply) Did not know what to do Concerned about injury Concerned about landing on another person Concerned slide might deflate Concerned about going over side of slide Afraid of heights Slide looked too steep Other I'm Gally hand, Coulon't See to last; I was donn't be slide? 48. How did you get on the slide? Jumped Sat down then slid Was pushed by another person
49. What happened at the bottom of the slide? (Check all that apply) Landed on feet Landed on feet and tumbled over Landed on backside Landed on another passenger Another passenger landed on me Someone caught me Other Trippe and landed in a
Yes No
51. If yes, who gave you instructions? The continue of the later of
If yes, describe Every body Ran of I was extalone in front struggling to get my Seat bett whiched. I evan truggling at the wrong end.
53. Did you bump your head on the overhead bins? Yes No If yes, how did this affect your ability to evacuate the aircraft?

54. Did yo	ou climb over any seats during the evacuation? No
t	ou see anyone climb over the seats? No
	ou/see any passengers pushing other passengers? No
57. Did yo	by get pushed?
58. Did y	ou push anyone? No
	there any disputes among passengers during the evacuation? No Don't know
to the exit	
p	you consider another exit because of slow moving lines? No
62. Were	you traveling with anyone? No If no skip to item 67
63. With	whom were you traveling? (Check all that apply) se Baby (Under 2 yrs.) Young child (2-10 yr.) Coworker Friend Other
64. If yo	u were traveling with a child, were you using a child safety seat?
65. Were	e you seated with your companion(s)?
66. Did	you evacuate with your traveling companion(s)?
spen + + + + + + + + + + + + + + + + + + +	Moving from aisle to exit Opening exit (Zero if exit already open) Moving through exit Office Getting off wing (Zero if you did not use a wing exit)

68. Did any of the following slow your movement Seat tray Seatback in front of you Go Flight attendant seats Galley items (Soda Luggage passengers tried to take off plane Headsets Broken cabin interior Ov Other	Galley Bulkhead (Walls a cans, carts) Luggage Child Safe erhead bins Curtains	dividing cabin into sections)
69. Other passengers in general were cooperative. Strongly Disagree Disagree	e during the evacuation. Neutral	Strongly Agree
70. My physical size assisted the in the evacuation Strongly Disagree Disagree	on. Neutral Magree	Strongly Agree
71. My physical condition assisted me in the eva	cuation. Neutral Agree	Strongly Agree
72. My age assisted me in the evacuation. Strongly Disagree Disagree	Neutral Agree	Strongly Agree
	Seat Belt Usage	
73. Was your seat belt fastened prior to the evac Yes, Very Tight Yes, Moderately Tight	Yes, Loose No	Can't recall
74. Did you have any difficulties unfastening yo Yes No	our seat belt?	•
75. Did unfastening your seat belt slow down your Yes No Seatbelt was not buckled	our evacuation of the aircraft	?
	Environment	
76. Was there smoke in the cabin? Yes No If no skip to question 79 TWS M THE CLOSH 77. What was the intensity of the smoke? Light Medium Heavy	sæ aysnoke.	
78. Were persons crawling or bent over to get b	elow the smoke layer?	
79. Did you notice the lights marking the exits? No		
80. What was the position of the aircraft? Upright Inverted On its side	Steep incline/decline	
	Communication	
81. Who first informed you an evacuation was a Pilot Flight Attendant Other Pass	necessary?	
	necessary? enger	
Pilot Flight Attendant Other Pass 82. At the time, did you know why an evacuation	necessary? enger Personal Decision on was necessary? uctions just prior to the evac	on WOONE

85. Did you hear the flight attendants giving evacuation instructions during the evacuation? Heard every word Some words difficult to hear Most words difficult to hear Heard nothing
86. Did you understand the flight attendants' instructions? Yes No
87. Did you remove your shoes during the evacuation? Yes No If no skip to item 89
88. Why did you remove your shoes? Flight attendant instructions
89. How did the crew aid in your evacuation? (Check all that apply) No aid Indicated the exits in use Shouted instructions Directed passengers out exits Assisted passengers from seat to aircraft exits Dopening exits Other ASI State I Show NONE head no one that a first attracted did come but
head no one but a flight attendant did come but 90. Did the crew assign you any duties (e.g., assist at the bottom of the slide)? To check to See I pluse was clear If yes, what were you asked to do and did you do the task. And the me to get off the Mare
Injury design to the control of the
91. Did you sustain any injuries prior to the evacuation? Yes No If yes, describe the injuries, how they occurred and the effect they had on your evacuation
92. Did you sustain any injuries during the evacuation?
Yes No If yes, describe the injuries, how they occurred and the effect they had on your evacuation
93. Did you sustain any injuries after the evacuation?
Yes No If yes, describe the injuries, how they occurred and the effect they had on your evacuation Who as more was a was a way of was a way of the control
94. Describe the location of injuries suffered? Wrist Ankle Leg Arm Back Face Head Other
95. Description of injuries suffered? (Check all that apply) Sprain Fracture Concussion Broken Back Dislocation Burn Abrasions (Lacerations & Bruises) Smoke inhalation Other
Post Evacuation Events
96. What did you do once you exited the plane? I ran away from the airplane I waited for friends/family to exit I was assisted away from the plane I assisted other passengers in their evacuation I waited near plane for help to arrive Other

97. Did you notice any exterior aircraft lights illuminated? Yes No
98. Were crewmembers or rescue personnel directing passengers on where to gather? Yes No
99. Did all passengers meet at an area away from the airplane? No, passengers were scattered No, the passengers gathered at airplane No, only a few passengers were grouped away from aircraft Yes, passengers met away from the aircraft
100. How did you leave the site of the evacuation? Walked to terminal Bussed to terminal Ambulance to hospital Other Aled to The STATION With rescue personnel.
Your Location
The attached diagram on the last page shows the floor plan of the aircraft. The doors and exits are indicated by large arrows.
101. Your Seat Number
Please indicate the following locations on the diagram. If you know your exact seat position, place an "X" on that seat. If you are NOT SURE of your seat, place a question mark on that seat. Position of other known passengers (by name or description). Show your route of escape (draw line from your seat to exit used). Indicate the empty seats in your vicinity by placing "E" on that seat. Use this floor diagram for any other information you consider important such as location of fire in the cabin, breaks or holes in the fuselage or cabin wall, etc.
Personal Information
102. Have you ever had to evacuate an aircraft before? Yes No 103. Age
104. Height <u>5'3"</u>
105.Weight 166 /bS
106.Gender Male Female
107 Do you wear corrective lenses? Yes \sum No
108. Were you wearing your corrective lenses during this flight? Yes No
109.Did you lose your corrective lenses during the event that caused the evacuation? Yes No
110.Had you consumed any alcohol in the 8 hours prior the evacuation? Yes No
111.Prior to departure, was your ability to evacuate affected by any of the following: Vision Hearing Age Injury Recent surgery Cane Other

112. How often do you travel by air? First flight Less than 1 flight per year 1 to 2 flights per year 3 to 6 flights per year More than 6 flights per year
113. Aviation Experience Commercial Pilot Private Pilot Flight Attendant Aviation Mechanic Other None
Final Thoughts
Thank you for completing the above items. The Safety Board welcomes any comments on what was helpful during the evacuation and what improvements or changes to the design and operation of safety equipment you might suggest. Feel free to discuss items such as the equipment used, instructions given, crew, passengers or any other area you think is important. Use additional paper if needed.
1) The priot did not tell us what was happening.
2) the western had any tony to do with the
It would have been helpful, I sure one said of amounced
5) The crew wills no what to be seen in the fant. One I Atlentive was hurt labors to help when they are injured.
Passengers runicked and Ran one passenger asked
1) I just the just to get off in function the case back on to the hoe in fact of the case back
8) I los trym to get my seat bett un vicked,
There was some to the wides
and probsof the plane.

Continental Airlines
Flight 1404
Denver International Airport,
Denver, CO
December 20, 2008
Boeing 737-500

Directions:

The diagram to the right shows all the passenger seats on the airplane. The top of the diagram is the front of the airplane. The arrows represent emergency exits. Please complete items 1, and 2, below:

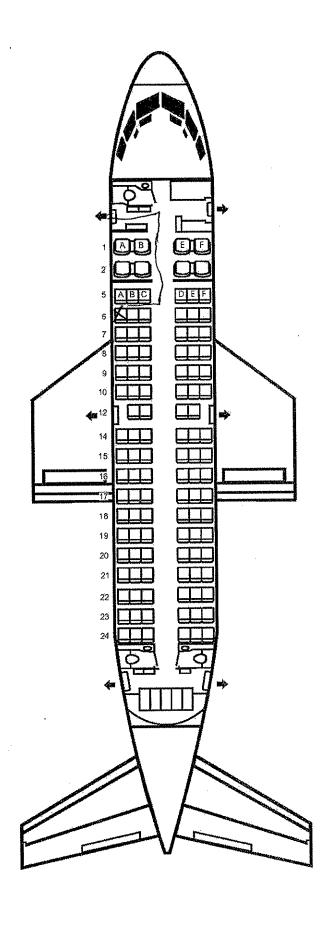
1. On the diagram to the right, please draw an "X" on your seat, and then draw a line from the "X" that shows the path and exit you used to evacuate the airplane.

Example: X —

2. I was seated in seat 6A

Example: 14D

Thank you for taking the time to complete the questionnaire. If you have any questions or comments, please call 202-314-6363.



PASSENGER QUESTIONNAIRE

The mission of the National Transportation Safety Board is to prevent accidents and save lives in transportation. We are tasked with investigating transportation accidents and incidents, determining the probable cause, and making recommendations to prevent them from happening again. Passengers provide valuable information to our investigations; however, it is often impossible to individually interview each passenger from a particular flight. Therefore, this form has been developed to obtain important safety information from passengers in all types of incidents and accidents. You may discover that some of the questions are not applicable to the event you experienced. The form should require approximately 20 minutes of your time to complete. If you should have any questions about any aspects of this questionnaire or its use please feel free to contact Mark George at 202-314-6363. Thank you for your assistance in this investigation.

Safety Briefing
1. How were the preflight safety instructions presented? (Check all that apply) Solution Flight Attendant Video Audio
2. How much of the preflight Safety Presentation did you watch? All 75% 50% 25% None (If All go to question 4)
3. Indicate why you did not watch the whole presentation (check all that apply). ☐ Seen it before ☑ Obstructed view ☐ Distracted by child ☐ Distracted by other person ☐ It's basic knowledge ☐ Listening to music/audio tapes ☐ Reading ☐ Sleeping ☐ Too long ☐ Other
4. How well could you hear the presentation? ☐ Heard every word ☐ Some words difficult to hear ☑ Most words difficult to hear
5. /Is English your primary language? Yes No
6. Did the fre-flight safety presentation help during the evacuation? Yes No Explain: I'm too little to see all of the way up Front.
7. Was the pre-flight briefing presented in a manner that indicated the importance of listening to the briefing? Yes No Explain: Could not hear or See (She was too far up.)
8. When did you read the safety instruction card in the seatback in front of you? 14 Prior to flight During pre-flight briefing In-flight Did not read If you read the safety card skip to item 10

9. Why did you not read the safety card? Read it before Could not find Was not there Could not understand Not important Other
10. Did the safety card information help you in the evacuation? Yes No Explain: T knew where the exits were.
11. What changes would you recommend to improve the safety instructions? (Either the presentation or safety card) Make flight attendents spread out around the plane and give presentation.
Emergency Exits 12. When did you look the emergency exit(s) closest to your seat? During boarding During the pre-flight briefing After the preflight briefing but before the evacuation During the evacuation Sorry
13. Where did you look for an exit? (Check all that apply) In front of me Behind me Left of me Right of me
14. Prior to the evacuation did you count the number of rows from your seat to an emergency exit? Yes No
15. Were you seated in an emergency exit row? Yes No If no skip to item 19
16. Did you eceive any pre-flight instructions on your responsibilities in case of an evacuation? Yes V No
17. Did you receive a personal briefing by a flight attendant on your emergency exit responsibilities? Yes V No
18. Did you read the instructions on operating the exit? Yes No
19. Did you open an exit yourself? Yes No If no, skip to item 24
20. What caused you to open the exit? ☐ Flight attendant ☐ P.A. announcement ☐ Personal assessment ☐ Other
21. Did you have any difficulties opening the exit? Yes No Explain:
22. Did you use this exit? Yes No
23. Did you open the exit while the aircraft was moving? Yes No
24. When did you decide which exit to use? Before the evacuation order was given As I left my seat As I traveled down the aisle Other

25. For what reasons did you choose this exit? (Check all that apply) I was called to the exit I was directed by cabin staff I was the only available exit (at the time) The other exit was blocked I followed other passengers I the closest exit Other
26. Were you directed away from a specific exit? Yes No
27 Were you directed toward a specific exit? Yes No
28/Did you follow these directions? Yes No
29. Did you pass a usable exit at the direction of a flight attendant? Yes No
30. Did you select an exit and then change your mind? Yes V No If yes, explain
31. If you used an over-wing exit, how did you get off the wing? Inflatable slide Slid down back of wing Jumped off front of wing Not Applicable Other
32. If you used an over-wing exit, did you place the exit door inside the aircraft? Yes No Not Applicable
33. If you used an over-wing exit, did you see any arrows indicating direction to get off the wing? Yes No Not Applicable
Carry-on Baggage
34. Did yow have carry-on baggage (count purse, computers, backpack etc. each as one item)? ☐ No ☑ one bag ☐ 2 bags ☐ 3 bags ☐ more than 3 bags
35. Did you have to gate check a bag you were planning to carry on? ☐ Yes ☑ No
36. Where did you store your: Purse: Under seat Overhead bin Closet Other norl Briefcase: Under seat Overhead bin Closet Other norl Computer: Under seat Overhead bin Closet Other norl
Suitcase 1: Under seat Overhead bin Closet Other Suitcase 2: Under seat Overhead bin Closet Other
Suitcase 2: Under seat Overhead bin Closet Other Nove 37/Did you attempt to take any carry-on items with you during the evacuation?
Suitcase 2: Under seat Overhead bin Closet Other how. 37/Did you attempt to take any carry-on items with you during the evacuation? Yes No

39 Where were the items stored? Under seat Overhead bin Other Other
40. What happened to any carry-on bags you took with you during the evacuation? Taken by flight attendant Placed in a seat Returned to overhead bin Dropped to floor Carried down slide/out wing Other
41. Did other passengers attempt to take carry-on items with themselves? Yes No
42. Did passengers retrieving carry-on luggage slow the evacuation? Yes No
43. Did passengers argue with flight attendants over retrieving carry-on luggage during the evacuation? Yes No
Emergency Slides
44/Did you use an evacuation slide? Yes No If No, skip to item 52
45 Was a flight attendant at the doorway giving directions? Yes No
46 Did you hesitate before getting on slide? Yes No If no skip to item 49
47. Why did you hesitate? (Check all that apply) Did not know what to do Concerned about injury Concerned about landing on another person Concerned slide might deflate Concerned about going over side of slide Afraid of heights Slide looked too steep Other not inflated all the way
48. How did you get on the slide? Use Jumped Sat down then slid Was pushed by another person
49. What happened at the bottom of the slide? (Check all that apply) Landed on feet Landed on feet and tumbled over Landed on backside Landed on another passenger Another passenger landed on me Someone caught me Other
50. Did anyone give you instructions at the bottom of the slide? Yes No
51. If yes, who gave you instructions? Crewmember Fire fighter Another passenger Other
Passenger Behavior
52. Did you experience any delay in getting into the aisle? Yes No
If yes, describe
53. Did you bump your head on the overhead bins? Yes No
If yes, how did this affect your ability to evacuate the aircraft?

54. Did you climb over any seats during the evacuation? Yes No		
55/ Did you see anyone climb over the seats?		
Yes No 56 Did you see any passengers pushing other passengers?		
Yes No 57. Did you get pushed?		
Yes No		
58. Did you yush anyone? Yes No		
59 Were there any disputes among passengers during the evacuation? Yes		•
60. Did you have to wait behind slow moving passengers (i.e. was the passen to the exit)?	ger in front of you mo	ving slower than the line
Yes No If yes, explain why they were moving slowly.		
61. Did you consider another exit because of slow moving lines? Yes No		
62. Were you traveling with anyone? Yes No If no skip to item 67		
1		
63. With whom were you traveling? (Check all that apply) Spouse Baby (Under 2 yrs.) Voung child (2-10 yr.) Cowo	rker Friend V	Other mom+
63. With whom were you traveling? (Check all that apply) Spouse Baby (Under 2 yrs.) Young child (2-10 yr.) Cowo 64. If you were traveling with a child, were you using a child safety seat? Yes No	rker Friend 🗹	Other <u>mum+</u> sister
Spouse Baby (Under 2 yrs.) Nyoung child (2-10 yr.) Cowo 64. If you were traveling with a child, were you using a child safety seat?	rker Friend V	
Spouse Baby (Under 2 yrs.) Nyoung child (2-10 yr.) Cowo 64. If you were traveling with a child, were you using a child safety seat? Yes No 65 Were you seated with your companion(s)?	rker Friend	
Spouse Baby (Under 2 yrs.) Nyoung child (2-10 yr.) Cowo 64. If you were traveling with a child, were you using a child safety seat? Yes No 65. Were you seated with your companion(s)? Yes No 66. Did you evacuate with your traveling companion(s)? Yes No 67. What proportion of your evacuation was spent on: (Please indicate what passent on the following activities: The total should add to 100%) Getting out of your seat (including unfastening seat belt)		sister
Spouse Baby (Under 2 yrs.) Nyoung child (2-10 yr.) Cowo 64. If you were traveling with a child, were you using a child safety seat? Yes No 65. Were you seated with your companion(s)? Yes No 66. Did you evacuate with your traveling companion(s)? Yes No 67. What proportion of your evacuation was spent on: (Please indicate what poper on the following activities: The total should add to 100%)		sister
Spouse Baby (Under 2 yrs.) Nyoung child (2-10 yr.) Cowo 64. If you were traveling with a child, were you using a child safety seat? Yes No 65. Were you seated with your companion(s)? Yes No 66. Did you evacuate with your traveling companion(s)? Yes No 67. What proportion of your evacuation was spent on: (Please indicate what papent on the following activities: The total should add to 100%) Getting out of your seat (including unfastening seat belt) Moving from seat row into aisle Coordinating with traveling companions Retrieving carry-on luggage Moving up/down aisle Moving from aisle to exit		sister
Spouse Baby (Under 2 yrs.) Nyoung child (2-10 yr.) Cowo 64. If you were traveling with a child, were you using a child safety seat? Yes No 65. Were you seated with your companion(s)? Yes No 66. Did you evacuate with your traveling companion(s)? Yes No 67. What proportion of your evacuation was spent on: (Please indicate what popen to on the following activities: The total should add to 100%) Getting out of your seat (including unfastening seat belt) + 10 Moving from seat row into aisle + 10 Coordinating with traveling companions + 10 Retrieving carry-on luggage + Moving up/down aisle		sister
Spouse Baby (Under 2 yrs.) Noung child (2-10 yr.) Cowo 64. If you were traveling with a child, were you using a child safety seat? Yes No 65. Were you seated with your companion(s)? Yes No 66. Did you evacuate with your traveling companion(s)? Yes No 67. What proportion of your evacuation was spent on: (Please indicate what properties on the following activities: The total should add to 100%) Getting out of your seat (including unfastening seat belt) Moving from seat row into aisle Moving from seat row into aisle Coordinating with traveling companions Retrieving carry-on luggage Moving up/down aisle Moving from aisle to exit Opening exit (Zero if exit already open) Moving through exit		sister

68. Did any of the following slow your movement during the evacuation? (Check all that apply) Seat tray Seatback in front of you Galley Bulkhead (Walls dividing cabin into sections) Flight attendant seats Galley items (Soda cans, carts) Luggage fallen from overhead bins Luggage passengers tried to take off plane Footrest Child Safety Seat Shoes Blankets Headsets Broken cabin interior Overhead bins Curtains
69. Other passengers in general were cooperative during the evacuation. ☐ Strongly Disagree ☐ Disagree ☐ Neutral ☐ Agree ☐ Strongly Agree
70. My physical size assisted me in the evacuation. Strongly Disagree Disagree Neutral Agree Strongly Agree
71. My physical condition assisted me in the evacuation. Strongly Disagree Disagree Neutral Agree Strongly Agree
72. My age assisted me in the evacuation. Strongly Disagree Disagree Neutral Agree Strongly Agree
Seat Belt Usage
73/ Was your seat belt fastened prior to the evacuation? W Yes, Very Tight
74 Did you have any difficulties unfastening your seat belt? Yes No
75. Did unfastening your seat belt slow down your evacuation of the aircraft? Yes No Seatbelt was not buckled
Environment
Environment 76 Was there smoke in the cabin? Ves No If no skip to question 79
76 Was there smoke in the cabin?
76 Was there smoke in the cabin? [V Yes No If no skip to question 79 77 What was the intensity of the smoke?
76 Was there smoke in the cabin? Yes No If no skip to question 79 77 What was the intensity of the smoke? Light Medium Heavy 78. Were persons crawling or bent over to get below the smoke layer?
76 Was there smoke in the cabin? Yes No If no skip to question 79 77 What was the intensity of the smoke? Light Medium Heavy 78. Were persons crawling or bent over to get below the smoke layer? Yes No 79. Did you notice the lights marking the exits?
76 Was there smoke in the cabin? Yes
76 Was there smoke in the cabin? Yes
76 Was there smoke in the cabin? Yes

85. Did you hear the flight attendants giving evacuation instructions during the evacuation? Heard every word Some words difficult to hear Most words difficult to hear Heard nothing
86. Did you understand the flight attendants' instructions? Yes No
87. Did you remove your shoes during the evacuation? Yes No If no skip to item 89
88. Why did you remove your shoes? Flight attendant instructions I thought I had to Saw others removing shoes Other
89. How did the crew aid in your evacuation? (Check all that apply) No aid Indicated the exits in use Shouted instructions Assisted passengers from seat to aircraft exits Opening exits Other
90. Did the crew assign you any duties (e.g., assist at the bottom of the slide)? Yes No If yes, what were you asked to do and did you do the task.
Injury
91. Did you sustain any injuries prior to the evacuation? Yes No
If yes, describe the injuries, how they occurred and the effect they had on your evacuation
92. Did you sustain any injuries during the evacuation? Yes No
If yes, describe the injuries, how they occurred and the effect they had on your evacuation Sprained ankle coming down the slide
93. Did you sustain any injuries after the evacuation? Yes No
If yes, describe the injuries, how they occurred and the effect they had on your evacuation
94. Describe the location of injuries suffered?
Wrist Ankle Leg Arm Back Face Head Other
95. Description of injuries suffered? (Check all that apply) Sprain Fracture Concussion Broken Back Dislocation Strain Burn Abrasions (Lacerations & Bruises) Smoke inhalation Other
Post Evacuation Events
96 What did you do once you exited the plane? I ran away from the airplane I waited for friends/family to exit I was assisted away from the plane I assisted other passengers in their evacuation I waited near plane for help to arrive
Other

97. Did you notice any exterior aircraft lights illuminated? Yes No
98. Were crewmembers or rescue personnel directing passengers on where to gather? Yes \sum No
99. Did all passengers meet at an area away from the airplane? No, passengers were scattered No, the passengers gathered at airplane No, only a few passengers were grouped away from aircraft Yes, passengers met away from the aircraft
100. How did you leave the site of the evacuation? Walked to terminal Bussed to terminal Ambulance to hospital Other Went to Five house
Your Location
The attached diagram on the last page shows the floor plan of the aircraft. The doors and exits are indicated by large arrows.
101. Your Seat Number Sa
Please indicate the following locations on the diagram.
If you know your exact seat position, place an "X" on that seat. If you are NOT SURE of your seat, place a question mark on that seat.
Position of other known passengers (by name or description).
Show your route of escape (draw line from your seat to exit used). Indicate the empty seats in your vicinity by placing "E" on that seat.
Use this floor diagram for any other information you consider important such as location of fire in the cabin, breaks or holes in the fuselage or cabin wall, etc.
/ Personal Information
102. Have you ever had to evacuate an aircraft before?
Yes No
103.Age 12
104.Height <u>"5.1</u>
105.Weight
106,Gender
Male MFemale
107. Do you wear corrective lenses? Yes No
108. Were you wearing your corrective lenses during this flight? Yes No
109/Did you lose your corrective lenses during the event that caused the evacuation? Yes No T was wearing contracts but T bad destruction.
109 Did you lose your corrective lenses during the event that caused the evacuation? Yes No I was wearing contacts, but I had gastes in my 110. Had you consumed any alcohol in the 8 hours prior the evacuation? Yes No
111.Prior to departure, was your ability to evacuate affected by any of the following: Vision Hearing Age Injury Recent surgery Cane Other YIVO
·

112.How often do you travel by air? First flight Less than 1 flight per year 1 to 2 flights per year 3 to 6 flights per year More than 6 flights per year
113. Aviation Experience Commercial Pilot Private Pilot Flight Attendant Aviation Mechanic Other None
Final Thoughts
Thank you for completing the above items. The Safety Board welcomes any comments on what was helpful during the evacuation and what improvements or changes to the design and operation of safety equipment you might suggest. Feel free to discuss items such as the equipment used, instructions given, crew, passengers or any other area you think is important. Use
I've slide I went down was NOT
inflated all of the way.
·,

Continental Airlines
Flight 1404
Denver International Airport,
Denver, CO
December 20, 2008
Boeing 737-500

Directions:

The diagram to the right shows all the passenger seats on the airplane. The top of the diagram is the front of the airplane. The arrows represent emergency exits. Please complete items 1. and 2. below:

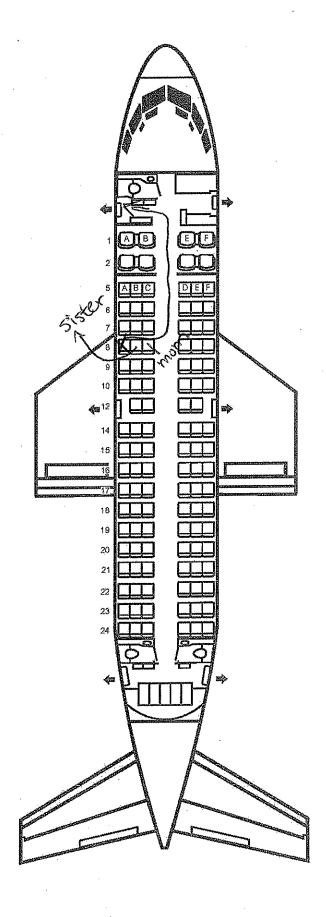
1. On the diagram to the right, please draw an "X" on your seat, and then draw a line from the "X" that shows the path and exit you used to evacuate the airplane.

Example: X —

2. I was seated in seat _____

Example: 14D

Thank you for taking the time to complete the questionnaire. If you have any questions or comments, please call 202-314-6363.



NATIONAL TRANSPORTATION SAFETY BOARD Washington D.C. 20594

PASSENGER QUESTIONNAIRE

The mission of the National Transportation Safety Board is to prevent accidents and save lives in transportation. We are tasked with investigating transportation accidents and incidents, determining the probable cause, and making recommendations to prevent them from happening again. Passengers provide valuable information to our investigations; however, it is often impossible to individually interview each passenger from a particular flight. Therefore, this form has been developed to obtain important safety information from passengers in all types of incidents and accidents. You may discover that some of the questions are not applicable to the event you experienced. The form should require approximately 20 minutes of your time to complete. If you should have any questions about any aspects of this questionnaire or its use please feel free to contact Mark George at 202-314-6363. Thank you for your assistance in this investigation.

George at 202-314-6363. Thank you for your assistance in this investigation.
Safety Briefing
1. How were the preflight safety instructions presented? (Check all that apply) Flight Attendant Video Audio
2. How much of the preflight Safety Presentation did you watch? All 75% 50% 25% None (If All go to question 4)
3. Indicate why you did not watch the whole presentation (check all that apply). Seen it before Obstructed view Distracted by child Distracted by other person It's basic knowledge Listening to music/audio tapes Reading Sleeping Too long Other
4. How well could you hear the presentation? Heard every word Some words difficult to hear Most words difficult to hear
5. Is English your primary language? Yes No
6. Did the pre-flight safety presentation help during the evacuation? Yes No Explain:
7. Was the pre-flight briefing presented in a manner that indicated the importance of listening to the briefing? Yes No Explain:
8. When did you read the safety instruction card in the seatback in front of you? Prior to flight During pre-flight briefing In-flight Did not read If you read the safety card skip to item 10

9. Why did you not read the safety card? Read it before Could not find Was not there Could not understand Not important Other
10. Did the safety card information help you in the evacuation? Yes No Explain:
11. What changes would you recommend to improve the safety instructions? (Either the presentation or safety card) Would not make any, be ause its perfect
Emergency Exits 12. When did you look for the emergency exit(s) closest to your seat? During boarding During the pre-flight briefing After the preflight briefing but before the evacuation During the evacuation
13. Where did you look for an exit? (Check all that apply) In front of me Behind me Left of me Right of me
14. Prior to the evacuation did you count the number of rows from your seat to an emergency exit? Yes No
15. Were you seated in an emergency exit row? ☐ Yes ☑ No If no skip to item 19
16. Did you receive any pre-flight instructions on your responsibilities in case of an evacuation? Yes No
17. Did you receive a personal briefing by a flight attendant on your emergency exit responsibilities? Yes No
18. Did you read the instructions on operating the exit? Yes No
19. Did you/open an exit yourself? Yes No If no, skip to item 24
20. What caused you to open the exit? Flight attendant P.A. announcement Personal assessment Other
21. Did you have any difficulties opening the exit? Yes No Explain:
22. Did you use this exit? Yes No
23. Did you open the exit while the aircraft was moving? Yes No
24. When did you decide which exit to use? Before the evacuation order was given As I left my seat As I traveled down the aisle Other

25. For what reasons did you choose this exit? (Check all that apply) I was called to the exit I was directed by cabin staff I that was the only available exit The other exit was blocked I followed other passengers I that the closest exit Other I was Picked UP.
26. Were you directed away from a specific exit? Yes V No
27./ Were you directed toward a specific exit? Yes No
28 Did you follow these directions? Yes No
29. Did you pass a usable exit at the direction of a flight attendant? Yes V No
30. Did you select an exit and then change your mind? Yes No If yes, explain
31/ If you used an over-wing exit, how did you get off the wing? Inflatable slide Slid down back of wing Jumped off front of wing Not Applicable Other
32. If you used an over-wing exit, did you place the exit door inside the aircraft? Yes No Not Applicable
33. If you used an over-wing exit, did you see any arrows indicating direction to get off the wing? Yes No Not Applicable
Carry-on Baggage
34. Did you have carry-on baggage (count purse, computers, backpack etc. each as one item)? No one bag 2 bags 3 bags more than 3 bags
35. Did you have to gate check a bag you were planning to carry on? Yes No
36. Where did you store your: Purse:
37. Did you attempt to take any carry-on items with you during the evacuation? Yes No
If no skip to item 42
38. What items did you need to take? Medicines Money/wallet/credit cards Car/House key Clothes Camera Computer Job related items Sentimental items Other

39/ Where were the items stored? Under seat Overhead bin Ocloset Other
40. What happened to any carry-on bags you took with you during the evacuation? Taken by flight attendant Placed in a seat Returned to overhead bin Dropped to floor Carried down slide out wing Other
41./Did other passengers attempt to take carry-on items with themselves? Yes No
42. Did passengers retrieving carry-on luggage slow the evacuation? Yes No
43. Did passengers argue with flight attendants over retrieving carry-on luggage during the evacuation? Yes No
Emergency Slides 44/ Did you use an evacuation slide? Yes \[\sum \text{No} \] No If No, skip to item 52
45/ Was a flight attendant at the doorway giving directions? Yes \(\sum \) No
46 Did you hesitate before getting on slide? ▼ Yes No If no skip to item 49
47. Why did you hesitate? (Check all that apply) Did not know what to do Concerned about injury Concerned about landing on another person Concerned slide might deflate Concerned about going over side of slide Afraid of heights Slide looked too steep Other Last glasses and looked for the
48. How did you get on the slide? Jumped Sat down then slid Was pushed by another person
49 What happened at the bottom of the slide? (Check all that apply) Landed on feet Landed on feet and tumbled over Landed on backside Landed on another passenger Another passenger landed on me Someone caught me Other
50. Did anyone give you instructions at the bottom of the slide? Yes \[\sum \] No
51. If yes, who gave you instructions? Crewmember Fire fighter Another passenger Other
Passenger Behavior 52. Did you experience any delay in getting into the aisle? Yes No If yes, describe
53. Did you bump your head on the overhead bins? Yes No If yes, how did this affect your ability to evacuate the aircraft?

54. Did you ofimb over any seats during the evacuation? Yes No
55. Did you see anyone climb over the seats? Yes No (1057 91255 e5) Could nif See)
56. Did you see any passengers pushing other passengers? Yes No
57. Did you get pushed? Yes No
58. Did you push anyone? Yes No
59. Were there any disputes among passengers during the evacuation? Yes No Don't know (40n't know what dispute means)
60. Did you have to wait behind slow moving passengers (i.e. was the passenger in front of you moving slower than the line to the exit)? Yes No Contt know didn't have classes If yes, explain why they were moving slowly.
61. Did you consider another exit because of slow moving lines? ☐ Yes ☑ No
62. Were you traveling with anyone? Yes No If no skip to item 67
63. With whom were you traveling? (Check all that apply) Spouse Baby (Under 2 yrs.) Young child (2-10 yr.) Coworker Friend Other
64. If you were traveling with a child, were you using a child safety seat?
64. If you were traveling with a child, were you using a child safety seat? Yes No () A S N + traveling with the child safety seat? 65. Were you seated with your companion(s)?
65. Were you seated with your companion(s)? Yes \[\sum No \]
66. Did you evacuate with your traveling companion(s)? Yes No
67. What proportion of your evacuation was spent on: (Please indicate what percent of your time during the evacuation was spent on the following activities: The total should add to 100%)
Getting out of your seat (including unfastening seat belt) + 200 Moving from seat row into aisle + 0 % Coordinating with traveling companions + 500 Retrieving carry-on luggage
+ 2.70 Moving up/down aisle
+ 4 0 0 Moving from aisle to exit + 0 Copening exit (Zero if exit already open)
+ Z Moving through exit + O C Getting off wing (Zero if you did not use a wing exit)
= 100% Total evacuation time

50 TH 100 CH 1 1 1 1 1 1 1 1 1 1 1 1 1 1 1 1 1 1
68. Did any of the following slow your movement during the evacuation? (Check all that apply) Seat tray Seatback in front of you Galley Bulkhead (Walls dividing cabin into sections) Flight attendant seats Galley items (Soda cans, carts) Luggage fallen from overhead bins Luggage passengers tried to take off plane Footrest Child Safety Seat Shoes Blankets Headsets Broken cabin interior Overhead bins Curtains
69. Other passengers in general were cooperative during the evacuation. Strongly Disagree Disagree Neutral Agree Strongly Agree
70. My physical size assisted me in the evacuation. ☐ Strongly Disagree ☐ Disagree ☐ Neutral ☐ Agree ☐ Strongly Agree
71. My physical condition assisted me in the evacuation. Strongly Disagree Neutral Strongly Agree Strongly Agree
72. My age assisted me in the evacuation. Strongly Disagree Disagree Neutral Agree Strongly Agree
Seat Belt Usage
73. Was your seat belt fastened prior to the evacuation? Yes, Very Tight Yes, Moderately Tight Yes, Loose No Can't recall
74. Did you have any difficulties unfastening your seat belt? Yes \sum No
75. Did unfastening your seat belt slow down your evacuation of the aircraft? Yes No Seatbelt was not buckled
Environment
76. Was there smoke in the cabin? Yes \[\sum \text{No If no skip to question 79} \]
77. What was the intensity of the smoke? Light Medium Heavy
78. Were persons crawling or bent over to get below the smoke layer? Yes No
Yes No 79. Did you potice the lights marking the exits?
Yes No 79. Did you notice the lights marking the exits? Yes No 80. What was the position of the aircraft? Upright ☐ Inverted ☐ On its side ☐ Steep incline/decline Communication 81. Who first informed you an evacyation was necessary?
 Yes No 79. Did you notice the lights marking the exits? Yes No 80. What was the position of the aircraft? Upright ☐ Inverted ☐ On its side ☐ Steep incline/decline Communication
Yes No 79. Did you notice the lights marking the exits? Yes No 80. What was the position of the aircraft? Upright ☐ Inverted ☐ On its side ☐ Steep incline/decline Communication 81. Who first informed you an evacyation was necessary?
Yes

85. Did you hear the flight attendants giving evacuation instructions during the evacuation? Heard every word Some words difficult to hear Most words difficult to hear Heard nothing
86. Did you understand the flight attendants' instructions? Yes No (She was in Fair)
87. Did you remove your shoes during the evacuation? Yes No If no skip to item 89
88. Why did you remove your shoes? Flight attendant instructions
89. How did the crew aid in your evacuation? (Check all that apply) No aid Indicated the exits in use Shouted instructions Directed passengers out exits Assisted passengers from seat to aircraft exits Opening exits Other
90/ Did the crew assign you any duties (e.g., assist at the bottom of the slide)? Yes No
If yes, what were you asked to do and did you do the task. We had to go too the first Sharton because they go do to the first sharton because
91. Did you sustain any injuries prior to the evacuation?
Yes No If yes, describe the injuries, how they occurred and the effect they had on your evacuation
92. Did you sustain any injuries during the evacuation?
Yes No Kind of If yes, describe the injuries, how they occurred and the effect they had on your evacuation
to sorta had a neck problem because to
93. Did you sustain any injuries after the evacuation?
Yes No
If yes, describe the injuries, how they occurred and the effect they had on your evacuation
94. Describe the location of injuries suffered? Wrist Ankle Leg Arm Back Face Head Other
95. Description of injuries suffered? (Check all that apply) Sprain Fracture Concussion Broken Back Dislocation Strain Burn Abrasions (Lacerations & Bruises) Smoke inhalation Other A lot of nerves Place
Post Evacuation Events
96. What did you do once you exited the plane? I ran away from the airplane I waited for friends/family to exit I was assisted away from the plane
I assisted other passengers in their evacuation I waited near plane for help to arrive
Other

97. Did you notice any exterior aircraft lights illuminated? Yes V No
98 Were crewmembers or rescue personnel directing passengers on where to gather? Yes No
99. Did all passengers meet at an area away from the airplane? No, passengers were scattered No, the passengers gathered at airplane No, only a few passengers were grouped away from aircraft Yes, passengers met away from the aircraft
100.How did you leave the site of the evacuation? Walked to terminal Bussed to terminal Ambulance to hospital Other
Your Location
The attached diagram on the last page shows the floor plan of the aircraft. The doors and exits are indicated by large arrows.
101. Your Seat Number 88
Please indicate the following locations on the diagram. If you know your exact seat position, place an "X" on that seat. If you are NOT SURE of your seat, place a question mark on that seat. Position of other known passengers (by name or description). Show your route of escape (draw line from your seat to exit used). Indicate the empty seats in your vicinity by placing "E" on that seat. Use this floor diagram for any other information you consider important such as location of fire in the cabin, breaks or holes in the fuselage or cabin wall, etc.
Personal Information 102. Have you ever had to evacuate an aircraft before?
Yes No
103.Age <u>\$</u>
104.Height 4.8
105.Weight
106.Gender ☐ Male
107.Do you wear corrective lenses? Yes No
108. Were you wearing your corrective lenses during this flight? Yes No
109 Did you lose your corrective lenses during the event that caused the evacuation? Yes No
110.Had you consumed any alcohol in the 8 hours prior the evacuation? Yes No
111/Prior to departure, was your ability to evacuate affected by any of the following: Vision Hearing Age Injury Recent surgery Cane Other

112. How often do you travel by air? First flight Less than 1 flight per year 1 to 2 flights per year 3 to 6 flights per year More than 6 flights per year
113. Aviation Experience Commercial Pilot Private Pilot Flight Attendant Aviation Mechanic Other None
Final Thoughts
Thank you for completing the above items. The Safety Board welcomes any comments on what was helpful during the evacuation and what improvements or changes to the design and operation of safety equipment you might suggest. Feel free to discuss items such as the equipment used, instructions given, crew, passengers or any other area you think is important. Use additional paper if needed.
·
·
I and the state of

Continental Airlines
Flight 1404
Denver International Airport,
Denver, CO
December 20, 2008
Boeing 737-500

Directions:

The diagram to the right shows all the passenger seats on the airplane. The top of the diagram is the front of the airplane. The arrows represent emergency exits. Please complete items 1, and 2, below:

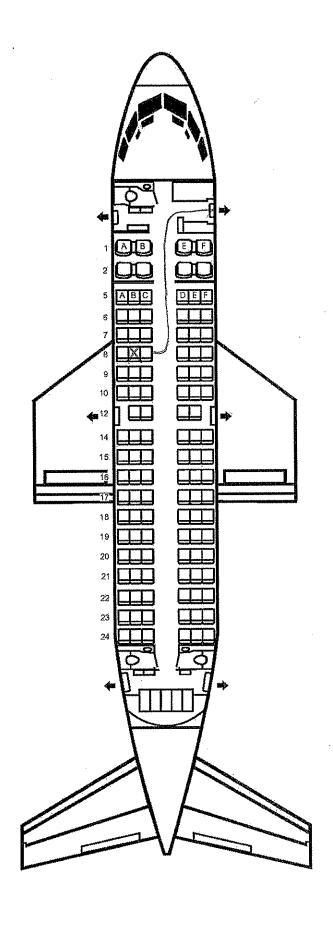
1. On the diagram to the right, please draw an "X" on your seat, and then draw a line from the "X" that shows the path and exit you used to evacuate the airplane.

Example: X —

2. I was seated in seat _______

Example: 14D

Thank you for taking the time to complete the questionnaire. If you have any questions or comments, please call 202-314-6363.



NATIONAL TRANSPORTATION SAFETY BOARD Washington D.C. 20594

PASSENGER QUESTIONNAIRE

The mission of the National Transportation Safety Board is to prevent accidents and save lives in transportation. We are tasked with investigating transportation accidents and incidents, determining the probable cause, and making recommendations to prevent them from happening again. Passengers provide valuable information to our investigations; however, it is often impossible to individually interview each passenger from a particular flight. Therefore, this form has been developed to obtain important safety information from passengers in all types of incidents and accidents. You may discover that some of the questions are not applicable to the event you experienced. The form should require approximately 20 minutes of your time to complete. If you should have any questions about any aspects of this questionnaire or its use please feel free to contact Mark George at 202-314-6363. Thank you for your assistance in this investigation.

complete. If you should have any questions about any aspects of this questionnaire or its use please feel free to contact wark George at 202-314-6363. Thank you for your assistance in this investigation.
Safety Briefing
1. How were the preflight safety instructions presented? (Check all that apply) Flight Attendant Video Audio
2. How much of the preflight Safety Presentation did you watch? ☐ All ☐ 75% ☐ 50% ☐ None (If All go to question 4)
3. Indicate why you did not watch the whole presentation (check all that apply). Seen it before Obstructed view Distracted by child Distracted by other person It's basic knowledge Listening to music/audio tapes Reading Sleeping Too long Other
4. How well could you hear the presentation? Heard every word Some words difficult to hear Most words difficult to hear
5. Is English your primary language? Yes No
6. Did the pre-flight safety presentation help during the evacuation? Yes No Explain: Not for 5pecific Ohe but a cumulative knowledge of
7. Was the pre-flight briefing presented in a manner that indicated the importance of listening to the briefing? Yes No Explain:
8. When did you read the safety instruction card in the seatback in front of you? Prior to flight During pre-flight briefing In-flight Did not read If you read the safety card skip to item 10

9. Why did you not read the safety card? Read it before Could not find Was not there Could not understand Not important Other
10. Did the safety card information help you in the evacuation? Yes No Explain:
11. What changes would you recommend to improve the safety instructions? (Either the presentation or safety card)
Emergency Exits 12. When did you look for the emergency exit(s) closest to your seat? During boarding
13. Where did you look for an exit? (Check all that apply) In front of me Behind me Left of me Right of me
14. Prior to the evacuation did you count the number of rows from your seat to an emergency exit? Yes No Not this flight, but I always have in the past.
15. Were you seated in an emergency exit row? Yes No If no skip to item 19
16. Did you receive any pre-flight instructions on your responsibilities in case of an evacuation? Yes No
17. Did you receive a personal briefing by a flight attendant on your emergency exit responsibilities? Yes No
18. Did you read the instructions on operating the exit? Yes No
19. Did you open an exit yourself? Yes No If no, skip to item 24
20. What caused you to open the exit? ☐ Flight attendant ☐ P.A. announcement ☐ Personal assessment ☐ Other
21. Did you have any difficulties opening the exit? Yes No Explain:
22. Did you use this exit? Yes No
23. Did you open the exit while the aircraft was moving? Yes No
24. When did you decide which exit to use? Before the evacuation order was given As I left my seat As I traveled down the aisle Other Before left my seat - looked to see while was least or owder.

25. For what reasons did you choose this exit? (Check all that apply) Lwas called to the exit I was directed by cabin staff I that apply The other exit was blocked I followed other passengers I was the closest exit (Not jammed Apople) Other Other
26. Were you directed away from a specific exit? Yes No
27. Were you directed toward a specific exit? Yes No
28. Did you follow these directions? W Yes \(\sum \) No
29. Did you pass a usable exit at the direction of a flight attendant? Yes No
30. Did you select an exit and then change your mind? Yes No If yes, explain
31. If you used an over-wing exit, how did you get off the wing? Inflatable slide Slid down back of wing Jumped off front of wing Not Applicable Other
32. If you used an over wing exit, did you place the exit door inside the aircraft? Yes No Not Applicable
33. If you used an over-wing exit, did you see any arrows indicating direction to get off the wing? Yes No Not Applicable
Carry-on Baggage
34. Did you have carry-on baggage (count purse, computers, backpack etc. each as one item)? No one bag 2 bags 3 bags more than 3 bags
35. Did you have to gate check a bag you were planning to carry on? Yes No
36. Where did you store your: Purse: Under seat Overhead bin Closet Other Briefcase: Under seat Overhead bin Closet Other Computer: Under seat Overhead bin Closet Other Suitcase 1: Under seat Overhead bin Closet Other Suitcase 2: Under seat Overhead bin Closet Other
37. Did you attempt to take any carry-on items with you during the evacuation? Yes No
If no skip to item 42
38. What items did you need to take? Medicines Money/wallet/credit cards Car/House key Clothes Camera Computer Job related items Sentimental items Other

39. Where were the items stored? Under seat Overhead bin Closet Other
40. What happened to any carry-on bags you took with you during the evacuation? Taken by flight attendant Placed in a seat Returned to overhead bin Dropped to floor Carried down slide/out wing Other
41. Did other passengers attempt to take carry-on items with themselves? Yes No
42. Did passengers retrieving carry-on luggage slow the evacuation? Yes No
43. Did passengers argue with flight attendants over retrieving carry-on luggage during the evacuation? Yes No
Emergency Slides 44. Did you use an evacuation slide? Yes \[\sum \text{No} \] If \text{No}, skip to item 52
45. Was a flight attendant at the doorway giving directions? Wes \(\sigma \text{No She US45 AMA3ING} - \) renember her short, specific direction.
46. Did you hesitate before getting on slide? Yes No If no skip to item 49
47. Why did you hesitate? (Check all that apply) Did not know what to do Concerned about injury Concerned about landing on another person Concerned slide might deflate Concerned about going over side of slide Afraid of heights Slide looked too steep Other
48. How did you get on the slide? ☐ Jumped ☐ Sat down then slid ☐ Was pushed by another person
49. What happened at the bottom of the slide? (Check all that apply) Landed on feet Landed on feet and tumbled over Landed on backside Landed on another passenger Another passenger landed on me Someone caught me Other Ho Moments of the slide.
50. Did anyone give you instructions at the bottom of the slide? looking for my kids.
51. If yes, who gave you instructions? Crewmember Fire fighter Another passenger Other
Passenger Behavior 52. Did you experience any delay in getting into the aisle? Yes Vo If yes, describe
53. Did you bump your head on the overhead bins? Yes No If yes, how did this affect your ability to evacuate the aircraft?

54. Did you climb over any seats during the evacuation? Yes No
55. Did you see anyone climb over the seats? Yes No
56. Did you see any passengers pushing other passengers? Yes No the people trying to get out over the wing (behind he)
57. Did you get pushed? Yes No
58. Did you push anyone? Yes No
59. Were there any disputes among passengers during the evacuation? Yes No Don't know
60. Did you have to wait behind slow moving passengers (i.e. was the passenger in front of you moving slower than the line to the exit)?
Yes Yoo If yes, explain why they were moving slowly.
61. Did you consider another exit because of slow moving lines? Yes No
62. Were you traveling with anyone? Yes No If no skip to item 67
63. With whom were you traveling? (Check all that apply) Spouse Baby (Under 2 yrs.) Young child (2-10 yr.) Coworker Friend Other 2-40 Miles
64. If you were traveling with a child, were you using a child safety seat? Yes No
65. Were you seated with your companion(s)? Yes \sum No
66. Did you evacuate with your traveling companion(s)? Yes No
67. What proportion of your evacuation was spent on: (Please indicate what percent of your time during the evacuation was spent on the following activities: The total should add to 100%) 2 Getting out of your seat (including unfastening seat belt) + O Moving from seat row into aisle
+ D Moving from seat row into aisle + SD Coordinating with traveling companions—8 yr old paniched w seat belt—two light she + 3 Retrieving carry-on luggage + 10 Moving up/down aisle COULD Set 1 of Se
+ 5 Moving from aisle to exit + 0 Opening exit (Zero if exit already open) + 0 Moving through exit
+ D Moving through exit + D Getting off wing (Zero if you did not use a wing exit) = 100 % Total evacuation time

68. Did any of the following slow your movement during the evacuation? (Check all that apply) Seat tray Seatback in front of you Galley Bulkhead (Walls dividing cabin into sections) Flight attendant seats Galley items (Soda cans, carts) Luggage fallen from overhead bins Luggage passengers tried to take off plane Footrest Child Safety Seat Shoes Blankets Headsets Broken cabin interior Overhead bins Curtains Other
69. Other passengers in general were cooperative during the evacuation. Strongly Disagree Disagree Neutral Agree Strongly Agree
70. My physical size assisted me in the evacuation. Strongly Disagree Disagree Neutral Agree Strongly Agree
71. My physical condition assisted me in the evacuation. Strongly Disagree Disagree Neutral Agree V Strongly Agree
72. My age assisted me in the evacuation. Strongly Disagree Disagree Neutral Agree Strongly Agree
. Seat Belt Usage
73. Was your seat belt fastened prior to the evacuation? Yes, Very Tight Yes, Moderately Tight Yes, Loose No Can't recall
74. Did you have any difficulties unfastening your seat belt? Yes No
75. Did unfastening your seat belt slow down your evacuation of the aircraft? Yes No Seatbelt was not buckled
Environment
76. Was there smoke in the cabin? Yes No If no skip to question 79
77. What was the intensity of the smoke? Light Medium Heavy
78. Were persons crawling or bent over to get below the smoke layer? Yes No
79. Did you notice the lights marking the exits? Yes No
80. What was the position of the aircraft? Upright Inverted On its side Steep incline/decline
Communication 81. Who first informed you an evacuation was necessary? □ Pilot □ Flight Attendant □ Other Passenger □ Personal Decision
82. At the time, did you know why an evacuation was necessary? Yes \(\subseteq \text{No} \) Fire to Mynght
83. Did the flight attendants give you any instructions just prior to the evacuation? Yes No Not enough time

85 Did you hear the flight attendants giving evacuation instructions during the evacuation? Heard every word Some words difficult to hear Most words difficult to hear Heard nothing
86. Did you understand the flight attendants' instructions? Yes No
87. Did you remove your shoes during the evacuation? Yes No If no skip to item 89
88. Why did you remove your shoes? Flight attendant instructions I thought I had to Saw others removing shoes Other
89. How did the crew aid in your evacuation? (Check all that apply) No aid Indicated the exits in use Shouted instructions Directed passengers out exits Assisted passengers from seat to aircraft exits Opening exits Other
90. Did the crew assign you any duties (e.g., assist at the bottom of the slide)? Yes No If yes, what were you asked to do and did you do the task.
91. Did you sastain any injuries prior to the evacuation? Yes No If yes, describe the injuries, how they occurred and the effect they had on your evacuation
92. Did you sustain any injuries during the evacuation? Yes No If yes, describe the injuries, how they occurred and the effect they had on your evacuation Skin according to the line with the line of the line
93. Did you sustain any injuries after the evacuation? VYes No
If yes, describe the injuries, how they occurred and the effect they had on your evacuation Difficulty breathing congriss - smake inhalation; no effect bunds later
94. Describe the location of injuries suffered? Wrist Ankle Leg Arm Back Face Head Other
95. Description of injuries suffered? (Check all that apply) Sprain Fracture Concussion Broken Pack Dislocation Burn Abrasions (Lacerations & Bruises) Smoke inhalation Other
Post Evacuation Events
96. What did you do once you exited the plane? Tran away from the airplane I waited for friends/family to exit I was assisted away from the plane I assisted other passengers in their evacuation I waited near plane for help to arrive
Other

97. Did you notice any exterior aircraft lights illuminated? Yes No
98. Were crewmembers or rescue personnel directing passengers on where to gather? Yes No Passengers willing to get way from plane.
99. Did all passengers meet at an area away from the airplane? No, passengers were scattered No, the passengers gathered at airplane No, only a few passengers were grouped away from aircraft Yes, passengers met away from the aircraft
100. How did you leave the site of the evacuation? Walked to terminal Bussed to terminal Ambulance to hospital Other
Your Location
The attached diagram on the last page shows the floor plan of the aircraft. The doors and exits are indicated by large arrows.
101. Your Seat Number 8C
Please indicate the following locations on the diagram. If you know your exact seat position, place an "X" on that seat. If you are NOT SURE of your seat, place a question mark on that seat. Position of other known passengers (by name or description). Show your route of escape (draw line from your seat to exit used). Indicate the empty seats in your vicinity by placing "E" on that seat. Use this floor diagram for any other information you consider important such as location of fire in the cabin, breaks or holes in the fuselage or cabin wall, etc.
Personal Information
102. Have you ever had to evacuate an aircraft before? ☐ Yes ☑ No
103.Age 38
104.Height 5) 11'1
105. Weight 200 6 .
106.Gender Male Female
107.Do you wear corrective lenses? ☐ Yes ☑ No
108. Were you wearing your corrective lenses during this flight? ☐ Yes ☐ No N №
109.Did you lose your corrective lenses during the event that caused the evacuation? Yes No No
110.Had you consumed any alcohol in the 8 hours prior the evacuation? Yes Who
111. Prior to departure, was your ability to evacuate affected by any of the following: Vision Hearing Age Injury Recent surgery Cane Other

112. How often do you travel by air? Less than 1 flight per year 1 to 2 flights per year 3 to 6 flights per year More than 6 flights per year
113. Aviation Experience Commercial Pilot Private Pilot Flight Attendant Aviation Mechanic Other Follow Gradfor Follow None Unde-gried pilots 15ts of Small plane experience Final Thoughts
Thank you for completing the above items. The Safety Board welcomes any comments on what was helpful during the evacuation and what improvements or changes to the design and operation of safety equipment you might suggest. Feel free to discuss items such as the equipment used, instructions given, crew, passengers or any other area you think is important. Use additional paper if needed. Whom the lower dead to be a lower dead to
dass and anchor across the aisle from me, I think may
were beneficial to the evacuation process (speed, early, order).
·
·

Continental Airlines
Flight 1404
Denver International Airport,
Denver, CO
December 20, 2008
Boeing 737-500

Directions:

The diagram to the right shows all the passenger seats on the airplane. The top of the diagram is the front of the airplane. The arrows represent emergency exits. Please complete items 1, and 2, below:

1. On the diagram to the right, please draw an "X" on your seat, and then draw a line from the "X" that shows the path and exit you used to evacuate the airplane.

Example: X —

2. I was seated in seat 80

Example: 14D

Thank you for taking the time to complete the questionnaire. If you have any questions or comments, please call 202-314-6363.

