

Photo 1 – Runway 18 Landing Gear Wheel Ground Scars



Photo 2 – Runway 18 Departure End Fence and Ground Scar



Photo 3 –Aircraft During Recovery



Photo 4 – Runway 18 Grass Length



Photo 5– Tailcone



Photo 6 – Tailcone Flight System Components



Photo 7 – Tailcone Flight System Components



Photo 8 – Scat Host Used for Air Intake Hose to Carburetor



Photo 9 - Scat Host Used for Air Intake Hose to Carburetor



Photo 10 – Fuel Hose Leading to Carburetor



Photo 11 – Heat Exchanger Housing/Muffler




Photo 12 – Heat Exchanger/Muffler Interior Showing Broken Part




Photo 13 – Heat Exchanger with Obstructed Exhaust from Broken Parts



Photo 14 – Heat Exchanger Broken Parts




Photo 15 – Carburetor Exterior




Photo 16 – Carburetor Brass Float and Displacement



Photo 17 – Carburetor Throttle Valve to Body Gap



Photo 18 – One of Two Propeller Blades



Photo 19 – Two of Two Propeller Blades



Photo 20 – Fuel Selector



Photo 21 – ELT Mounting Tray