

Photo $1-Main\ wreckage\ path\ and\ main\ wreckage\ at\ accident\ site$



Photo 2 – Main wreckage at accident site



Photo 3 – Airplane fuselage during examination




Photo 4 – Left engine nacelle during airframe examination



 $Photo \ 5-Right\ engine\ nacelle\ during\ airframe\ examination$



 $Photo\ 6-Left\ engine\ during\ airframe\ examination$



Photo 7 – Right engine during airframe examination




Photo 8 – Left engine during engine examination




Photo 9 – Left engine crankshaft after removal from engine



Photo 10 – Left engine number 2 connecting rod cap



Photo 11 – Left engine number 2 piston, cylinder and connecting rod