

Photo 1 –View of main wreckage



Photo 2 – View of engine assembly



Photo 3 – View of tail boom in tree at wreckage site



Photo 4 - View of tail boom vertical fins and rotor blades in tree



Photo 5 – View of engine fan



Photo 6 –View of main rotor mast




Photo 7 –View of tail rotor gear box



Photo 8 - View of main rotor swash plate and main rotor head



Photo 9 – View of fragments of recovered cockpit



Photo 10 – View of recovered tail boom



Photo 11 – View of main rotor head and blades




Photo 12 – View of main rotor head and swash plate



Photo 13 –View of belt drive



Photo 14 –View of right side of engine



Photo 15 –View of front of engine with drive assembly



Photo 16 –View of left side of engine



Photo 17 – View of accessory section of engine



Photo 18 –View of bottom of engine showing engine sump



Photo 19 - View of main rotor head/swash plate with missing pitch control linkage




Photo 20 –View of accident site